BOROUGH OF WALDWICK BERGEN COUNTY, NEW JERSEY REPORT OF AUDIT FOR THE YEAR ENDED DECEMBER 31, 2020

BOROUGH OF WALDWICK TABLE OF CONTENTS

| Exhibit | <u>ts</u> | <u>Page</u> |
|--------------|--|-------------|
| | PART I – Report on Audit of Financial Statements and Supplementary Schedules | |
| | Independent Auditor's Report | 1-3 |
| | Financial Statements | |
| A | Comparative Balance Sheets – Regulatory Basis - Current Fund | 4 |
| A- 1 | Comparative Statements of Operations and Changes in Fund Balance - | _ |
| 4 0 | Regulatory Basis - Current Fund | 5 |
| A-2 | Statement of Revenues – Regulatory Basis – Current Fund | 6-7 |
| A-3 | Statement of Expenditures – Regulatory Basis – Current Fund | 8-12 |
| В | Comparative Balance Sheets – Regulatory Basis - Trust Funds | 13-14 |
| B-1 | Statement of Revenues - Regulatory Basis - Municipal Open Space Trust Fund | 15 |
| B-2 | Statement of Appropriations - Regulatory Basis - Municipal Open Space Trust Fund | 15 |
| C | Comparative Balance Sheets – Regulatory Basis - General Capital Fund | 16 |
| C-1 | Comparative Statements of Changes in Fund Balances – Regulatory Basis - | |
| | General Capital Fund | 17 |
| D | Comparative Balance Sheets – Regulatory Basis - Water Utility Operating Fund and | |
| | Water Utility Capital Fund | 18-19 |
| D-1 | Comparative Statements of Operations and Changes in Fund Balance - | |
| | Regulatory Basis - Water Utility Operating Fund | 20 |
| D-2 | Comparative Statements of Changes in Fund Balances – Regulatory Basis - | |
| | Water Utility Capital Fund | 21 |
| D-3 | Statement of Revenues – Regulatory Basis - Water Utility Operating Fund | 21 |
| D-4 | Statement of Expenditures – Regulatory Basis - Water Utility Operating Fund | 22 |
| E | Comparative Balance Sheets – Regulatory Basis - General Fixed Assets Account Group | |
| | Notes to Financial Statements | 24-64 |
| | Supplementary Schedules | |
| | Current Fund | |
| A-4 | Statement of Current Cash - Collector-Treasurer | 65 |
| A-5 | Statement of Change Funds | 66 |
| A-6 | Statement of Due from State of New Jersey Senior Citizens' and | |
| | Veterans' Deductions | 66 |
| A- 7 | Statement of Taxes Receivable | 67 |
| A-8 | Statement of Grants Receivable | 68 |
| A-9 | Statement of Revenue Accounts Receivable | 69 |
| A-10 | Statement of 2019 Appropriation Reserves | 70-71 |
| A-11 | Statement of Accounts Payable | 72 |
| A-12 | Statement of Prepaid Taxes | 72 |
| A-12 | Statement of Tax Overpayments | 73 |
| A-13 | Statement of Tax Overpayments Statement of County Taxes Payable | 73 |
| A-14 A-15 | Statement of Local District School Taxes Payable | 73 |
| A-15 | Statement of Miscellaneous Reserves | 74 |
| W-10 | Statement of interchancous nescives | /4 |

BOROUGH OF WALDWICK TABLE OF CONTENTS

| Exhibits | | Page |
|--|---|--|
| i | Supplementary Schedules (Continued) | |
| | Current Fund (Continued) | |
| A-17 A-18 A-19 | Statement of Appropriated Reserves – Public and Private Programs Statement of Unappropriated Reserves – Public and Private Programs Statement of Due to State of New Jersey – Construction Code Fees Payable | 74 75 75 |
| | Trust Funds | |
| B-3 B-4 B-5 B-6 B-7 B-8 | Statement of Trust Cash - Collector-Treasurer Statement of Due from State of New Jersey – Animal Control Fund Statement of Due from/to Current Fund – Animal Control Fund Statement of Reserve for Animal Control Expenditures – Animal Control Fund Statement of Due to Other Trust Fund – Park and Ride Contingency Fund Statement of Reserve for Park and Ride Expenditures – | 76 77 77 77 78 |
| B-9 B-10 B-11 B-12 | Park and Ride Contingency Fund Statement of Due to/from Current Fund – Unemployment Insurance Trust Fund Statement of Due from Other Trust Fund – Unemployment Insurance Trust Fund Statement of Due to State of New Jersey – Unemployment Insurance Trust Fund Statement of Reserve for Unemployment Insurance Claims - | 78 79 79 79 |
| B-13 B-14 | Unemployment Insurance Trust Fund Statement of Due to Current Fund — Self Insurance Trust Fund Statement of Reserve for Property Insurance Expenditures — | 80 80 |
| B-15 B-16 B-17 B-18 B-19 B-20 B-21 | Self Insurance Trust Fund Statement of Due to Current Fund – Other Trust Fund Statement of Developer's Escrow and Other Reserves – Other Trust Fund Statement of Reserve for Payroll Deductions – Other Trust Fund Statement of Reserve for Coah Expenditures – Other Trust Fund Statement of Due from Current Fund – Municipal Open Space Trust Fund Statement of Due to General Capital Fund – Municipal Open Space Trust Fund Statement of Reserve for Municipal Open Space Expenditures – Municipal Open Space Trust Fund | 80 81 81 82 82 82 83 |
| | General Capital Fund | |
| C-2 C-3 C-4 C-5 C-6 C-7 C-8 C-9 C-10 C-11 C-12 C-13 C-14 C-15 C-16 C-17 C-18 | Statement of General Capital Cash - Collector-Treasurer Analysis of General Capital Cash Statement of Due To Current Fund Statement of Due from Municipal Open Space Trust Statement of Due From Other Trust Fund Statement of Deferred Charges to Future Taxation — Funded Statement of Deferred Charges to Future Taxation — Unfunded Statement of Grant and Other Receivables Statement of General Serial Bonds Statement of New Jersey Environmental Infrastructure (NJEIT) Loan Payable Statement of Bond Anticipation Notes Statement of Improvement Authorizations Statement of Accounts Payable Statement of Reserve for Payment of Debt Service Statement of Reserve for Pistol Range Statement of Capital Improvement Fund Statement of Bonds and Notes Authorized But Not Issued | 84 85 86 86 87 88 89 90 91 92 93 94 94 94 |

BOROUGH OF WALDWICK TABLE OF CONTENTS (Continued)

| <u>Exhibit</u> | <u>s</u> | Page |
|----------------|---|-------------|
| | Supplementary Schedules (Continued) | |
| | Water Utility Fund | |
| D-5 | Statement of Water Utility Cash - Water Collector-Treasurer | 96 |
| D-6 | Analysis of Water Utility Capital Cash | 97 |
| D-7 | Statement of Consumer Accounts Receivable – Water Utility Operating Fund | 97 |
| D-8 | Statement of Fixed Capital – Water Utility Capital Fund | 98 |
| D-9 D-10 | Statement of Fixed Capital Authorized and Uncompleted – Water Utility Capital Fund | 99 100 |
| D-10 D-11 | Statement of 2019 Appropriation Reserves – Water Utility Operating Fund Statement of Accounts Payable – Water Utility Operating and Capital Funds | 100 100 |
| D-11 D-12 | Statement of Prepaid Water Rents – Water Utility Operating Fund | 100 |
| D-12 D-13 | Statement of Water Rent Overpayments – Water Utility Operating Fund | 101 |
| D-14 | Statement of State Water Loan Payable - Water Utility Capital Fund | 101 |
| D-15 | Statement of Improvement Authorizations – Water Utility Capital Fund | 102 |
| D-16 | Statement of Capital Improvement Fund – Water Utility Capital Fund | 103 |
| D-17 | Statement of Due to/from Water Utility Operating Fund – Water Utility Capital Fund | 103 |
| D-18 | Statement of Due to Current Fund – Water Utility Operating Fund | 104 |
| D-19 | Statement of Accrued Interest Payable on Bonds and Notes – | |
| ~ ~ ~ | Water Utility Operating Fund | 104 |
| D-20 | Statement of Bond Anticipation Notes – Water Utility Capital Fund | 105 |
| D-21 D-22 | Statement of Water Serial Bonds – Water Utility Capital Fund | 106 |
| D-22 D-23 | Statement of Accrued Interest Payable on Loans - Water Utility Operating Fund Statement of Reserve for Tax Map – Water Utility Operating Fund | 107 107 |
| D-23 D-24 | Statement of Reserve for Tax Map – water Office Pund Statement of Reserve for Redemption of Tax Title Lien – Water Utility Operating Fund | 107 |
| D-25 | Statement of Reserve for Amortization – Water Utility Capital Fund | 107 |
| D-26 | Statement of Deferred Reserve for Amortization – Water Utility Capital Fund | 108 |
| D-27 | Statement of Reserve for Payment of Debt – Water Utility Capital Fund | 108 |
| D-28 | Statement of Bonds and Notes Authorized But Not Issued | 108 |
| | Part II – Government Auditing Standards | |
| | | |
| | Report on Internal Control over Financial Reporting and on Compliance and Other Matters Based on an Audit of Financial Statements Performed In Accordance with Government Auditing Standards – Independent Auditor's Report | 109-110 |
| | Schedule of Expenditures of Federal Awards, Schedule A | 111 |
| | Schedule of Expenditures of State Financial Assistance, Schedule B | 112 |
| | Notes to the Schedules of Expenditures of Federal Awards and State | 110 114 |
| | Financial Assistance | 113-114 |
| | | 115-116 |
| | Schedule of Prior Year Audit Findings | 117 |

BOROUGH OF WALDWICK TABLE OF CONTENTS (Continued)

| | <u>Page</u> |
|--|-------------|
| Part III - Supplementary Data and Letter of Comments and Recommendations | |
| Comparative Schedule of Tax Rate Information | 118 |
| Comparison of Tax Levies and Collection Currently | 118 |
| Delinquent Taxes and Tax Title Liens | 119 |
| Property Acquired by Tax Title Lien Liquidation | 119 |
| Comparison of Water Utility Levies | 119 |
| Officials in Office | 120 |
| Schedule of Findings of Noncompliance | 121-122 |
| Recommendations | 123 |

BOROUGH OF WALDWICK BERGEN COUNTY

NEW JERSEY

PART I

REPORT ON AUDIT OF FINANCIAL STATEMENTS

AND SUPPLEMENTARY SCHEDULES

FOR THE YEAR ENDED DECEMBER 31, 2020

DIETER P. LERCH, CPA, RMA, PSA
GARY J. VINCI, CPA, RMA, PSA
GARY W. HIGGINS, CPA, RMA, PSA
JEFFREY C. BLISS, CPA, RMA, PSA
PAUL J. LERCH, CPA, RMA, PSA
JULIUS B. CONSONI, CPA, PSA
ANDREW D. PARENTE, CPA, RMA, PSA

INDEPENDENT AUDITOR'S REPORT

ELIZABETH A. SHICK, CPA, RMA, PSA
ROBERT W. HAAG, CPA, PSA
RALPH M. PICONE, III, CPA, RMA, PSA
DEBRA GOLLE, CPA
MARK SACO, CPA
ROBERT LERCH, CPA
CHRIS SOHN, CPA
CHRISTOPHER M. VINCI, CPA
CHRISTINA CUIFFO, CPA

Honorable Mayor and Members of the Borough Council Borough of Waldwick Waldwick, New Jersey

Report on the Financial Statements

We have audited the accompanying balance sheets - regulatory basis of the various funds and account group of the Borough of Waldwick, as of December 31, 2020 and 2019, and the related statements of operations and changes in fund balance - regulatory basis for the years then ended, and the related statement of revenues - regulatory basis and statement of expenditures - regulatory basis of the various funds for the year ended December 31, 2020, and the related notes to the financial statements.

Management's Responsibility for the Financial Statements

Management is responsible for the preparation and fair presentation of these financial statements in accordance with the financial accounting and reporting provisions and practices that demonstrate compliance with the regulatory basis of accounting and budget laws prescribed by the Division of Local Government Services, Department of Community Affairs, State of New Jersey as described in Note 1. Management is also responsible for the design, implementation, and maintenance of internal control relevant to the preparation and fair presentation of financial statements that are free from material misstatements, whether due to fraud or error.

Auditor's Responsibility

Our responsibility is to express an opinion on these financial statements based on our audits. We conducted our audits in accordance with auditing standards generally accepted in the United States of America, the standards applicable to financial audits contained in <u>Government Auditing Standards</u>, issued by the Comptroller General of the United States and the audit requirements prescribed by the Division of Local Government Services, Department of Community Affairs, State of New Jersey. Those standards require that we plan and perform the audit to obtain reasonable assurance about whether the financial statements are free from material misstatement.

An audit involves performing procedures to obtain audit evidence about the amounts and disclosures in the financial statements. The procedures selected depend on the auditor's judgment, including the assessment of the risks of material misstatement of the financial statements, whether due to fraud or error. In making those risk assessments, the auditor considers internal control relevant to the entity's preparation and fair presentation of the financial statements in order to design audit procedures that are appropriate in the circumstances, but not for the purpose of expressing an opinion on the effectiveness of the entity's internal control. Accordingly, we express no such opinion. An audit also includes evaluating the appropriateness of accounting policies used and the reasonableness of significant accounting estimates made by management, as well as evaluating the overall presentation of the financial statements.

We believe that the audit evidence we have obtained is sufficient and appropriate to provide a basis for our audit opinions.

Basis for Adverse Opinion on U.S. Generally Accepted Accounting Principles

As described in Note 1 of the financial statements, the financial statements are prepared by the Borough of Waldwick on the basis of the financial accounting and reporting provisions and practices that demonstrate compliance with the regulatory basis of accounting and budget laws prescribed by the Division of Local Government Services, Department of Community Affairs, State of New Jersey, which is a basis of accounting other than accounting principles generally accepted in the United States of America, to meet the financial reporting requirements of the State of New Jersey for municipal government entities.

The effects on the financial statements of the variances between the regulatory basis of accounting described in Note 1 and accounting principles generally accepted in the United States of America, although not reasonably determinable, are presumed to be material.

Adverse Opinion on U.S. Generally Accepted Accounting Principles

In our opinion, because of the significance of the matter discussed in the "Basis for Adverse Opinion on U.S. Generally Accepted Accounting Principles" paragraph, the financial statements referred to above do not present fairly, in accordance with accounting principles generally accepted in the United States of America, the financial position of each fund of the Borough of Waldwick as of December 31, 2020 and 2019, or changes in financial position, or, where applicable, cash flows for the years then ended.

Unmodified Opinion on Regulatory Basis of Accounting

In our opinion, the financial statements – regulatory basis referred to above present fairly, in all material respects, the financial position – regulatory basis of the various funds and account group of the Borough of Waldwick as of December 31, 2020 and 2019, and the results of operations and changes in fund balance – regulatory basis of such funds for the years then ended and the respective revenues – regulatory basis and expenditures – regulatory basis of the various funds for the year ended December 31, 2020 in accordance with the financial accounting and reporting provisions and practices prescribed by the Division of Local Government Services, Department of Community Affairs, State of New Jersey as described in Note 1.

Other Matters

Other Information

Our audit was conducted for the purpose of forming an opinion on the financial statements of the Borough of Waldwick as a whole. The supplementary schedules listed in the table of contents, schedule of expenditures of federal awards, schedule of expenditures of state financial assistance and the supplementary data and letter of comments and recommendations section are presented for purposes of additional analysis and are not a required part of the financial statements of the Borough of Waldwick.

The supplementary schedules listed in the table of contents, schedule of expenditures of federal awards and schedule of expenditures of state financial assistance are the responsibility of management and were derived from and relate directly to the underlying accounting and other records used to prepare the financial statements. Such information has been subjected to the auditing procedures applied in the audit of the financial statements and certain additional procedures, including comparing and reconciling such information directly to the underlying accounting and other records used to prepare the financial statements or to the financial statements themselves, and other additional procedures in accordance with auditing standards generally accepted in the United States of America. In our opinion, the supplementary schedules listed in the table of contents, schedule of expenditures of federal awards and schedule of expenditures of state financial assistance are fairly stated, in all material respects, in relation to the financial statements as a whole on the basis of accounting described in Note 1.

The supplementary data and letter of comments and recommendations section has not been subject to the auditing procedures applied in the audit of the financial statements, and accordingly, we do not express an opinion or provide any assurance on it.

Other Reporting Required by Government Auditing Standards

In accordance with <u>Government Auditing Standards</u>, we have also issued our report dated August 23, 2021 on our consideration of the Borough of Waldwick's internal control over financial reporting and on our tests of its compliance with certain provisions of laws, regulations, contracts, and grant agreements and other matters. The purpose of that report is to describe the scope of our testing of internal control over financial reporting and compliance and the results of that testing, and not to provide an opinion on the effectiveness of the Borough of Waldwick's internal control over financial reporting or on compliance. That report is an integral part of an audit performed in accordance with <u>Government Auditing Standards</u> in considering the Borough of Waldwick's internal control over financial reporting and compliance.

LERCH, VINCI & HIGGINS, LLP Certified Public Accountants

Registered Municipal Accountants

Gary J. Vinci

Registered Municipal Accountant

RMA Number CR00411

Fair Lawn, New Jersey August 23, 2021

BOROUGH OF WALDWICK COMPARATIVE BALANCE SHEETS - REGULATORY BASIS CURRENT FUND AS OF DECEMBER 31, 2020 AND 2019

| ASSETS | Reference | | <u>2020</u> | | 2019 |
|---|-----------|-------------|---|----|-----------|
| Cash | A-4 | \$ | 10,091,659 | \$ | 9,027,351 |
| Cash - Change Funds | A-5 | | 1,200 | • | 1,200 |
| Grants Receivable | A-8 | | 9,970 | | 18,188 |
| Due from State of NJ Senior Citizens' & Veterans' | | | ,,,,,,,,,,,,,,,,,,,,,,,,,,,,,,,,,,,,,,, | | , |
| Deductions | A-6 | | 50,396 | | 51,973 |
| | | | 10,153,225 | | 9,098,712 |
| Receivables and Other Assets With Full Reserves | | | | | |
| Delinquent Property Taxes Receivable | A-7 | | 195,518 | | 361,179 |
| Property Acquired for Taxes - Assessed Valuation | A | | 35,510 | | 35,510 |
| Revenue Accounts Receivable | A-9 | | 2,206 | | 3,299 |
| Due from Animal Control Fund | B-5 | | 29 | | 3,277 |
| Due from Other Trust Fund | B-15 | | 133,361 | | 126,513 |
| Due from Unemployment Insurance Trust Fund | B-9 | | 155,501 | | 43 |
| Due from Self Insurance Trust Fund | B-13 | | 101 | | 147 |
| Due from General Capital Fund | C-4 | | 101 | | 15,357 |
| Due from Water Operating Fund | D-18 | | 544 | | 13,337 |
| | | | 367,269 | | 542,048 |
| Total Assets | | \$ | 10,520,494 | \$ | 9,640,760 |
| LIABILITIES, RESERVES AND FUND BALANCE | | | | | |
| Liabilities | | | | | |
| Appropriation Reserves | A-3,A-10 | \$ | 1,073,660 | \$ | 655,199 |
| Accounts Payable | A-11 | • | 436,294 | • | 506,987 |
| Prepaid Taxes | A-12 | | 279,859 | | 196,428 |
| Tax Overpayments | A-13 | | , | | 47,757 |
| County Taxes Payable | A-14 | | 38,627 | | 11,875 |
| Due to Animal Control Fund | B-5 | | , | | 15 |
| Due to Unemployment Insurance Trust Fund | B-9 | | 119 | | |
| Due to Municipal Open Space Trust Fund | B-19 | | 14,735 | | 328 |
| Due to General Capital Fund | C-4 | | 404,063 | | 020 |
| Miscellaneous Reserves | A-16 | | 313,587 | | 613,587 |
| Appropriated Reserves - Public and Private Programs | A-17 | | 74,135 | | 63,494 |
| Unappropriated Reserves - Public and Private Programs | A-18 | | 71,155 | | 14,491 |
| Construction Code Fees Payable | A-19 | | 3,970 | | 5,887 |
| | | | 2,639,049 | | 2,116,048 |
| Reserve for Receivables and Other Assets | A | | 367,269 | | 542,048 |
| Fund Balance | A-1 | | 7,514,176 | | 6,982,664 |
| Total Liabilities, Reserves and Fund Balance | | \$ | 10,520,494 | \$ | 9,640,760 |

BOROUGH OF WALDWICK COMPARATIVE STATEMENTS OF OPERATIONS AND CHANGES IN FUND BALANCE REGULATORY BASIS - CURRENT FUND FOR THE YEARS ENDED DECEMBER 31, 2020 AND 2019

| | 2020 | 2019 |
|--|--------------|--------------|
| REVENUES AND OTHER INCOME REALIZED | | and a second |
| Fund Balance Utilized | \$ 1,261,311 | \$ 1,082,000 |
| Miscellaneous Revenues Anticipated | 3,950,999 | 3,916,967 |
| Receipts from Delinquent Taxes | 360,959 | 286,320 |
| Receipts from Current Taxes | 44,675,195 | 44,031,259 |
| Non-Budget Revenue | 214,468 | 195,718 |
| Other Credits to Income | , | , |
| Unexpended Balance of Appropriation Reserves | 512,012 | 467,917 |
| Cancelled Accounts Payable | 1,370 | 12,080 |
| Cancelled Payable | · • | 11,525 |
| Cancelled Appropriated Grant Reserve | 2 | |
| Cancelled Tax Overpayments | 16,317 | |
| Interfunds Liquidated | 8,025 | 126,024 |
| | 51,000,658 | 50,129,810 |
| EXPENDITURES | | |
| Budget Appropriations | | |
| Operations | | |
| Salaries and Wages | 4,230,918 | 3,991,662 |
| Other Expenses | 6,123,353 | 6,139,165 |
| Capital Improvements | 583,808 | 286,700 |
| Municipal Debt Service | 1,534,274 | 1,504,695 |
| Deferred Charges and Statutory Expenditures | 1,059,657 | 1,147,473 |
| County Taxes | 4,061,214 | 3,895,815 |
| County Open Space Preservation | 170,393 | 166,883 |
| County Share of Added and Omitted Taxes | 38,627 | 11,875 |
| Local District School Taxes | 31,313,952 | 31,299,953 |
| Municipal Open Space Taxes | 81,124 | 80,282 |
| Other Debits | | |
| Senior Citizens Deductions Disallowed for Prior Year Taxes | 3,250 | 2,964 |
| Refund of Prior Year Revenue | 7,265 | 744 |
| Total Expenditures | 49,207,835 | 48,528,211 |
| Excess in Revenue | 1,792,823 | 1,601,599 |
| Fund Balance, January 1 | 6,982,664 | 6,463,065 |
| • | | |
| Decreased by: | 8,775,487 | 8,064,664 |
| Utilization as Anticipated Revenue | 1,261,311 | 1,082,000 |
| Fund Balance, December 31 | \$ 7,514,176 | \$ 6,982,664 |

| | - | | Special NJS 40A:4-87 | | Realized | | Excess or (Deficit) |
|--|----|------------|----------------------|-----------|------------|----|---------------------|
| FUND BALANCE ANTICIPATED | \$ | 1,261,311 | M. | \$ | 1,261,311 | | |
| MISCELLANEOUS REVENUES | | | | | | | |
| Licenses | | | | | | | |
| Alcoholic Beverages | | 18,720 | | | 18,720 | | |
| Other | | 18,900 | | | 21,554 | \$ | 2,654 |
| Fees and Permits | | | | | | | |
| Construction Code Official | | 206,000 | | | 210,079 | | 4,079 |
| Other | | 215,000 | | | 148,528 | | (66,472) |
| Fines and Costs | | | | | | | |
| Municipal Court | | 79,100 | | | 29,058 | | (50,042) |
| Interest and Costs on Taxes | | 75,000 | | | 94,625 | | 19,625 |
| Sewer Privileges | | 102,534 | | | 59,859 | | (42,675) |
| Energy Receipts Tax | | 2,327,293 | | | 2,327,293 | | - |
| Supplemental Energy Receipts Tax | | 141,307 | | | 141,307 | | - |
| Police Training - Various Municipal Agreements | | 46,000 | | | 45,998 | | (2) |
| Police Vest Fund | | 2,263 | | | 2,263 | | - |
| Police Vest Fund - Reserve | | 2,320 | | | 2,321 | | 1 |
| Motor Vehicle Inspection - Reserve | | 400 | | | 400 | | |
| Recycling Tonnage Grant - Reserve | | 11,770 | | | 11,770 | | |
| Clean Communities | | 19,868 | | | 19,868 | | |
| Police Donations | | 4,256 | | | 4,256 | | |
| Cable Television Franchise Fees | | 149,406 | | | 149,406 | | |
| Sale of Assets | | 200,000 | | | 200,000 | | |
| Uniform Fire Safety Act - Other Fees & Permits | | 17,404 | | | 14,244 | | (3,160) |
| Cell Site Rental | | 328,000 | | | 344,275 | | 16,275 |
| Reserve for Tax Appeals | | 100,000 | | | 100,000 | | ĺ |
| Solar Energy Credit | | 3,500 | | | 5,175 | | 1,675 |
| Total Miscellaneous Revenues | | 4,069,041 | | | 3,950,999 | | (118,042) |
| RECEIPTS FROM DELINQUENT TAXES | | 300,000 | | | 360,959 | | 60,959 |
| AMOUNT TO BE RAISED BY TAXES FOR SUPPORT OF MUNICIPAL BUDGET | | | | | | | |
| Municipal Operations | | 8,296,094 | | | 9,403,769 | | 1,107,675 |
| Free Public Library | | 564,496 | - | | 564,496 | | - |
| • | | | | _ | | | |
| | | 8,860,590 | | _ | 9,968,265 | | 1,107,675 |
| Total General Revenues | \$ | 14,490,942 | \$ - | \$ | 15,541,534 | \$ | 1,050,592 |
| Non-Budget Revenue | | | | | 214,468 | | |
| | | | | <u>\$</u> | 15,756,002 | | |

14,527

1,607

23,966 214,468

BOROUGH OF WALDWICK STATEMENT OF REVENUES - REGULATORY BASIS CURRENT FUND FOR THE VEAR ENDED DECEMBER 21, 2020

FOR THE YEAR ENDED DECEMBER 31, 2020 (Continued)

| ANALYSIS OF REALIZED REVENUES | |
|---|---------------|
| Allocation of Current Tax Collection | |
| Revenue from Collections | \$ 44,675,195 |
| Less: Allocation to School, County and Municipal Open Space Taxes | 35,665,310 |
| | 9,009,885 |
| Add: Appropriation "Reserve for Uncollected Taxes" | 958,380 |
| Balance for Support of Municipal Budget Appropriations | \$ 9,968,265 |
| Fees and Permits - Other | |
| Borough Clerk | \$ 13,340 |
| Tax Collector | 620 |
| Fire Prevention Bureau | 19,040 |
| Police | 955 |
| Swimming Pool | 56,510 |
| Park and Ride | 56,881 |
| Parking Meter | 94 |
| Sewer Connection | 1,088 |
| | \$ 148,528 |
| Licenses - Other | |
| Borough Clerk | \$ 955 |
| Board of Health | 20,599 |
| | \$ 21,554 |
| Non-Budget | |
| Cash Received | \$ 174,082 |
| Due From Animal Control Fund | 286 |

Due From Other Trust Fund

Due From Self Insurance Trust Fund

Due From General Capital Fund

| | Appropriated Budget After | | | | Expe Paid or | nde | <u>d</u> _ | Unexpended Balance |
|--|------------------------------|----|--------------|----|-----------------|-----|------------|-----------------------|
| OPERATIONS - WITHIN "CAPS" | Budget | | lodification | | Charged | | Reserved | Cancelled |
| GENERAL GOVERNMENT | | | | | | | | |
| General Administration | | | | | | | | |
| Salaries and Wages | \$ 199,061 | \$ | 199,061 | \$ | 199,061 | | | |
| Other Expenses | 25,780 | | 25,780 | | | \$ | 13,617 | |
| Mayor and Council | | | - | | • | | • | |
| Salaries and Wages | 11,600 | | 11,600 | | 11,600 | | - | |
| Other Expenses | 4,000 | | 4,000 | | 3,265 | | 735 | |
| Municipal Clerk | • | | , | | • | | | |
| Salaries and Wages | 139,070 | | 139,070 | | 137,070 | | 2,000 | |
| Other Expenses | 49,420 | | 49,420 | | 46,245 | | 3,175 | |
| Financial Administration | • | | , | | • | | ., | |
| Salaries and Wages | 152,791 | | 152,791 | | 152,791 | | _ | |
| Other Expenses | 12,200 | | 12,200 | | 823 | | 11,377 | |
| Audit Services | • | | , | | | | ŕ | |
| Other Expenses | 36,000 | | 36,000 | | 36,000 | | - | |
| Revenue Administration | • | | , | | • | | | |
| Salaries and Wages | 50,495 | | 49,475 | | 49,462 | | 13 | |
| Other Expenses | 95,250 | | 95,250 | | 83,638 | | 11,612 | |
| Other Expenses - Liquid of TTLs/Foreclosed | • | | , | | , | | - | |
| Property | 100 | | 100 | | | | 100 | |
| Tax Assessment Administration | | | | | | | | |
| Salaries and Wages | 37,497 | | 37,672 | | 37,492 | | 180 | |
| Other Expenses | 5,265 | | 5,265 | | 2,505 | | 2,760 | |
| Legal Services and Costs | | | | | | | , | |
| Other Expenses | 116,000 | | 116,000 | | 79,808 | | 36,192 | |
| Engineering Services & Costs | • | | , | | • | | , | |
| Other Expenses | 10,600 | | 10,600 | | 10,000 | | 600 | |
| • | • | | , | | | | | |
| Planning Board | | | | | | | | |
| Salaries and Wages | 9,464 | | 9,464 | | 9,464 | | - | |
| Other Expenses | 6,300 | | 6,300 | | 4,628 | | 1,672 | |
| Board of Adjustment | • | | • | | • | | , | |
| Salaries and Wages | 9,464 | | 9,464 | | 9,464 | | - | |
| Other Expenses | 6,500 | | 6,500 | | 4,402 | | 2,098 | |
| Ç | • | | . , . | | , | | , | |
| Insurance | | | | | | | | |
| Self Insurance & Surety Bonds | 12,500 | | 12,500 | | 12,500 | | _ | |
| General Liability | 320,448 | | 320,448 | - | | | 11,401 | |
| Employee Group Health | 574,980 | | 549,980 | | 521,075 | | 28,905 | |
| Health Benefit Waiver | 45,000 | | 45,000 | | 20,206 | | 24,794 | |
| | · | | • | | - | | ŕ | |
| PUBLIC SAFETY FUNCTIONS | | | | | | | | |
| Police | | | | | | | | |
| Salaries and Wages | 2,400,475 | | 2,400,475 | | 2,283,736 | | 116,739 | |
| Other Expenses | 117,043 | | 117,043 | | 113,155 | | 3,888 | |
| Other Expenses-Acquisition of Police | | | | | | | | |
| Vehicles | 95,700 | | 95,700 | | 95,700 | | - | |
| Office of Emergency Management | | | | | | | | |
| Other Expenses | 500 | | 500 | | - | | 500 | |
| | | | | | | | | |

| | Appropriated | | Expe | Unexpended | | | |
|---|--------------|-----------|--------------|------------|---------|-------------|-----------|
| | | | Budget After | | Paid or | | Balance |
| OPERATIONS - WITHIN "CAPS" (Cont'd) | Budget | \bar{V} | Modification | | Charged | Reserved | Cancelled |
| PUBLIC SAFETY FUNCTIONS (Cont'd) | | | | | | | |
| Aid to Volunteer Ambulance Companies | | | | | | | |
| (First Aid Contribution) | \$ 21,000 | \$ | 21,000 | \$ | 19,280 | \$ 1,720 | |
| Fire | | | | | | | |
| Salaries and Wages | 8,550 | | 8,550 | | 6,725 | 1,825 | |
| Other Expenses | 67,800 | | 67,800 | | 56,862 | 10,938 | |
| Other Expenses-Fire Hydrant Service | 25,000 | | 25,000 | | 25,000 | - | |
| Fire Prevention Bureau | | | | | | | |
| Salaries and Wages | 21,377 | | 21,377 | | 21,334 | 43 | |
| Other Expenses | 19,615 | | 19,615 | | 9,059 | 10,556 | |
| PUBLIC WORKS FUNCTION | | | | | | • | |
| Streets and Road Maintenance | | | | | | | |
| Salaries and Wages | 712,428 | | 712,273 | | 655,594 | 56,679 | |
| Other Expenses | 31,200 | | 31,200 | | 25,183 | 6,017 | |
| Other Expenses - Snow Removal | 111,400 | | 111,400 | | 26,252 | 85,148 | |
| Other Public Works Function | , | | , | | , | , | |
| Other Expenses - Municipal Park and Ride | 2,700 | | 2,700 | | 1,193 | 1,507 | |
| Other Expenses - Traffic Control Devices | 5,800 | | 5,800 | | 3,920 | 1,880 | |
| Solid Waste Collection (Sanitation) | | | | | | - | |
| Garbage Collection | 338,796 | | 338,796 | | 336,796 | 2,000 | |
| Recycling | | | | | | | |
| Salaries and Wages | 49,863 | | 50,863 | | 50,456 | 407 | |
| Other Expenses | 217,898 | | 217,898 | | 181,552 | 36,346 | |
| Public Buildings and Grounds | | | | | | | |
| Other Expenses | 212,500 | | 232,500 | | 230,150 | 2,350 | |
| Vehicle Maintenance (Municipal Garage) | | | | | | | |
| Other Expenses | 205,000 | | 205,000 | | 188,952 | 16,048 | |
| HEALTH & HUMAN SERVICES | | | | | | | |
| Public Health Services | | | | | | | |
| Other Expenses - Northwest Bergen | | | | | | | |
| Comm. Contractual | 106,224 | | 106,224 | | 100,745 | 5,479 | |
| Animal Control | | | | | | | |
| Other Expenses | 2,500 | | 2,500 | | 2,500 | - | |
| Welfare/Administration of Public Assistance | | | | | | | |
| Other Expenses | 100 | | 100 | | | 100 | |
| PARKS AND RECREATION FUNCTIONS | | | | | | | |
| Recreation Services and Programs | | | | | | | |
| (Parks and Playgrounds) | | | | | | | |
| Salaries and Wages | 84,522 | | 84,522 | | 68,384 | 16,138 | |
| Other Expenses | 55,750 | | 55,750 | | 47,307 | 8,443 | |
| Other Expenses-Community Television | 1,000 | | 1,000 | | 1,000 | - | |
| MUNICIPAL COURT | | | | | | | |
| Salaries and Wages | 71,819 | | 71,819 | | 62,139 | 9,680 | |
| Other Expenses | 6,600 | | 6,600 | | 4,165 | 2,435 | |
| D. His Defender | | | | | | | |
| Public Defender Other Eveneses | 14 000 | | 16 000 | | 15 272 | 627 | |
| Other Expenses | 16,000 | | 16,000 | | 15,373 | 027 | |

| | Appro | priated Budget After | ended | Unexpended Balance | |
|--|------------------|-------------------------|------------------|-----------------------|-----------|
| OPERATIONS - WITHIN "CAPS" (Cont'd) | <u>Budget</u> | Modification | <u>Charged</u> | Reserved | Cancelled |
| OTHER COMMON OPERATING FUNCTIONS | | | | | |
| Celebration of Public Events, Anniversary | | | | | |
| or Holiday | | | | | |
| Other Expenses | \$ 9,000 | \$ 9,000 | \$ 4,313 | \$ 4,687 | |
| UNIFORM CONSTRUCTION CODE | | | | | |
| APPROPRIATIONS OFFSET BY | | | | | |
| DEDICATED REVENUES (NJAC5:23-4.17) | | | | | |
| Uniform Construction Code Enforcement | | | | | |
| Salaries and Wages | 221,637 | 221,637 | 218,027 | 3,610 | |
| Other Expenses | 4,540 | 4,540 | 3,332 | 1,208 | |
| UTILITY EXPENSES AND BULK PURCHASES | | | | | |
| Fuel Oil | 89,000 | 84,000 | 43,803 | 40,197 | |
| Electricity | 125,000 | 107,150 | 59,170 | 47,980 | |
| Telephone | 47,000 | 57,000 | 55,452 | 1,548 | |
| Natural Gas | 37,000 | 37,000 | 24,260 | | |
| Street Lighting | 98,000 | 114,500 | 114,499 | 1 2 | |
| Water Sewerage Processing and Disposal | 17,000 23,000 | 17,620 23,000 | 17,618 10,730 | 12,270 | |
| Landfill/Solid Waste Disposal Costs | | | | | |
| Sanitary Landfill Dump Fees | 342,300 | 342,300 | 315,275 | 27,025 | _ |
| Saintary Earlain Bump (Cos | 312,300 | 512,500 | | | |
| Total Operations Within "CAPS" | 7,952,422 | 7,951,692 | 7,251,700 | 699,992 | |
| Detail: | | | | | |
| Salaries and Wages | 4,180,113 | 4,180,113 | 3,972,799 | | - |
| Other Expenses (Including Contingent) | 3,772,309 | 3,771,579 | 3,278,901 | 492,678 | |
| STATUTORY EXPENDITURES | | | | | |
| Social Security System | 330,000 | 330,000 | 287,559 | 42,441 | |
| Police & Firemen's Retirement System of NJ | 477,711 | 477,711 | 476,211 | 1,500 | |
| Public Employee Retirement System | 212,446 | 212,446 | 211,196 | - | |
| Defined Contribution Retirement Plan | 15,000 | 15,000 | 11,114 | 3,886 | |
| Total Statutory Expenditures | 1,035,157 | 1,035,157 | 986,080 | 49,077 | |
| Total Statutory Expenditures - | | | | | |
| Municipal Within "CAPS" | 1,035,157 | 1,035,157 | 986,080 | 49,077 | |
| Total General Appropriations for Municipal | 0.005.550 | 0.006.040 | 0.005.500 | 740.060 | |
| Purposes Within "CAPS" | 8,987,579 | 8,986,849 | 8,237,780 | 749,069 | |

| | <u>Appr</u> | | ted Budget After | | Expe Paid or | Unexpended Balance | | |
|--|--------------|--------------|---------------------|----|-----------------|-----------------------|----------|-----------|
| OPERATIONS - EXCLUDED FROM "CAPS" | Budget |] | Modification | | Charged | | Reserved | Cancelled |
| UTILITY EXPENSES AND BULK PURCHASES Northwest Bergen Sewer Authority | | | | | | | | |
| Share of Costs | \$ 1,695,453 | | 1,695,453 | \$ | 1,695,453 | | | |
| Village of Ridgewood - Contractual - Sewer | 5,600 | | 5,600 | | 5,600 | | _ | |
| Boro of Ho-Ho-Kus - Contractual - Sewer | 3,200 | | 3,930 | | 3,929 | \$ | 1 | |
| Recycling Tax Appropriation | 14,000 |) | 14,000 | | 13,239 | | 761 | |
| EDUCATION FUNCTION | | | | | F | | | |
| Maintenance of Free Public Library | 564,496 | 5 | 564,496 | | 546,615 | | 17,881 | |
| PUBLIC SAFETY FUNCTION | | | | | | | | |
| "911" Telecommunications System | 10,623 | 3 | 10,623 | | 10,623 | | - | |
| PUBLIC WORKS FUNCTION | | | | | | | | |
| NJPDES Stormwater Permit | | | | | | | | |
| Streets and Roads | | | | | | | | |
| Salaries and Wages | 19,000 | | 19,000 | | 19,000 | | - | |
| Other Expenses | 2,600 |) | 2,600 | | 2,600 | | - | |
| INTERLOCAL MUNICIPAL SERVICE | | | | | | | | |
| AGREEMENTS | | | | | | | | |
| Public Safety - Police Training | | | | | | | | |
| Salaries and Wages | 11,937 | | 11,937 | | 11,937 | | - | |
| Other Expense | 34,063 | 3 | 34,063 | | 27,176 | | 6,887 | |
| PUBLIC AND PRIVATE PROGRAMS OFFSET BY REVENUES | | | | | | | | |
| Recycling Tonnage Grant | 11,770 |) | 11,770 | | | | 11,770 | |
| Police Vest Fund | 4,583 | 3 | 4,583 | | 4,548 | | 35 | |
| Motor Vehicle Inspection | 400 | | 400 | | | | 400 | |
| Police Donations | 4,256 | | 4,256 | | - | | 4,256 | |
| Clean Communities Grant - Salaries and Wages | 19,868 | <u> </u> | 19,868 | | 19,868 | _ | - | |
| Total Operations Excluded from "CAPS" | 2,401,849 | - | 2,402,579 | | 2,360,588 | _ | 41,991 | |
| Detail: | | | | | | | | |
| Salaries and Wages | 50,805 | | 50,805 | | 50,805 | | - | - |
| Other Expenses | 2,351,044 | 4 _ | 2,351,774 | | 2,309,783 | _ | 41,991 | |
| CAPITAL IMPROVEMENTS | | | | | | | | |
| Capital Improvement Fund | 283,808 | 8 | 283,808 | | 283,808 | | - | |
| Acquisition & Development of Land | 300,000 | 9 _ | 300,000 | _ | 17,400 | _ | 282,600 | |
| Total Capital Improvements-Excluded from "CAPS" | 583,808 | <u>8</u> _ | 583,808 | _ | 301,208 | _ | 282,600 | - |

| | | Appropriated Budget After | | | | Expe Paid or | Expended | | Unexpended Balance | |
|--|----|------------------------------|----|--------------|-----------|---------------------------------------|----------|-----------|-----------------------|----------|
| | | Budget | | 1odification | | Charged | j | Reserved | <u>C</u> | ancelled |
| MUNICIPAL DEBT SERVICE - | | _ | | | | _ | | | | |
| Payment of Bond Principal | \$ | 1,217,000 | \$ | 1,217,000 | \$ | 1,217,000 | | | | |
| Payment of Bond Anticipation Notes and Capital Notes | | 132,800 | | 132,800 | | 132,800 | | | | |
| Interest on Bonds | | 78,985 | | 78,985 | | 78,985 | | | | |
| Interest on Notes | | 94,300 | | 94,300 | | 93,749 | | | \$ | 551 |
| NJ Infrastructure Trust Loan | | | | | | | | | | |
| Loan Repayments for Principal and Interest | | 11,741 | | 11,741 | _ | 11,740 | | - | | 1 |
| Total Municipal Debt Service - Excluded | | | | | | | | | | |
| from "CAPS" | | 1,534,826 | | 1,534,826 | | 1,534,274 | | | | 552 |
| nom CAIS | - | 1,334,620 | | 1,334,620 | | 1,334,274 | | - | | 332 |
| DEFERRED CHARGES MUNICIPAL - | | | | | | | | | | |
| Deferred Charges | | | | | | | | | | |
| General Capital Fund | | | | | | | | | | |
| Unfunded - Ordinance No 06-06/20-06 | | 24,500 | | 24,500 | | 24,500 | | - | | _ |
| | | | | | | | | | | |
| Total Deferred Charges-Municipal Excluded from | | | | | | | | | | |
| "CAPS" | | 24,500 | | 24,500 | _ | 24,500 | | - | | - |
| | | | | | | | | | | |
| Total General Appropriations for Municipal | | | | | | | | | | |
| Purposes Excluded from "CAPS" | | 4,544,983 | | 4,545,713 | | 4,220,570 | \$ | 324,591 | | 552 |
| | | | | | | | | | | |
| Subtotal General Appropriations | | 13,532,562 | | 13,532,562 | | 12,458,350 | | 1,073,660 | | 552 |
| Reserve for Uncollected Taxes | | 958,380 | | 958,380 | | 958,380 | | - | | _ |
| 1445 | | 300,000 | | >00,000 | | , , , , , , , , , , , , , , , , , , , | | | - | |
| Total General Appropriations | \$ | 14,490,942 | \$ | 14,490,942 | \$ | 13,416,730 | \$ | 1,073,660 | \$ | 552 |
| | - | | | | 2004 | | | | | |
| Cash Disbursed | | | | | \$ | 11,616,432 | | | | |
| Accounts Payable | | | | | | 425,310 | | | | |
| Due to General Capital Fund | | | | | | 416,608 | | | | |
| Reserve for Uncollected Taxes | | | | | | 958,380 | | | | |
| | | | | | | | | | | |
| | | | | | <u>\$</u> | 13,416,730 | | | | |

BOROUGH OF WALDWICK COMPARATIVE BALANCE SHEETS - REGULATORY BASIS TRUST FUNDS AS OF DECEMBER 31, 2020 AND 2019

| | Reference | 2020 | <u>2019</u> |
|---|-------------------|--------------------|------------------------|
| ASSETS | | | |
| ANIMAL CONTROL FUND Cash Due from State of New Jersey Due from Current Fund | B-3 B-4 B-5 | \$ 19,492 804 | \$ 16,725 839 15 |
| | | 20,296 | 17,579 |
| PARK AND RIDE CONTINGENCY FUND Cash | B-3 | 30,329 | 23,723 |
| | | 30,329 | 23,723 |
| OTHER TRUST FUND | D 4 | 0.505.050 | 0.051.445 |
| Cash Due from Park and Ride Contingency Fund | B-3 B-7 | 2,705,273 4,006 | 2,271,447 4,006 |
| | | 2,709,279 | 2,275,453 |
| UNEMPLOYMENT INSURANCE TRUST FUND | | | |
| Cash Due from Current Fund | B-3 B-9 | 65,916 119 | 66,010 |
| Due from Other Trust Fund | B-10 | 2,317 | 2,388 |
| ODLE INCLIDANCE EDUCE FUND | | 68,352 | 68,398 |
| SELF INSURANCE TRUST FUND Cash | B-3 | 145,354 | 146,855 |
| | | 145,354 | 146,855 |
| MUNICIPAL OPEN SPACE TRUST FUND | | | |
| Cash | B-3 | 74,355 | 124,483 |
| Due from Current Fund | B-19 | 14,735 | 328 |
| | | 89,090 | 124,811 |
| Total Assets | | \$ 3,062,700 | \$ 2,656,819 |

BOROUGH OF WALDWICK COMPARATIVE BALANCE SHEETS - REGULATORY BASIS TRUST FUNDS AS OF DECEMBER 31, 2020 AND 2019 (Continued)

| LIABILITIES, RESERVES AND FUND BALANCE | Reference | | 2020 | 2018 |
|--|--------------|----|----------------------|---------------------|
| ANIMAL CONTROL FUND | | | | |
| Due to Current Fund | B-5 | \$ | 29 | |
| Reserve for Animal Control Expenditures | B-6 | , | 20,267 | \$ 17,579 |
| | | | 20,296 | 17,579 |
| PARK AND RIDE CONTINGENCY FUND | | | | |
| Due to Other Trust Fund | B-7 | | 4,006 | 4,006 |
| Reserve for Park and Ride Expenditures | B-8 | | 26,323 | 19,717 |
| | | | 30,329 | 23,723 |
| OTHER TRUST FUND | | | | |
| Due to Current Fund | B-15 | | 133,361 | 126,513 |
| Due to Unemployment Ins. Trust Fund | B-10 | | 2,317 | 2,388 |
| Due to General Capital Fund | C-6 | | 50 | 50 |
| Developer's Escrow and Other Reserves Reserve for Payroll Deductions Payable | B-16 B-17 | | 1,999,500 170,108 | 1,859,356 60,412 |
| Reserve for COAH Expenditures | B-18 | | 403,943 | 226,734 |
| | | | 2,709,279 | 2,275,453 |
| UNIONEDLO OVIMENTE INICUE A NOTE TENTO | | | | |
| UNEMPLOYMENT INSURANCE TRUST FUND Due to Current Fund | B-9 | | | 43 |
| Due to State of New Jersey | B-11 | | 9,263 | 449 |
| Reserve for Unemployment Claims | B-12 | | 59,089 | 67,906 |
| | | | 68,352 | 68,398 |
| SELF-INSURANCE TRUST FUND | | | | |
| Due to Current Fund | B-13 | | 101 | 147 |
| Reserve for Property Insurance Expenditures | B-14 | | 145,253 | 146,708 |
| | | | 145,354 | 146,855 |
| MUNICIPAL OPEN SPACE TRUST FUND | | | | |
| Due to General Capital Fund | B-20 | | 120,900 | 33,500 |
| Reserve/(Deficit) for Expenditures | B-21 | | (31,810) | 91,311 |
| | | | 89,090 | 124,811 |
| Total Liabilities, Reserves and Fund Balance | | \$ | 3,062,700 | \$ 2,656,819 |

BOROUGH OF WALDWICK STATEMENT OF REVENUES-REGULATORY BASIS MUNICIPAL OPEN SPACE TRUST FUND FOR THE YEAR ENDED DECEMBER 31, 2020

| | | <u>Anticipated</u> | | | | | | |
|---------------------------------|----|--------------------|-----------|------------|----|----------|-----------|---|
| | | | Excess or | | | | | |
| | | <u>Budget</u> | | dification | Ī | Realized | (Deficit) | |
| Amount to be Raised by Taxation | \$ | 80,389 | \$ | 81,124 | \$ | 81,124 | \$ | ~ |
| Reserve Funds | | - | | 92,366 | | 92,366 | | |
| | \$ | 80,389 | \$ | 173,490 | \$ | 173,490 | \$ | |

EXHIBIT B-2

STATEMENT OF APPROPRIATIONS-REGULATORY BASIS MUNICIPAL OPEN SPACE TRUST FUND FOR THE YEAR ENDED DECEMBER 31, 2020

| | Appropriated | | | |
|---|--|--------------|---------------------------|-------------|
| Development of Lands for | Budget After <u>Budget</u> <u>Modification</u> | | Paid or <u>Charged</u> | Reserved |
| Recreation and Conservation: Other Expenses | \$ 80,389 | \$ 173,490 | \$ 205,300 | \$ (31,810) |
| | \$ 80,389 | \$ 173,490 | \$ 205,300 | \$ (31,810) |
| | Analysis of Pai | d or Charged | | |
| | Cash Disburser | nents | \$ 117,900 | |
| | Due to General Capital Fund | | 87,400 | |
| | | | \$ 205,300 | |

BOROUGH OF WALDWICK COMPARATIVE BALANCE SHEETS - REGULATORY BASIS GENERAL CAPITAL FUND AS OF DECEMBER 31, 2020 AND 2019

| ASSETS | Reference | <u>2020</u> | <u>2019</u> |
|--|-----------|------------------|------------------|
| Cash | C-2,C-3 | \$ 2,668,294 | \$ 2,294,543 |
| Deferred Charges to Future Taxation | | | |
| Funded | C-7 | 9,586,762 | 3,835,035 |
| Unfunded | C-8 | 42,520 | 4,733,897 |
| Grant and Other Receivable | C-9 | 174,541 | 174,470 |
| Due from Current Fund | C-4 | 404,063 | |
| Due from Municipal Open Space Trust Fund | C-5 | 120,900 | 33,500 |
| Due from Other Trust Fund | C-6 | 50 | 50 |
| | | \$ 12,997,130 | \$ 11,071,495 |
| LIABILITIES, RESERVES AND FUND BALANCE | | | |
| General Serial Bonds | C-10 | \$ 9,496,000 | \$ 3,735,000 |
| Loans Payable | C-11 | 90,762 | 100,035 |
| Bond Anticipation Notes | C-12 | | 4,713,613 |
| Improvement Authorizations | | | |
| Funded | C-13 | 987,979 | 450,106 |
| Unfunded | C-13 | 602 | 965,125 |
| Accounts Payable | C-14 | 1,679,088 | 586,504 |
| Due to Current Fund | C-4 | | 15,357 |
| Reserve for Payment of Debt Service | C-15 | 34,536 | 34,536 |
| Reserve for Pistol Range | C-16 | 31,396 | 24,536 |
| Capital Improvement Fund | C-17 | 91,960 | 102,822 |
| Fund Balance | C-1 | 584,807 | 343,861 |
| | | \$ 12,997,130 | \$ 11,071,495 |

There were bonds and notes authorized but not issued of \$42,520. and \$72,625 at December 31, 2020 and 2019 respectively (Exhibit C-18).

BOROUGH OF WALDWICK COMPARATIVE STATEMENTS OF CHANGES IN FUND BALANCES - REGULATORY BASIS GENERAL CAPITAL FUND FOR THE YEARS ENDED DECEMBER 31, 2020 AND 2019

| | | <u>20</u> | <u>2019</u> |
|---|------|-------------------|-------------|
| Balance, January 1 | \$ 3 | 343,861 \$ | 321,048 |
| Increased by: Premium on Sale of Bond Anticipation Notes Cancelled Improvement Authorizations | | 69,780 226,366 | 22,814 |
| · · | | 640,007 | 343,862 |
| Decreased by: Appropriated to Finance Improvement Authorization | | 55,200 | 1 |
| Balance, December 31 | \$ 5 | 584,807 \$ | 343,861 |

BOROUGH OF WALDWICK COMPARATIVE BALANCE SHEETS - REGULATORY BASIS WATER UTILITY OPERATING FUND AS OF DECEMBER 31, 2020 AND 2019

| ASSETS | Reference | <u>2020</u> | | | <u>2019</u> |
|--|------------------|-------------|-----------|----|-------------|
| Cash | D-5 | \$ | 1,932,298 | \$ | 1,642,551 |
| Change Fund | D | | 100 | | 100 |
| Due from Water Utility Capital Fund | D-17 | | - | | 17 |
| | | | | | |
| Receivables With Full Reserves | | | 1,932,398 | | 1,642,668 |
| Consumer Accounts Receivable | D-7 | | 64 201 | | 27 772 |
| Consumer Accounts Receivable | D-7 | | 64,391 | | 37,773 |
| Total Assets | | \$ | 1,996,789 | \$ | 1,680,441 |
| LIABILITIES, RESERVES AND FUND BALANCE | | | | | |
| Liabilities | | | | | |
| Appropriation Reserves | D-4,D-10 | \$ | 140,296 | \$ | 201,995 |
| Accounts Payable | D-4,D-10 D-11 | Ф | 82,632 | Φ | 92,727 |
| Prepaid Water Rents | D-11 D-12 | | 5,552 | | 5,191 |
| Water Rent Overpayments | D-12 D-13 | | 3,823 | | 5,037 |
| Due to Water Utility Capital Fund | D-13 D-17 | | 4,531 | | 3,037 |
| Due to Current Fund | D-17 D-18 | | 544 | | _ |
| Reserve for Tax Map | D-18 D-23 | | 3,667 | | 3,667 |
| Reserve for Redemption of Tax Title Lien | D-24 | | 5,007 | | 326 |
| Accrued Interest Payable on Bonds and Notes | D-19 | | 6,406 | | 7,525 |
| Accrued Interest Payable on Loans | D-22 | | 7,188 | | 7,708 |
| · | | - | | | |
| | | | 254,639 | | 324,176 |
| Reserve for Receivables | D | | 64,391 | | 37,773 |
| Fund Balance | D-1 | | 1,677,759 | | 1,318,492 |
| Total Liabilities, Reserves and Fund Balance | | \$ | 1,996,789 | \$ | 1,680,441 |

BOROUGH OF WALDWICK COMPARATIVE BALANCE SHEETS - REGULATORY BASIS WATER UTILITY CAPITAL FUND AS OF DECEMBER 31, 2020 AND 2019 (Continued)

| ASSETS | Reference | | <u>2020</u> | | 2019 |
|---|-------------------------------|----|--|-----------|---------------------------------|
| Cash Fixed Capital Fixed Capital Authorized and Uncompleted Due from Water Utility Operating Fund | D-5,D-6 D-8 D-9 D-17 | \$ | 386,399 9,236,995 431,706 4,531 | \$ | 193,151 8,996,596 251,105 |
| Total Assets | | \$ | 10,059,631 | <u>\$</u> | 9,440,852 |
| LIABILITIES, RESERVES AND FUND BALANCE | | | | | |
| Serial Bonds Payable | D-21 | \$ | 1,376,000 | \$ | 518,000 |
| State Water Loans Payable | D-14 | • | 643,165 | • | 697,981 |
| Bond Anticipation Notes | D-20 | | , | | 600,387 |
| Accounts Payable | D-11 | | 103,822 | | 15,667 |
| Improvement Authorization | | | , | | |
| Funded | D-15 | | 233,679 | | |
| Unfunded | D-15 | | 418 | | 135,079 |
| Due to Water Utility Operating Fund | D-17 | | | | 17 |
| Reserves for | | | | | |
| Amortization | D-25 | | 7,649,118 | | 7,418,157 |
| Deferred Amortization | D-26 | | - | | 12,305 |
| Payment of Debt | D-27 | | 4,008 | | 4,008 |
| Capital Improvement Fund | D-16 | | 14,643 | | 14,643 |
| Fund Balance | D-2 | | 34,778 | | 24,608 |
| Total Liabilities, Reserves and Fund Balance | | \$ | 10,059,631 | \$ | 9,440,852 |

There were bonds and notes authorized but not issued of \$418 and \$871 at December 31, 2020 and 2019, respectively. (Exhibit D-28).

BOROUGH OF WALDWICK

COMPARATIVE STATEMENTS OF OPERATIONS AND CHANGES IN FUND BALANCE - $% \left(1\right) =\left(1\right) \left(1\right) +\left(1\right) \left(1\right) \left(1\right) +\left(1\right) \left(1\right) \left(1\right) +\left(1\right) \left(1\right) \left(1\right) \left(1\right) +\left(1\right) \left(1\right) \left(1\right) \left(1\right) +\left(1\right) \left(1\right) \left(1\right) \left(1\right) \left(1\right) +\left(1\right) \left(1\right) \left$

REGULATORY BASIS

WATER UTILITY OPERATING FUND

FOR THE YEARS ENDED DECEMBER 31, 2020 AND 2019

| | <u>2020</u> | | 2019 |
|--|-----------------|-----------|-----------|
| REVENUES AND OTHER INCOME | | | |
| Rents | \$ 1,917,337 | \$ | 1,814,529 |
| Fire Hydrant Service | 25,000 | | 25,000 |
| Miscellaneous | 23,463 | | 15,856 |
| Other Credits to Income | | | |
| Unexpended Balance of Appropriation Reserves | 143,281 | | 147,924 |
| Cancelled Accounts Payable | 7,054 | | 6,178 |
| | 2,116,135 | | 2,009,487 |
| EXPENDITURES | | | |
| Budget Appropriations | | | |
| Operating | 1,317,300 | | 1,270,632 |
| Capital Improvements | 11,500 | | 22,305 |
| Debt Service | 257,971 | | 282,739 |
| Deferred Charges and Statutory Expenditures | 170,097 | | 150,705 |
| | 1,756,868 | | 1,726,381 |
| Excess in Revenue | 359,267 | | 283,106 |
| Fund Balance, January 1 | 1,318,492 | | 1,035,386 |
| Fund Balance, December 31 | \$ 1,677,759 | <u>\$</u> | 1,318,492 |

BOROUGH OF WALDWICK COMPARATIVE STATEMENTS OF CHANGES IN FUND BALANCES - REGULATORY BASIS WATER UTILITY CAPITAL FUND FOR THE YEARS ENDED DECEMBER 31, 2020 AND 2019

| | <u>2020</u> | | <u>2019</u> |
|---|--------------|-----------|-------------|
| Balance, January 1 | \$ 24,608 | \$ | 21,703 |
| Increased by: Premium on Sale of Bonds Premium on Sale of Bond Anticipation Notes | 10,170 | | 2,905 |
| Balance, December 31 | \$ 34,778 | <u>\$</u> | 24,608 |
| | | EX | HIBIT D-3 |

STATEMENT OF REVENUES - REGULATORY BASIS WATER UTILITY OPERATING FUND FOR THE YEAR ENDED DECEMBER 31, 2020

| | Anticipated | | Excess or (Deficit) |
|--|---------------------------------|--|----------------------|
| Rents Fire Hydrant Service Miscellaneous | \$ 1,725,921 25,000 8,418 | \$ 1,917,337 25,000 23,463 | \$ 191,416 15,045 |
| | \$ 1,759,339 | \$ 1,965,800 | \$ 206,461 |
| Analysis of Miscellaneous Revenue Interest on Investments and Deposits Interest and Costs on Delinquent Accounts Other Miscellaneous | | \$ 14,927 4,011 4,525 \$ 23,463 | |
| Analysis of Miscellaneous Revenue Cash Receipts Due From Water Capital | | \$ 19,958 3,505 | |
| | | \$ 23,463 | |

BOROUGH OF WALDWICK STATEMENT OF EXPENDITURES - REGULATORY BASIS WATER UTILITY OPERATING FUND FOR THE YEAR ENDED DECEMBER 31, 2020

| | | <u>Appropriated</u> Budget After | | | | Expended | | | | |
|--|-----------|-------------------------------------|-----------|----------------------|-----------|--------------------|-----------|----------|---------|---------------------|
| | | Budget | | odification | | Paid or Charged | Reserved | | Ca | ncelled |
| Operating | | Budger | 414 | <u>Julii Guiloii</u> | | Charge | - | COBOLYCA | <u></u> | IICOIICU |
| Salaries and Wages | \$ | 712,149 | \$ | 712,149 | \$ | 644,626 | \$ | 67,523 | | |
| Other Expenses | | 609,382 | | 605,151 | | 559,620 | | 45,531 | | |
| Capital Improvements | | | | | | | | | | |
| Capital Outlay | | 10,000 | | 11,500 | | 11,494 | | 6 | | |
| Debt Service | | | | | | | | | | |
| Payment of Bond Principal | | 159,000 | | 159,000 | | 159,000 | | | | |
| Payment of Bond Anticipation Notes | | 4,840 | | 4,840 | | 4,840 | | | | |
| Interest on Bonds | | 9,989 | | 10,970 | | 10,970 | | | | |
| Interest on Notes | | 12,670 | | 12,670 | | 10,822 | | | \$ | 1,848 |
| Environmental Trust Principal & Interest | | 72,962 | | 72,962 | | 72,339 | | | | 623 |
| Statutory Expenditures | | | | | | | | | | |
| Public Employees Retirement System | | 98,347 | | 100,097 | | 100,085 | | 12 | | |
| Social Security System | | 70,000 | | 70,000 | | 42,776 | | 27,224 | | - |
| | <u>\$</u> | 1,759,339 | <u>\$</u> | 1,759,339 | <u>\$</u> | 1,616,572 | <u>\$</u> | 140,296 | \$ | 2,471 |
| | | | | | | | | | | |
| Cash Disbursed | | | | | \$ | 1,490,206 | | | | |
| Accounts Payable | | | | | | 82,211 | | | | |
| Interest on Bonds and Notes | | | | | | 21,792 | | | | |
| Interest on Loans Due to Water Utility Capital | | | | | | 17,523 4,840 | | | | |
| Due to water outing Capital | | | | | | 7,040 | | | | |
| | | | | | <u>\$</u> | 1,616,572 | | | | |

BOROUGH OF WALDWICK COMPARATIVE BALANCE SHEETS - REGULATORY BASIS GENERAL FIXED ASSETS ACCOUNT GROUP AS OF DECEMBER 31, 2020 AND 2019

| ASSETS | | <u>2020</u> | | <u>2019</u> |
|--|-----------|-------------------------------------|-----------|-------------------------------------|
| Land Buildings and Building Improvements Machinery and Equipment | \$ | 8,508,600 5,412,020 7,301,209 | \$ | 8,604,989 4,882,250 7,073,793 |
| Total Assets | <u>\$</u> | 21,221,829 | <u>\$</u> | 20,561,032 |
| FUND BALANCE | | | | |
| Investment in General Fixed Assets | \$ | 21,221,829 | \$ | 20,561,032 |



NOTE 1 SUMMARY OF SIGNIFICANT ACCOUNTING POLICIES

A. Reporting Entity

The Borough of Waldwick (the "Borough") was incorporated in 1919 and operates under an elected Mayor and Council form of government. The Mayor is elected to a four-year term and the six council members are elected at-large, two each year for terms of three years. The Mayor is the Chief Executive Officer of the Borough and as such presides over all public meetings and makes appointments to various boards. The Borough Council exercises all legislative powers including final adoption of the municipal budget and bond ordinances and confirmation of the Mayor's appointments, and all executive authority which is not specifically provided to the Mayor, by state law. A Borough Administrator is appointed by the Borough Council and is responsible for the implementation of the policies of the Mayor and Council, for the administration of all Borough affairs and for the day to day operations of the Borough. The Borough Administrator is the Chief Administrative Officer for the Borough. The Borough's major operations include public safety, road repair and maintenance, sanitation, fire protection, recreation and parks, health services, and general administrative services.

GASB requires the financial reporting entity to include both the primary government and component units. Component units are legally separate organizations for which the Borough is financially accountable. The Borough is financially accountable for an organization if the Borough appoints a voting majority of the organization's governing board and (1) the Borough is able to significantly influence the programs or services performed or provided by the organization; or (2) the Borough is legally entitled to or can otherwise access the organization's resources; the Borough is legally obligated or has otherwise assumed the responsibility to finance the deficits of, or provide financial support to, the organization; or the Borough is obligated for the debt of the organization. Component units may also include organizations that are fiscally dependent on the Borough in that the Borough approves the budget, the issuance of debt or the levying of taxes. The Borough is not includable in any other reporting entity as a component unit.

The financial statements contained herein include only those boards, bodies, officers or commissions as required by NJS 40A:5-5. Accordingly, the financial statements of the Borough do not include the municipal library, volunteer fire department, or volunteer ambulance squad, which are considered component units under GAAP. Complete financial statements of the above component units can be obtained by contacting the Treasurer of the respective entity.

B. Description of Regulatory Basis of Accounting

The financial statements of the Borough of Waldwick have been prepared on a basis of accounting in conformity with accounting principles and practices prescribed or permitted by the Division of Local Government Services, Department of Community Affairs, State of New Jersey (the "Division") which is a regulatory basis of accounting other than accounting principles generally accepted in the United States of America (GAAP). Such principles and practices are designed primarily for determining compliance with legal provisions and budgetary restrictions and as a means of reporting on the stewardship of public officials with respect to public funds. Under this method of accounting, the Borough accounts for its financial transactions through separate funds, which differ from the fund structure required by GAAP.

The Governmental Accounting Standards Board (GASB) is the accepted standard-setting body for establishing governmental accounting and financial reporting principles. GASB has adopted accounting statements to be used by governmental units when reporting financial position and results of operations in accordance with accounting principles generally accepted in the United States of America. (GAAP). The municipalities in the State of New Jersey do not prepare financial statements in accordance with GAAP and thus do not comply with all of the GASB pronouncements.

NOTE 1 SUMMARY OF SIGNIFICANT ACCOUNTING POLICIES (Continued)

C. Basis of Presentation – Financial Statements

The Borough uses funds, as required by the Division, to report on its financial position and the results of its operations. Fund accounting is designed to demonstrate legal compliance and to aid financial administration by segregating transactions related to certain Borough functions or activities. The Borough also uses an account group, which is designed to provide accountability for certain assets that are not recorded in those Funds.

The Borough has the following funds and account group:

<u>Current Fund</u> – This fund is used to account for the revenues and expenditures for governmental operations of a general nature and the assets and liabilities related to such activities, including Federal and State grants not accounted for in another fund.

<u>Trust Funds</u> - These funds are used to account for assets held by the government in a trustee capacity. Funds held by the Borough as an agent for individuals, private organizations, or other governments are recorded in the Trust Funds.

<u>Animal Control Fund</u> - This fund is used to account for fees collected from dog licenses and expenditures which are regulated by NJS 4:19-15.11.

<u>Park and Ride Contingency Fund</u> - This fund is used to account for the receipts and disbursements relating to parking permit fees collected.

<u>Other Trust Fund</u> - This fund is established to account for the assets and resources, which are held by the Borough as a trustee or agent for individuals, private organizations, other governments and/or other funds. These funds include dedicated fees/proceeds collected, developer deposits, payroll related deposits and funds deposited with the Borough as collateral.

<u>Unemployment Insurance Fund</u> - This fund is used to account for employee and employer contributions for the purpose of providing unemployment benefits to former eligible employees.

Self-Insurance Fund - This fund is used to account for the resources and expenditures for property claims.

<u>Municipal Open Space Trust Fund</u> – This fund is used to account for resources that have accumulated from a dedicated tax and other resources to be used for the preservation of open space, recreation and farmland property.

<u>General Capital Fund</u> — This fund is used to account for the receipt and disbursement of funds used and related financial transactions related to the acquisition or improvement of general capital facilities and other capital assets, other than those acquired in the Current Fund.

<u>Water Utility Fund</u> - This fund is used to account for the revenues and expenditures for the operation of the Borough's water utility and the assets and liabilities relative to such activities. Acquisition or improvement of capital facilities and other capital assets for the water utility is accounted for in the capital section of the fund.

<u>General Fixed Assets Account Group</u> - This account group is used to account for all general fixed assets of the Borough, other than those accounted for in the Water Utility Fund. The Borough's infrastructure is not reported in the account group.

NOTE 1 SUMMARY OF SIGNIFICANT ACCOUNTING POLICIES (Continued)

C. Basis of Presentation - Financial Statements (Continued)

<u>Comparative Data</u> - Comparative data for the prior year has been presented in the accompanying financial statements in order to provide an understanding of changes in the Borough's financial position and operations. However, comparative data have not been presented in all statements because their inclusion would make certain statements unduly complex and difficult to understand.

<u>Reclassifications</u> - Certain reclassifications may have been made to the December 31, 2019 balances to conform to the December 31, 2020 presentation.

Financial Statements – Regulatory Basis

The GASB Codification also requires the financial statements of a governmental unit to be presented in the basic financial statements in accordance with GAAP. The Borough presents the regulatory basis financial statements listed in the table of contents which are required by the Division and which differ from the basic financial statements required by GAAP. In addition, the Division requires the regulatory basis financial statements listed in the table of contents to be referenced to the supplementary schedules. This practice differs from reporting requirements under GAAP.

D. Measurement Focus and Basis of Accounting

The accounting and financial reporting treatment is determined by the accounting principles and practices prescribed by the Division in accordance with the regulatory basis of accounting. Measurement focus indicates the type of resources being measured. The basis of accounting indicates the timing of transactions or events for recognition in the financial statements.

The Borough of Waldwick follows a modified accrual basis of accounting. Under this method of accounting, revenues, except State/Federal Aid, are recognized when received and expenditures are recorded when incurred. The accounting principles and practices prescribed or permitted for municipalities by the Division ("regulatory basis of accounting") differ in certain respects from accounting principles generally accepted in the United States of America (GAAP) applicable to local government units. The more significant differences are as follows:

<u>Cash and Investments</u> - Cash includes amounts in demand deposits as well as short-term investments with a maturity date within three months of the date acquired by the government. Investments are reported at cost and are limited by N.J.S.A. 40A:5-15.1 et seq. GAAP requires that all investments be reported at fair value.

<u>Inventories</u> - The costs of inventories of supplies for all funds are recorded as expenditures at the time individual items are purchased. The costs of inventories are not included on the various balance sheets. GAAP requires inventories to be recorded as assets in proprietary-type funds.

Property Tax Revenues/Receivables - Real property taxes are assessed locally, based upon the assessed value of the property. The tax bill includes a levy for Municipal, County, and School purposes. The bills are mailed annually in June for that calendar year's levy. Taxes are payable in four quarterly installments on February 1, May 1, August 1, and November 1. The amounts of the first and second installments are determined as one-quarter of the total tax levied against the property for the preceding year. The installment due the third and fourth quarters is determined by taking the current year levy less the amount previously charged for the first and second installments, with the remainder being divided equally. If unpaid on these dates, the amount due becomes delinquent and subject to interest at 8% per annum, or 18% on any delinquency amount in excess of \$1,500. A penalty of up to 6% of the delinquency may be imposed on a taxpayer with a delinquency in excess of \$10,000 who fails to pay that delinquency prior to the end of the fiscal year in which the charges become delinquent. The school levy is turned over to the Board of Education as expenditures are incurred, and the balance, if any, must be transferred as of December 31, of each fiscal year. County taxes are paid

NOTE 1 SUMMARY OF SIGNIFICANT ACCOUNTING POLICIES (Continued)

D. Measurement Focus and Basis of Accounting (Continued)

Property Tax Revenues/Receivables (Continued)

quarterly on February 15, May 15, August 15 and November 15, to the County by the Borough. When unpaid taxes or any municipal lien, or part thereof, on real property, remains in arrears on April first in the year following the calendar year levy when the same became in arrears, the collector in the municipality shall, subject to the provisions of the New Jersey Statutes, enforce the lien by placing the property on a standard tax sale. The Borough also has the option when unpaid taxes or any municipal lien, or part thereof, on real property remains in arrears on the 11th day of the eleventh month in the fiscal year when the taxes or lien became in arrears, the collector in the municipality shall, subject to the provisions of the New Jersey Statutes, enforce the lien by placing property on an accelerated tax sale, provided that the sale is conducted and completed no earlier than in the last month of the fiscal year. The Borough may institute annual in rem tax foreclosure proceedings to enforce the tax collection or acquisition of title to the property. In accordance with the accounting principles prescribed by the State of New Jersey, current and delinquent taxes are realized as revenue when collected. Since delinquent taxes and liens are fully reserved, no provision has been made to estimate that portion of the tax receivable and tax title liens that are uncollectible. GAAP requires property tax revenues to be recognized in the accounting period when they become susceptible to accrual (i.e., when they are both levied and available), reduced by an allowance for doubtful accounts.

<u>Miscellaneous Revenues/Receivables</u> - Miscellaneous revenues are recognized on a cash basis. Receivables for the miscellaneous items that are susceptible to accrual are recorded with offsetting reserves on the balance sheet of the Borough's Current Fund. GAAP requires such revenues to be recognized in the accounting period when they become susceptible to accrual (i.e., when they are both measurable and available).

<u>Utility Revenues/Receivables</u> - Utility charges are levied quarterly based upon a flat service charge and if applicable, an excess consumption or usage charge. Revenues from these sources are recognized on a cash basis. Receivables that are susceptible to accrual are recorded with offsetting reserves on the balance sheet of the Borough's water utility operating fund. GAAP requires such revenues to be recognized in the accounting period when they become susceptible to accrual, reduced by an allowance for doubtful accounts.

Grant and Similar Award Revenues/Receivables - Federal and State grants, entitlements or shared revenues received for purposes normally financed through the Current Fund are recognized when anticipated in the Borough's budget. GAAP requires such revenues to be recognized as soon as all eligibility requirements imposed by the grantor or provider have been met.

<u>Property Acquired for Taxes</u> – Property acquired for taxes is recorded in the Current Fund at the assessed valuation when such property was acquired, and is fully reserved. GAAP requires such property to be recorded as a capital asset in the government-wide financial statements at fair value on the date of acquisition.

<u>Interfunds</u> - Interfund receivables in the Current Fund are recorded with offsetting reserves, which are created by charges to operations. Income is recognized in the year the receivables are liquidated. Interfund receivables in the other funds are not offset by reserves. GAAP does not require the establishment of an offsetting reserve for interfunds and, therefore, does not recognize income in the year liquidated.

NOTE 1 SUMMARY OF SIGNIFICANT ACCOUNTING POLICIES (Continued)

D. Measurement Focus and Basis of Accounting (Continued)

<u>Deferred Charges</u> – Certain expenditures, operating deficits and other items are required to be deferred to budgets of succeeding years. GAAP requires expenditures, operating deficits and certain other items generally to be recognized when incurred, if measurable.

Funded and unfunded debt authorizations for general capital projects are also recorded as deferred charges and represent permanent long-term debt issues outstanding (funded) and temporary debt issues outstanding or unissued debt authorizations (unfunded), respectively. GAAP does not permit the recording of deferred charges for funded and unfunded debt authorizations.

<u>Appropriation Reserves</u> – Appropriation reserves are recorded as liabilities and are available, until lapsed at the close of the succeeding year, to meet specific claims, commitments or contracts incurred during the preceding year. Lapsed appropriation reserves are recorded as additions to income. Appropriation reserves do not exist under GAAP.

Expenditures – Expenditures are recorded on the "budgetary" basis of accounting. Generally, expenditures are recorded when an amount is encumbered for goods or services through the issuance of a purchase order in conjunction with an encumbrance accounting system. Outstanding encumbrances at December 31, are reported as a cash liability in the financial statements. Unexpended or uncommitted appropriations, at December 31, are reported as expenditures through the establishment of appropriation reserves unless cancelled by the governing body. GAAP requires expenditures to be recognized in the accounting period in which the fund liability is incurred, if measurable, except for unmatured interest on general long-term debt, as well as expenditures related to compensated absences and claims and judgements, which are recognized when due.

Encumbrances - Contractual orders outstanding at December 31, are reported as expenditures and liabilities through the establishment of an encumbrance payable. Encumbrances do not constitute expenditures or liabilities under GAAP.

<u>Compensated Absences</u> - Expenditures relating to obligations for unused vested accumulated vacation and sick leave are not recorded until paid; however, municipalities may establish and budget reserve funds subject to NJSA 40A:4-39 for the future payment of compensated absences. GAAP requires that the amount that would normally be liquidated with expendable available financial resources be recorded as an expenditure in the operating funds and the remaining obligations are recorded as a long-term obligation in the government-wide financial statements.

<u>Incurred But Not Reported (IBNR) Reserves and Claims Payable</u> - The Borough has not created a reserve for any potential unreported self-insurance losses which have taken place but in which the Borough has not received notices or report of losses (i.e. IBNR). Additionally, the Borough has not recorded a liability for those claims filed, but which have not been paid (i.e. claims payable). GAAP requires that the amount that would normally be liquidated with expendable available financial resources be recorded as an expenditure in the operating funds and the remaining potential claims are recorded as a long-term obligation in the government-wide financial statements.

<u>Tax Appeals and Other Contingent Losses</u> - Losses arising from tax appeals and other contingent losses are recognized at the time a decision is rendered by an administrative or judicial body; however, municipalities may establish reserves transferred from tax collections or by budget appropriation for future payments of tax appeal losses. GAAP requires such amounts to be recorded when it is probable that a loss has been incurred and the amount of such loss can be reasonably estimated.

NOTE 1 SUMMARY OF SIGNIFICANT ACCOUNTING POLICIES (Continued)

D. Measurement Focus and Basis of Accounting (Continued)

<u>General Fixed Assets</u> - In accordance with NJAC 5:30-5.6, Accounting for Governmental Fixed Assets, the Borough of Waldwick has developed a fixed assets accounting and reporting system. Fixed assets are defined by the Borough as assets with an initial, individual cost of \$2,000 and an estimated useful life in excess of two years.

Fixed assets used in governmental operations (general fixed assets) are accounted for in the General Fixed Assets Account Group. Public domain ("infrastructure") general fixed assets consisting of certain improvements other than buildings, such as roads, bridges, curbs and gutters, streets and sidewalks and sewerage and drainage systems are not capitalized.

General Fixed Assets purchased after December 31, 2017 are stated at cost. Donated fixed assets are recorded at acquisition value at the date of donation.

General Fixed Assets purchased prior to December 31, 2017 are stated as follows:

Land and Buildings
Machinery and Equipment

Assessed Value Replacement Cost

No depreciation has been provided for in the financial statements.

Expenditures for construction in progress are recorded in the General Capital Fund until such time as the construction is completed and put into operation for general fixed assets.

Accounting for utility fund "fixed capital" remains unchanged under NJAC 5:30-5.6.

Property and equipment purchased by the Water Utility Fund is recorded in the capital account at cost and are adjusted for disposition and abandonment. The amounts shown do not purport to represent reproduction costs or current value. Contributions in aid of construction are not capitalized. The balance in the Reserve for Amortization and Deferred Reserve for Amortization accounts in the Water Utility Capital Fund represents charges to operations for the costs of acquisitions of property, equipment and improvements. The utility does not record depreciation on fixed assets.

GAAP requires that capital assets be recorded in proprietary-type funds as well as the government-wide financial statement at historical or estimated historical cost if actual historical cost is not available. In addition, GAAP requires depreciation on capital assets to be recorded in proprietary-type funds as well as in the government-wide financial statements.

<u>Use of Estimates</u> - The preparation of financial statements requires management of the Borough to make estimates and assumptions that affect the reported amounts of assets and liabilities and disclosure of contingent assets and liabilities at the date of the financial statements and the reported amounts of accrued revenues and expenditures during the reporting period. Accordingly, actual results could differ from those estimates.

NOTE 2 STEWARDSHIP, COMPLIANCE AND ACCOUNTABILITY

A. <u>Budgets and Budgetary Accounting</u> - An annual budget is required to be adopted and integrated into the accounting system to provide budgetary control over revenues and expenditures. Budget amounts presented in the accompanying financial statements represent amounts adopted by the Borough and approved by the State Division of Local Government Services as per N.J.S.A. 40A:4 et seq.

The Borough is not required to adopt budgets for the following funds:

Trust Funds (Except Municipal Open Space Trust Fund) General Capital Fund Water Utility Capital Fund

The governing body is required to introduce and approve the annual budget no later than February 10, of the fiscal year. The budget is required to be adopted no later than March 20, and prior to adoption must be certified by the Division of Local Government Services, Department of Community Affairs, State of New Jersey. The Director of the Division of Local Government Services, with the approval of the Local Finance Board may extend the introduction and approval and adoption dates of the municipal budget. The budget is prepared by fund, function, activity and line item (salary or other expense) and includes information on the previous year. The legal level of control for appropriations is exercised at the individual line item level for all operating budgets adopted. The governing body of the municipality may authorize emergency appropriations and the inclusion of certain special items of revenue to the budget after its adoption and determination of the tax rate. During the last two months of the fiscal year, the governing body may, by a 2/3 vote; amend the budget through line item transfers. Management has no authority to amend the budget without the approval of the governing body. Expenditures may not legally exceed budgeted appropriations at the line item level. The Borough Council did not increase the original budget during 2020. During 2019 the Borough Council increased the original budget by \$2,478. In addition, the governing body approved several budget transfers during 2020 and 2019.

B. Deficit Fund Balances

The Borough has an accumulated deficit of \$31,810 in the Municipal Open Space Trust Fund. The Borough anticipates funding this deficit through the Municipal Open Space Budget in 2021.

NOTE 3 CASH DEPOSITS AND INVESTMENTS

The Borough considers petty cash, change funds, cash in banks, certificates of deposit and deposits with the New Jersey Cash Management Fund as cash and cash equivalents.

A. Cash Deposits

The Borough's deposits are insured through either the Federal Deposit Insurance Corporation (FDIC), National Credit Union Share Insurance Fund (NCUSIF), Securities Investor Protection Corporation (SIPC) or New Jersey's Governmental Unit Deposit Protection Act (GUDPA). The Borough is required to deposit their funds in a depository which is protecting such funds pursuant to GUDPA. The New Jersey Governmental Unit Deposit Protection Act requires all banks doing business in the State of New Jersey to pledge collateral equal to at least 5% of the average amount of its public deposits and 100% of the average amount of its public funds in excess of the lesser of 75% of its capital funds or \$200 million for all deposits not covered by the FDIC or NCUSIF.

NOTE 3 CASH DEPOSITS AND INVESTMENTS (Continued)

A. <u>Cash Deposits</u> (Continued)

Bank balances are insured up to \$250,000 in the aggregate by the FDIC for each bank. NCUSIF insures credit union accounts up to \$250,000 in the aggregate for each financial institution. SIPC replaces cash claims up to a maximum of \$250,000 for each failed brokerage firm. At December 31, 2020 and 2019, the book value of the Borough's deposits were \$18,120,669 and \$15,808,139 and bank and brokerage firm balances of the Borough's deposits amounted to \$18,515,873 and \$16,234,477, respectively. The Borough's deposits which are displayed on the various fund balance sheets as "cash" are categorized as:

| | | Bank B | | | |
|------------------------------|---------|-------------|----|-------------|--|
| Depository Account | | <u>2020</u> | | <u>2019</u> | |
| Insured | \$ | 17,627,051 | \$ | 15,350,375 | |
| Uninsured and Collateralized | <u></u> | 888,822 | | 884,102 | |
| | \$ | 18,515,873 | \$ | 16,234,477 | |

<u>Custodial Credit Risk – Deposits</u> – Custodial credit risk is the risk that in the event of a bank failure, the government's deposits may not be returned to it. The Borough does not have a formal policy for custodial credit risk. As of December 31, 2020 and 2019, the Borough's bank balances of \$888,822 and \$884,102 were exposed to custodial credit risk as follows:

| | <u> 2020</u> | <u> 2019</u> |
|---|---------------|---------------|
| Uninsured and Collateralized: | | |
| Collateral held by pledging financial institution's trust | | |
| department not in the Borough's name | \$ 888,822 | \$ 884,102 |

B. Investments

The Borough is permitted to invest public funds in accordance with the types of securities authorized by N.J.S.A. 40A:5-15.1. Investments include bonds or other obligations of the United States or obligations guaranteed by the United States of America, Government Money Market Mutual Funds, any obligation that a federal agency or a federal instrumentality has issued in accordance with an act of Congress, which security has a maturity date not greater than 397 days from the date of purchase, provided that such obligations bear a fixed rate of interest not dependent on any index or other external factor; bonds or other obligations of the Borough or bonds or other obligations of the school districts which are a part of the Borough or school districts located within the Borough, Bonds or other obligations, having a maturity date of not more than 397 days from the date of purchase, issued by New Jersey school district, municipalities, counties, and entities subject to the "Local Authorities Fiscal Control Law," (C.40A:5A-1 et seq.); Other bonds or obligations having a maturity date not more than 397 days from the date of purchase may be approved by the Division of Investments in the Department of the Treasury for investment by local units; Local Government investment pools, deposits with the State of New Jersey Cash Management Fund established pursuant to section 1 of P.L. 1977, c.281 (C.52:18A-90.4); and agreements for the repurchase of fully collateralized securities, if transacted in accordance with NJSA 40A:5-15.1 (8a-8e).

NOTE 3 CASH DEPOSITS AND INVESTMENTS (Continued)

B. Investments (Continued)

As of December 31, 2020 and 2019 the Borough had no outstanding investments.

Interest earned in the General Capital Fund, Animal Control Fund and certain Other Trust Funds are assigned to the Current Fund in accordance with the regulatory basis of accounting. Interest earned in the Water Utility Capital Fund is assigned to the Water Utility Operating Fund in accordance with the regulatory basis of accounting.

NOTE 4 TAXES AND UTILITY CHARGES AND FEES RECEIVABLE

Receivables at December 31, 2020 consisted of the following:

| <u>2020</u> | <u>Cu</u> | <u>rrent</u> | Water <u>Utility</u> | <u>Total</u> |
|---------------------------------|-----------|--------------|-------------------------|-------------------------|
| Property Taxes Utility Rents | \$ | 195,518 | 64,391 | \$ 195,518 64,391 |
| | \$ | 195,518 \$ | 64,391 | \$ 259,909 |

In 2020, the Borough collected \$360,959 and \$37,773 from delinquent taxes and utility charges and fees, which represented 99% and 100% of the delinquent tax and water charges receivable at December 31, 2019.

Receivables at December 31, 2019 consisted of the following:

| <u>2019</u> | | Current | Water <u>Utility</u> | Total |
|---------------------------------|-----------|---------|-------------------------|-------------------------|
| Property Taxes Utility Rents | \$ | 361,179 | \$ 37,773 | \$ 361,179 37,773 |
| | <u>\$</u> | 361,179 | \$ 37,773 | \$ 398,952 |

In 2019, the Borough collected \$286,320 and \$41,205 from delinquent taxes and utility charges and fees, which represented 99% and 40% of the delinquent tax and water charges receivable at December 31, 2018. The receivable balance and corresponding reserve of water charges in the amount of \$61,732 was subsequently cancelled. In addition, the Borough collected \$2,964 for 2018 tax adjustments realized in 2019.

NOTE 5 DUE TO/FROM OTHER FUNDS

As of December 31, interfund receivables and payables that resulted from various interfund transactions were as follows:

| | <u>2020</u> | | | | <u>2019</u> | | | |
|------------------------------|-------------|---------|-------------|---------|-------------|---------|------------|------------|
| | Due from | | Due to | | Due from | | Due to | |
| | Other Funds | | Other Funds | | Other Funds | | <u>O</u> 1 | ther Funds |
| Current Fund | \$ | 134,035 | \$ | 418,917 | \$ | 142,060 | \$ | 343 |
| Trust Funds | | | | | | | | |
| Animal Control | | | | 29 | | 15 | | |
| Park and Ride Contingency | | | | 4,006 | | | | 4,006 |
| Other Trust | | 4,006 | | 135,728 | | 4,006 | | 128,951 |
| Unemployment Insurance Trust | | 2,436 | | | | 2,388 | | 43 |
| Self-Insurance Trust Fund | | | | 101 | | | | 147 |
| Municipal Open Space | | 14,735 | | 120,900 | | 328 | | 33,500 |
| General Capital Fund | | 525,013 | | | | 33,550 | | 15,357 |
| Water Utility Operating Fund | | | | 5,075 | | 17 | | |
| Water Utility Capital Fund | | 4,531 | | _ | | _ | | 17 |
| Total | \$ | 684,756 | \$ | 684,756 | \$ | 182,364 | \$ | 182,364 |

The above balances are the result of revenue received in one fund which are due to another and expenditures being paid by one fund on behalf of another.

The Borough expects all interfund balances to be liquidated within one year.

NOTE 6 FUND BALANCES APPROPRIATED

Under the regulatory basis of accounting, fund balances in the Current Fund and Water Utility Operating Fund are comprised of cash surplus (fund balance) and non-cash surplus (fund balance). All or part of cash surplus as of December 31 may be anticipated in the subsequent year's budget. The non-cash surplus portion of fund balance may be utilized in the subsequent year's budget with the prior written consent of the Director of the Division of Local Government Services if certain guidelines are met as to its availability. Fund balances at December 31, which were appropriated and included as anticipated revenue in their own respective fund's budget for the succeeding year were as follows:

| | 2020 | | | | 20 | 019 | | |
|-----------------------------|-----------|-------------|----|-------------|---------------------|-------------|----|-------------|
| | | Fund | | Utilized | | Fund | | Utilized |
| | | Balance | in | Subsequent | | Balance | in | Subsequent |
| | De | ecember 31, | Yε | ar's Budget | $\overline{\Gamma}$ | ecember 31, | Υe | ar's Budget |
| Current Fund | | | | | | | | |
| Cash Surplus | \$ | 7,453,810 | \$ | 1,525,102 | \$ | 6,912,503 | \$ | 1,261,311 |
| Non-Cash Surplus | | 60,366 | | - | _ | 70,161 | | |
| | | | | | | | | |
| | \$ | 7,514,176 | \$ | 1,525,102 | <u>\$</u> | 6,982,664 | \$ | 1,261,311 |
| | | | | | | | | |
| Water Utility Operating Fun | d | | | | | | | |
| Cash Surplus | \$ | 1,677,759 | \$ | | <u>\$</u> | 1,318,492 | \$ | |
| | | | | | | | | |
| | \$ | 1,677,759 | \$ | _ | \$ | 1,318,492 | \$ | |
| | <u>\$</u> | 1,677,759 | \$ | _ | \$ | 1,318,492 | \$ | |

NOTE 7 FIXED ASSETS

A. General Fixed Assets

The following is a summary of changes in the general fixed assets account group for the years ended December 31, 2020 and 2019.

| | Balance | | | Balance, |
|--|---|----------------------|-----------------------|---|
| | January 1, | | | December 31, |
| | 2020 | Additions | Reductions | <u> 2020</u> |
| 2020 | | | | |
| Land | \$ 8,604,989 | | \$ 96,389 | \$ 8,508,600 |
| Buildings and Building Improvements | 4,882,250 | \$ 529,770 | • | 5,412,020 |
| Machinery and Equipment | 7,073,793 | 531,916 | 304,500 | 7,301,209 |
| 7 1 1 | | | | |
| | \$ 20,561,032 | \$ 1,061,686 | \$ 400,889 | \$ 21,221,829 |
| | Ψ 20,301,032 | Ψ 1,001,000 | Ψ 100,009 | Ψ 21,221,025 |
| | | | | |
| | Ralance | | | Ralance |
| | Balance | | | Balance, |
| | January 1, | A 1.152 | D 1 4 | December 31, |
| | | Additions | Reductions | • |
| <u>2019</u> | January 1, <u>2019</u> | | Reductions | December 31, 2019 |
| Land | January 1, <u>2019</u> \$ 8,558,600 | \$ 46,389 | Reductions | December 31, 2019 \$ 8,604,989 |
| | January 1, <u>2019</u> | | Reductions | December 31, 2019 |
| Land | January 1, <u>2019</u> \$ 8,558,600 | \$ 46,389 | Reductions \$ 290,964 | December 31, 2019 \$ 8,604,989 |
| Land Buildings and Building Improvements | January 1, 2019 \$ 8,558,600 4,729,780 | \$ 46,389 152,470 | | December 31, 2019 \$ 8,604,989 4,882,250 |
| Land Buildings and Building Improvements | January 1, 2019 \$ 8,558,600 4,729,780 | \$ 46,389 152,470 | | December 31, 2019 \$ 8,604,989 4,882,250 |

NOTE 7 FIXED ASSETS (Continued)

B. Water Utility Fund Fixed Assets

The following is a summary of changes in the Water Utility Fund fixed assets for the years ended December 31, 2020 and 2019.

| | Balance | | | Balance, |
|--|---------------------------|------------------------|--------------------|---------------------------|
| | January 1, | | | December 31, |
| | 2020 | Additions | Adjustments | <u>2020</u> |
| 2020 | | | | |
| Fixed Capital | | | | |
| System and System Improvements | \$ 3,298,779 | \$ 51,473 | | \$ 3,350,252 |
| Tanks, Pumping Station Structures | 3,033,192 | 22,013 | | 3,055,205 |
| Vehicles and Equipment | 2,664,625 | 166,913 | | 2,831,538 |
| | | | | |
| | \$ 8,996,596 | \$ 240,399 | \$ | \$ 9,236,995 |
| | D 1 | | | D 1 |
| | Balance | | | Balance, |
| | January 1, | | | December 31, |
| | <u>2019</u> | <u>Additions</u> | <u>Adjustments</u> | <u>2019</u> |
| <u>2019</u> | | | | |
| | | | | |
| Fixed Capital | | | | |
| Fixed Capital System and System Improvements | \$ 3,298,410 | \$ 369 | | \$ 3,298,779 |
| System and System Improvements Tanks, Pumping Station Structures | \$ 3,298,410 3,033,192 | \$ 369 | | \$ 3,298,779 3,033,192 |
| System and System Improvements | , , | \$ 369 <u>8,310</u> | | |
| System and System Improvements Tanks, Pumping Station Structures | 3,033,192 | · | \$ - | 3,033,192 |

NOTE 8 MUNICIPAL DEBT

The Local Bond Law governs the issuance of bonds and notes used to finance capital expenditures. General obligation bonds have been issued for both general capital and utility capital fund projects. All bonds are retired in serial installments within the statutory period of usefulness. Bonds issued by the Borough are general obligation bonds, backed by the full faith and credit of the Borough. Bond anticipation notes, which are issued to temporarily finance capital projects and acquisitions or other purposes permitted by the Local Bond Law, must be paid off within ten years and four months or retired by the issuance of bonds.

The Borough's debt is summarized as follows:

| | | <u> 2020</u> | <u> 2019</u> |
|--|-----|--------------|------------------|
| Issued | | | |
| General | | | |
| Bonds, Loans and Notes | .\$ | 9,586,762 | \$ 8,548,648 |
| Water Utility | | | |
| Bonds, Notes and Loans | | 2,019,165 | 1,816,368 |
| Total Issued | | 11,605,927 | 10,365,016 |
| Less Funds Temporarily Held to Pay Bonds and Notes | | 38,544 | 90,885 |
| Net Debt Issued | | 11,567,383 | 10,274,131 |
| Authorized But Not Issued | | | |
| General | | | |
| Bonds and Notes | | 42,520 | 72,625 |
| Water Utility | | | |
| Bonds and Notes | | 418 | 871 |
| Net Bonds and Notes Issued and Authorized | | | |
| But Not Issued | \$ | 11,610,321 | \$ 10,347,627 |

NOTE 8 MUNICIPAL DEBT (Continued)

Statutory Net Debt

The statement of debt condition that follows is extracted from the Borough's Annual Debt Statement and indicates a statutory net debt of .57% and .52% at December 31, 2020 and 2019, respectively.

| 2020 | | Gross Debt | | <u>Deductions</u> | | Net Debt |
|----------------------|-----------|------------|-----------|-------------------|-----------|-----------|
| 2020 General Debt | \$ | 9,629,282 | \$ | 34,536 | \$ | 9,594,746 |
| School Debt | | 1,250,000 | | 1,250,000 | | |
| Water Utility Debt | | 2,019,583 | | 2,019,583 | | - |
| Total | <u>\$</u> | 12,898,865 | <u>\$</u> | 3,304,119 | <u>\$</u> | 9,594,746 |
| 2010 | | Gross Debt | | <u>Deductions</u> | | Net Debt |
| 2019 General Debt | \$ | 8,621,273 | \$ | 86,877 | \$ | 8,534,396 |
| School Debt | | 1,870,000 | | 1,870,000 | | |
| Water Utility Debt | | 1,817,239 | | 1,817,239 | | <u>-</u> |
| Total | \$ | 12,308,512 | \$ | 3,774,116 | \$ | 8,534,396 |

Statutory Borrowing Power

The Borough's remaining borrowing power under N.J.S. 40A:2-6, as amended, at December 31, was as follows:

| | <u>2020</u> | <u>2019</u> |
|---|-------------------------------|-------------------------------|
| 3-1/2% of Equalized Valuation Basis (Municipal) Less: Net Debt | \$ 59,295,837 9,594,746 | \$ 57,895,975 8,534,396 |
| Remaining Borrowing Power | \$ 49,701,091 | \$ 49,361,579 |

NOTE 8 MUNICIPAL DEBT (Continued)

A. Long-Term Debt

The Borough's long-term debt consisted of the following at December 31:

General Obligation Bonds

The Borough levies ad valorem taxes to pay debt service on general obligation bonds. General obligation bonds outstanding at December 31 are as follows:

| | <u>2020</u> | <u>2019</u> |
|--|-----------------|-----------------|
| \$8,127,000, 2008 Bonds, due in an annual installment of \$802,000 | | |
| due April, 2020, interest at 3.50% | | \$ 802,000 |
| \$4,508,000, 2014 Bonds, due in annual installments of \$415,000 to \$420,000 through November, 2026, interest at 2.00% to 2.50% | \$ 2,518,000 | 2,933,000 |
| \$6,978,000, 2020 Bonds, due in annual installments of \$578,000 to \$850,000 | (078 000 | |
| through July, 2030, interest at 0.05% to 2.00% | 6,978,000 | |
| | \$ 9,496,000 | \$ 3,735,000 |

General Intergovernmental Loans Payable

The Borough has entered into a loan agreement with the New Jersey Department of Environmental Protection and Energy for the financing relating to the Borough sanitary sewer infiltration and inflow reduction improvements. The Borough levies ad valorem taxes to pay debt service on general intergovernmental loans issued. General intergovernmental loans outstanding at December 31 are as follows:

| | <u>2020</u> | <u>2</u> | 019 |
|--|--------------|----------|---------|
| \$86,874, 2011 Fund Loan due in Semi-annual installments of \$1,589 to \$3,178 through August 2029, interest free | \$ 40,792 | \$ | 45,559 |
| \$86,874, 2011 Trust Loan due in Annual installments of \$996 to \$6,368 through August 2030, interest at 3.28% to 4.51% | 49,970 | | 54,476 |
| ragust 2000, interest at 3.2070 to 4.5170 | \$ 90,762 | \$ | 100,035 |

NOTE 8 MUNICIPAL DEBT (Continued)

A. Long-Term Debt (Continued)

Water Utility Bonds

The Borough pledges revenue from operations to pay debt service on Water Utility bonds issued. The Water Utility bonds outstanding at December 31 are as follows:

| | <u>2020</u> | <u>2019</u> |
|---|-------------|-------------|
| \$1,144,000, 2008 Bonds, due in an annual installment of \$114,000 due April, 2020, interest at 3.50% | | \$ 114,000 |
| \$564,000, 2014 Bonds, due in annual installments of \$45,000 to \$60,000 through November, 2026, interest at 2.00% to 2.50% \$ | 359,000 | 404,000 |
| \$1,017,000, 2020 Bonds, due in annual installments of \$100,000 to \$105,000 through July, 2030, interest at 0.05% to 2.00% | 1,017,000 | |
| <u>\$</u> | 1,376,000 | \$ 518,000 |

Water Utility Intergovernmental Loans Payable

The Borough has entered into a loan agreement with the New Jersey Environmental Infrastructure Trust for the financing relating to the water storage tank booster pump and water main construction projects. The Borough pledges revenue from operations to pay debt service on utility intergovernmental loans issued. Water utility intergovernmental loans outstanding at December 31 are as follows:

| | <u>2020</u> | <u>2019</u> |
|--|---------------|---------------|
| \$566,508, 2010 Fund Loan due in Semi-annual installments of \$9,939 to \$19,877 through August 2030, interest free | \$ 298,165 | \$ 327,981 |
| \$545,000, 2010 Trust Loan due in Annual installments of \$25,000 to \$45,000 through August 2030, interest at 5.00% | 345,000 | 370,000 |
| | \$ 643,165 | \$ 697,981 |

NOTE 8 MUNICIPAL DEBT (Continued)

A. Long-Term Debt (Continued)

The Borough's principal and interest for long-term debt issued and outstanding as of December 31, 2020 is as follows:

| Calendar | | General 1 | Bon | <u>ds</u> | | Genera | ıl Lo | oans | Water Uti | lity | Bonds | | Water Uti | lity | Loans | |
|-------------|----|-----------|-----|-----------|----|---------------------|-------|-----------------|-----------------|------|-----------------|----|-----------|------|-----------------|------------------|
| <u>Year</u> | | Principal | | Interest | | Principal Principal | | <u>Interest</u> | Principal | | <u>Interest</u> | | Principal | | <u>Interest</u> | <u>Total</u> |
| | | | | | | | | | | | | | | | | |
| 2021 | \$ | 1,270,000 | \$ | 125,860 | \$ | 9,421 | \$ | 2,042 | \$ 160,000 | \$ | 19,115 | \$ | 54,817 | \$ | 17,250 | \$ 1,658,505 |
| 2022 | | 1,170,000 | | 116,835 | | 9,584 | | 1,879 | 160,000 | | 17,865 | | 59,817 | | 16,000 | 1,551,980 |
| 2023 | | 1,145,000 | | 108,260 | | 9,760 | | 1,703 | 160,000 | | 16,615 | | 59,817 | | 14,500 | 1,515,655 |
| 2024 | | 1,145,000 | | 99,498 | | 9,951 | | 1,511 | 160,000 | | 15,365 | | 59,817 | | 13,000 | 1,504,142 |
| 2025 | | 1,145,000 | | 88,635 | | 10,159 | | 1,304 | 160,000 | | 13,815 | | 64,817 | | 11,500 | 1,495,230 |
| 2026-2030 | _ | 3,621,000 | | 192,625 | _ | 41,887 | _ | 2,889 | 576,000 | _ | 32,075 | _ | 344,080 | | 30,500 | 4,841,056 |
| | \$ | 9,496,000 | \$ | 731,713 | \$ | 90,762 | \$ | 11,328 | \$ 1,376,000 | \$ | 114,850 | \$ | 643,165 | \$ | 102,750 | \$ 12,566,568 |

Changes in Long-Term Municipal Debt

The Borough's long-term capital debt activity for the years ended December 31, 2020 and 2019 were as follows:

| | Balance, | | | Balance, | Due |
|--------------------------------|--------------|------------------|--------------|--------------|--------------|
| | January 1, | | | December 31, | Within |
| | <u>2020</u> | Additions | Reductions | <u>2020</u> | One Year |
| General Capital Fund | | | | | |
| Bonds Payable | \$ 3,735,000 | \$ 6,978,000 | \$ 1,217,000 | \$ 9,496,000 | \$ 1,270,000 |
| Intergovernmental Loans | 100,035 | | 9,273 | 90,762 | 9,421 |
| | | | | | |
| General Capital Fund Long-Term | | | | | |
| Liabilities | \$ 3,835,035 | \$ 6,978,000 | \$ 1,226,273 | \$ 9,586,762 | \$ 1,279,421 |
| | | | | | |
| Water Utility Capital Fund | | | | | |
| Bonds Payable | \$ 518,000 | \$ 1,017,000 | \$ 159,000 | \$ 1,376,000 | \$ 160,000 |
| Intergovernmental Loans | 697,981 | | 54,816 | 643,165 | 54,817 |
| | | | | | |
| Water Utility Capital Fund | | | | | |
| Long-Term Liabilities | \$ 1,215,981 | \$ 1,017,000 | \$ 213,816 | \$ 2,019,165 | \$ 214,817 |
| | | | | | |

NOTE 8 MUNICIPAL DEBT (Continued)

A. Long-Term Debt (Continued)

Changes in Long-Term Municipal Debt (Continued)

| | Balance, January 1, | | | Balance, December 31, | Due Within |
|---|------------------------|------------------|--------------|--------------------------|---------------|
| | <u>2019</u> | <u>Additions</u> | Reductions | <u>2019</u> | One Year |
| General Capital Fund | | | | | |
| Bonds Payable | \$ 4,935,000 | | \$ 1,200,000 | \$ 3,735,000 | \$ 1,217,000 |
| Intergovernmental Loans | 109,175 | - | 9,140 | 100,035 | 9,273 |
| | | | | | |
| General Capital Fund Long-Term Liabilities | \$ 5,044,175 | \$ - | \$ 1,209,140 | \$ 3,835,035 | \$ 1,226,273 |
| Water Utility Capital Fund | | | | | |
| Bonds Payable | \$ 668,000 | | \$ 150,000 | \$ 518,000 | \$ 159,000 |
| Intergovernmental Loans | 752,797 | _ | 54,816 | 697,981 | 54,817 |
| mergo verminentar Douns | | | <u></u> | | 54,017 |
| Water Utility Capital Fund | | | | | |
| Long-Term Liabilities | \$ 1,420,797 | \$ - | \$ 204,816 | \$ 1,215,981 | \$ 213,817 |
| 5 | <u> </u> | · | · | , , ,,- | |

B. Short-Term Debt

The Borough's short-term debt activity for the years ended December 31, 2020 and 2019 was as follows:

Bond Anticipation Notes

| | | | Balance | | | Balance, |
|--|------------|-------------|--------------|--|--------------|--------------|
| | Rate | Maturity | January 1, | Renewed/ | Retired/ | December 31, |
| | <u>(%)</u> | <u>Date</u> | <u>2020</u> | <u>Issued</u> | Redeemed | <u>2020</u> |
| General Capital Fund | | | | | | |
| Various Public Improvements & Acquisitions | 2.00% | 7/24/2020 | \$ 4,713,613 | <u>\$</u> - | \$ 4,713,613 | <u>\$</u> |
| Total General Capital Fund | | | \$ 4,713,613 | <u> - </u> | \$ 4,713,613 | \$ - |
| Water Utility Capital Fund | | | | | | |
| Various Public Improvements & Acquisitions | 2.00% | 7/24/2020 | \$ 600,387 | <u>\$</u> | \$ 600,387 | \$ - |
| Total Water Capital Fund | | | \$ 600,387 | <u>\$</u> | \$ 600,387 | \$ - |

NOTE 8 MUNICIPAL DEBT (Continued)

B. Short-Term Debt (Continued)

Bond Anticipation Notes

| General Capital Fund | Rate (%) | Maturity <u>Date</u> | , | Balance January 1, 2019 | | Renewed/ <u>Issued</u> |] | Retired/ Redeemed | De | Balance, ecember 31, 2019 |
|--|-------------|-------------------------|-----------|-------------------------------|-----------|---------------------------|-----------|----------------------|-----------|---------------------------|
| Various Public Improvements & Acquisitions | 2.00% | 7/24/2020 | \$ | 3,359,688 | <u>\$</u> | 4,713,613 | \$ | 3,359,688 | \$ | 4,713,613 |
| Total General Capital Fund | | | <u>\$</u> | 3,359,688 | <u>\$</u> | 4,713,613 | <u>\$</u> | 3,359,688 | <u>\$</u> | 4,713,613 |
| Water Utility Capital Fund | | | | | | | | | | |
| Various Public Improvements & Acquisitions | 2.00% | 7/24/2020 | \$ | 397,463 | <u>\$</u> | 600,387 | <u>\$</u> | 397,463 | \$ | 600,387 |
| Total Water Capital Fund | | | \$ | 397,463 | <u>\$</u> | 600,387 | <u>\$</u> | 397,463 | <u>\$</u> | 600,387 |

The purpose of these short-term borrowings was to provide resources for capital construction, acquisitions or improvement projects and other purposes permitted by State Local Bond Law NJSA 40A:2 et. seq. The amounts issued for general governmental activities are accounted for in the General Capital Fund. The amounts issued for the water utility activities are accounted for in the Water Utility Capital Fund.

NOTE 8 MUNICIPAL DEBT (Continued)

B. Short-Term Debt (Continued)

Bond Anticipation Notes (Continued)

State law requires that notes are to be issued for a period not exceeding one year and may be renewed from time to time for additional periods, none of which shall exceed one year. All bond anticipation notes, including renewals, shall mature and be paid not later than the first day of the fifth month following the close of the tenth fiscal year following the date of the original notes. In addition any note renewed beyond the third anniversary date of the original note, requires one legally payable installment to be paid.

NOTE 9 CONSTRUCTION AND OTHER SIGNIFICANT COMMITMENTS

As of December 31, the Borough had the following commitments with respect to unfinished capital projects and other significant commitments:

| | Capital Project/Purpose | nstruction / Other ommitment | Estimated Date of Completion |
|-------------|---------------------------------|------------------------------------|------------------------------|
| <u>2020</u> | | | |
| | Dump Truck with Plow/Salter | \$ 95,511 | 2021 |
| | Single Axle Dump Truck | 111,238 | 2021 |
| | Tow Behind Generator | 43,989 | 2021 |
| | Public Safety Radio Equipment | 1,131,732 | 2021 |
| <u>2019</u> | | | |
| | DPW Lighting | \$ 28,730 | 2020 |
| | Maple Avenue, Section 2 Project | 18,990 | 2020 |
| | Fire Engine with Equipment | 350,270 | 2020 |
| | Fire Department Radio's | 39,969 | 2020 |

NOTE 10 OTHER LONG-TERM LIABILITIES

A. Compensated Absences

Under the existing policies and labor agreements of the Borough, employees are allowed to accumulate (with certain restrictions) unused vacation benefits, personal and sick leave over the life of their working careers and to redeem such unused leave time in cash (with certain limitations) upon death, retirement or by extended absence immediately preceding retirement.

It is estimated that the current cost of such unpaid compensation and salary related payments would approximate \$873,388 and \$732,319 at December 31, 2020 and 2019, respectively. These amounts which is are considered material to the financial statements, are not reported either as an expenditure or liability.

As of December 31, 2020 and 2019, the Borough has reserved in the Other Trust Fund \$150,378 and \$150,000, respectively to fund compensated absences in accordance with NJSA 40A:4-39.

NOTE 10 OTHER LONG-TERM LIABILITIES (Continued)

Changes in Other Long-Term Liabilities

Under the regulatory basis of accounting, certain other long-term liabilities which may be considered material to the financial statements are not reported either as an expenditure or a liability. However, under the regulatory basis of accounting, these other long-term liabilities and related information are required to be disclosed in the notes to the financial statements in conformity with the disclosure requirements of the Governmental Accounting Standards Board.

The Borough's changes in other long-term liabilities for the years ended December 31, 2020 and 2019 were as follows:

| | Balance, January 1, 2020 | Additions Reductions | Balance, December 31, 2020 | Due Within <u>One Year</u> |
|--|---------------------------------------|---------------------------------------|----------------------------------|----------------------------------|
| <u>2020</u> | | | | |
| Compensated Absences Net Pension Liability | \$ 732,319 | \$ 141,069 | \$ 873,388 | |
| PERS PFRS | 6,564,604 5,769,451 | \$ 1,625,892 | 4,938,712 6,529,253 | |
| Total Other Long-Term Liabilities | \$ 13,066,374 | \$ 900,871 \$ 1,625,892 | \$ 12,341,353 | \$ - |
| <u>2019</u> | Balance, January 1, <u>2019</u> | Additions Reductions | Balance, December 31, 2019 | Due Within <u>One Year</u> |
| Compensated Absences Net Pension Liability | \$ 625,754 | \$ 106,565 | \$ 732,319 | |
| PERS PFRS | 7,373,985 7,911,949 | \$ 809,381 - 2,142,498 | 6,564,604 5,769,451 | |
| Total Other Long-Term Liabilities | \$ 15,911,688 | <u>\$ 106,565</u> <u>\$ 2,951,879</u> | \$ 13,066,374 | \$ - |

NOTE 11 EMPLOYEE RETIREMENT SYSTEMS

The State of New Jersey sponsors and administers the following contributory defined benefit public employee retirement systems (retirement systems) covering substantially all state and local government employees which includes those Borough employees who are eligible for pension coverage.

Police and Firemen's Retirement System (PFRS) – established in July 1944, under the provisions of N.J.S.A. 43:16A to provide coverage to substantially all full time county and municipal police or firemen and State firemen appointed after December 31, 1944. Membership is mandatory for such employees. PFRS is a cost-sharing multi-employer defined benefit pension plan with a special funding situation. For additional information about PFRS, please refer to the State Division of Pension and Benefits (Division's) Comprehensive Annual Financial Report (CAFR) which can be found at www.state.nj.us/treasury/pensions.

The vesting and benefit provisions are set by N.J.S.A. 43:16A. PFRS provides retirement benefits as well as death and disability benefits. All benefits vest after ten years of service, except disability benefits which vest after four years of service.

The following represents the membership tiers for PFRS:

| Tier | Definition |
|------|---|
| 1 | Members who were enrolled prior to May 22, 2010 |
| 2 | |
| 2 | Members who were eligible to enroll on or after May 22, 2010 and prior to June 28, 2011 |
| 3 | Members who were eligible to enroll on or after June 28, 2011 |

Service retirement benefits are available at age 55 and are generally determined to be 2% of final compensation for each year of creditable service, as defined, up to 30 years plus 1% for each year of service in excess of 30 years. Members may seek special retirement after achieving 25 years of creditable service, in which benefits would equal 65% (tier 1 and 2 members) and 60% (tier 3 members) of final compensation plus 1% for each year of creditable service over 25 years, but not to exceed 30 years. Members may elect deferred retirement benefits after achieving ten years of service, in which case, benefits would begin at age 55 equal to 2% of final compensation for each year of service.

Public Employees' Retirement System (PERS) – established in January 1955, under the provisions of N.J.S.A. 43:15A to provide coverage, to substantially all full-time employees of the State or any county, municipality, school district, or public agency provided the employee is not a member of another State-administered retirement system. Membership is mandatory for such employees. PERS is a cost-sharing multi-employer defined benefit pension plan. For additional information about PERS, please refer to the State Division of Pension and Benefits (Division's) Comprehensive Annual Financial Report (CAFR) which can be found at www.state.nj.us/treasury/pensions.

The vesting and benefit provisions are set by N.J.S.A. 43:15A. PERS provides retirement, death, and disability benefits. All benefits vest after ten years of service, except for medical benefits, which, if applicable, vest after 25 years of service or under the disability provisions of PERS.

The following represents the membership tiers for PERS:

| Tier | Definition |
|------|--|
| 1 | Members who were enrolled prior to July 1, 2007 |
| 2 | Members who were eligible to enroll on or after July 1, 2007 and prior to November 2, 2008 |
| 3 | Members who were eligible to enroll on or after November 2, 2008 and prior to May 22, 2010 |
| 4 | Members who were eligible to enroll on or after May 22, 2010 and prior to June 28, 2011 |
| 5 | Members who were eligible to enroll on or after June 28, 2011 |

NOTE 11 EMPLOYEE RETIREMENT SYSTEMS (Continued)

Public Employees' Retirement System (PERS) (Continued)

Service retirement benefits of 1/55th of final average salary for each year of service credit is available to tier 1 and 2 members upon reaching age 60 and to tier 3 members upon reaching age 62. Service retirement benefits of 1/60th of final average salary for each year of service credit is available to tier 4 members upon reaching age 62 and tier 5 members upon reaching age 65. Early retirement benefits are available to tier 1 and 2 members before reaching age 60, tier 3 and 4 members with 25 or more years of service credit before age 62, and tier 5 members with 30 or more years of service credit before age 65. Benefits are reduced by a fraction of a percent for each month that a member retires prior to the age at which member can receive full early retirement benefits in accordance with their respective tier. Tier 1 members can receive an unreduced benefit from age 55 to age 60 if they have a least 25 years of service. Deferred retirement is available to members who have at least ten years of service credit and have not reached the service retirement age for the respective tier.

The State of New Jersey sponsors and administers the following defined contribution public employee retirement program covering certain state and local government employees which include those Borough employees who are eligible for pension coverage.

Defined Contribution Retirement Program (DCRP) – established under the provisions of Chapter 92, P.L. 2007 and Chapter 103, P.L. 2008 to provide coverage to elected and certain appointed officials, effective July 1, 2007 and employees enrolled in PERS on or after July 1, 2007 who earn in excess of established annual maximum compensation limits (equivalent to annual maximum wage for social security deductions). This provision was extended by Chapter 1, P.L. 2010, effective May 21, 2010, to new employees (Tier 2) of the PFRS and new employees who would otherwise be eligible to participate in PERS and do not earn the minimum salary required or do not work the minimum required hours but earn a base salary of at least \$5,000 are eligible for participation in the DCRP. Membership is mandatory for such individuals with vesting occurring after one (1) year of membership. DCRP is a defined contribution pension plan.

Other Pension Funds

The state established and administers a Supplemental Annuity Collective Trust Fund (SACT) which is available to active members of the State-administered retirement systems to purchase annuities to supplement the guaranteed benefits provided by their retirement system. The state or local governmental employers do not appropriate funds to SACT.

The cost of living increase for PFRS and PERS are funded directly by each of the respective systems, but are currently suspended as a result of reform legislation.

According to state law, all obligations of each retirement system will be assumed by the State of New Jersey should any retirement system be terminated.

The State of New Jersey, Department of the Treasury, Division of Pensions and Benefits, issues publicly available financial reports that include the financial statements and required supplementary information of each of the above systems, funds, and trust. The financial reports may be accessed via the New Jersey, Division of Pensions and Benefits website at www.state.nj.us/treasury/pensions.

Measurement Focus and Basis of Accounting

The financial statements of the retirement systems are prepared in accordance with U.S. generally accepted accounting principles as applicable to governmental organizations. In doing so, the Division adheres to reporting requirements established by the Governmental Accounting Standards Board (GASB).

The accrual basis of accounting is used for measuring financial position and changes in net position of the pension trust funds. Under this method, contributions are recorded in the accounting period in which they are legally due from the employer or plan member, and deductions are recorded at the time the liabilities are due and payable in accordance with the terms of each plan. The accounts of the Division are organized and operated on the basis of funds. All funds are accounted for using an economic resources measurement focus.

NOTE 11 EMPLOYEE RETIREMENT SYSTEMS (Continued)

Investment Valuation

The Division of Investment, Department of the Treasury, State of New Jersey (Division of Investment) manages and invests certain assets of the retirement systems. Prudential retirement is the third-party administrator for the DCRP and provides record keeping, administrative services and investment options. Investment transactions are accounted for on a trade or investment date basis. Interest and dividend income is recorded on the accrual basis, with dividends accruing on the ex-dividend date. The net increase or decrease in the fair value of investments includes the net realized and unrealized gains or losses on investments.

The State of New Jersey, Department of the Treasury, Division of Investment, issues publicly available financial reports that include the financial statements of the State of New Jersey Cash Management Fund. The financial report may be obtained by writing to the State of New Jersey, Department of the Treasury, Division of Investment, P.O. Box 290, Trenton, New Jersey 08625-0290, or at www.state.nj/treasury/doinvest.

Collective Net Pension Liability

The collective net pension liability of the participating employers for local PERS at June 30, 2020 and 2019 is \$16.4 billion and \$18.1 billion, respectively, and the plan fiduciary net position as a percentage of the total pension liability is 58.32% and 56.27%, respectively. The collective net pension liability of the participating employers for local PFRS at June 30, 2020 and 2019 is \$14.9 billion and \$14.2 billion, respectively and the plan fiduciary net position as a percentage of total pension liability is 63.52% and 65.00%, respectively.

The total pension liabilities were determined based on actuarial valuations as of July 1, 2019 and 2018 which were rolled forward to June 30, 2020 and 2019, respectively.

Actuarial Methods and Assumptions

In the July 1, 2019 and 2018 PERS and PFRS actuarial valuations, the actuarial assumptions and methods used in these valuations were described in the Actuarial Assumptions and Methods section of the Actuary's report and are included here in this note to the financial statements. The pension systems selected economic and demographic assumptions and prescribed them for use for purposes of compliance with GASB Statement No. 68. The Actuary provided guidance with respect to these assumptions, and it is their belief that the assumptions represent reasonable expectations of anticipated plan experience.

Employer and Employee Pension Contributions

The contribution policy is set by laws of the State of New Jersey and contributions are required by active members and participating employers. Plan members and employer contributions may be amended by State of New Jersey legislation, with the amount of contributions by the State of New Jersey contingent upon the annual Appropriations Act. As defined, the various retirement systems require employee contributions for 2020 and 2019 based on 10.0% for PFRS, 7.50% for PERS and 5.50% for DCRP of employee's annual compensation.

For PFRS and PERS, which are cost sharing multi-employer defined benefit pension plans, employers' contributions are based on an actuarially determined amount, which includes the normal cost and unfunded accrued liability. In the DCRP, which is a defined contribution plan, member contributions are matched by a 3% employer contribution. All contributions made by the Borough for 2020, 2019 and 2018 were equal to the required contributions.

NOTE 11 EMPLOYEE RETIREMENT SYSTEMS (Continued)

Employer and Employee Pension Contributions (Contributions)

During the years ended December 31, 2020, 2019 and 2018, the Borough, was required to contribute for normal cost pension contributions, accrued liability pension contributions and non-contributory life insurance premiums the following amounts which equaled the required contributions for each respective year:

| Year Ended | | | | |
|-------------|---------------|---------------|----|-------------|
| December 31 | <u>PFRS</u> | <u>PERS</u> |] | <u>DCRP</u> |
| | | | | |
| 2020 | \$ 476,211 | \$ 354,384 | \$ | 11,114 |
| 2019 | 571,630 | 372,520 | | 11,541 |
| 2018 | 555,056 | 342,725 | | 1,261 |

In addition for the years ended December 31, 2020, 2019 and 2018 the Borough contributed for long-term disability insurance premiums (LTDI) \$901, \$1,041 and \$2,560, respectively for PERS.

Pension Liabilities, Pension Expense, and Deferred Outflows of Resources and Deferred Inflows of Resources Related to Pensions

The regulatory basis of accounting requires participating employers in PERS and PFRS to disclose in accordance with GASB Statement No. 68, *Accounting and Financial Reporting for Pensions, (GASB No.68)* their proportionate share of the collective net pension liability, collective deferred outflows of resources, collective deferred inflows of resources and collective pension expense excluding that attributable to employer-paid member contributions. The employer allocation percentages presented are based on the ratio of the contributions as an individual employer to total contributions to the PERS and PFRS during the fiscal years ended June 30, 2020 and 2019. Employer allocation percentages have been rounded for presentation purposes.

Public Employees Retirement System (PERS)

At December 31, 2020 and 2019, the Borough reported a liability of \$4,938,712 and \$6,564,604, respectively, for its proportionate share of the PERS net pension liability. The net pension liability was measured as of June 30, 2020 and 2019, respectively, and the total pension liability used to calculate the net pension liability was determined by an actuarial valuation as of July 1, 2019 and 2018, respectively. The Borough's proportionate share of the net pension liability was based on the ratio of the Borough's contributions to the pension plan relative to the total contributions of all participating governmental entities during the measurement period. As of the measurement date of June 30, 2020, the Borough's proportionate share was .03029 percent, which was a decrease of .00614 percent from its proportionate share measured as of June 30, 2019 of .03643 percent.

NOTE 11 EMPLOYEE RETIREMENT SYSTEMS (Continued)

Public Employees Retirement System (PERS) (Continued)

For the years ended December 31, 2020 and 2019, the pension system has determined the Borough's pension expense (benefit) to be \$(216,852) and \$221,257, respectively, for PERS based on the actuarial valuations which is less than the actual contributions reported in the Borough's financial statements of \$354,384 and \$372,520, respectively. At December 31, 2020 and 2019, the Borough's deferred outflows of resources and deferred inflows of resources related to PERS pension which are not reported on the Borough's financial statements are from the following sources:

| | 2020 | | 2019 | | | | |
|---|------|----------------------------------|----------------------------------|----|-----------------------------------|----|----------------------------------|
| | (| eferred Outflows Resources | Deferred Inflows Resources | (| Deferred Outflows Resources | | Deferred Inflows Resources |
| Difference Between Expected and | | | | | | | |
| Actual Experience | \$ | 89,926 | \$ 17,465 | \$ | 117,826 | \$ | 29,000 |
| Changes of Assumptions | | 160,217 | 2,067,885 | | 655,500 | | 2,278,553 |
| Net Difference Between Projected and Actual | | | | | | | |
| Earnings on Pension Plan Investments | | 168,809 | | | | | 103,625 |
| Changes in Proportion and Differences Between | | | | | | | • |
| Borough Contributions and Proportionate Share | | | | | | | |
| of Contributions | | 62,236 | 1,393,093 | | 161,122 | | 442,790 |
| Total | \$ | 481,188 | \$ 3,478,443 | \$ | 934,448 | \$ | 2,853,968 |

At December 31, 2020 the amounts reported as deferred outflows of resources and deferred inflows of resources related to PERS pension will be recognized in pension expense (benefit) as follows:

| Year | | |
|--------------|----|--------------|
| Ending | | |
| December 31, | | <u>Total</u> |
| | | |
| 2021 | \$ | (1,047,072) |
| 2022 | | (942,991) |
| 2023 | | (597,499) |
| 2024 | | (347,632) |
| 2025 | | (62,061) |
| Thereafter | | - |
| | Φ | (0.007.055) |
| | \$ | (2,997,255) |

NOTE 11 EMPLOYEE RETIREMENT SYSTEMS (Continued)

Public Employees Retirement System (PERS) (Continued)

Actuarial Assumptions

The Borough's total pension liability reported for the year ended December 31, 2020 was based on the June 30, 2020 measurement date as determined by an actuarial valuation as of July 1, 2019, which was rolled forward to June 30, 2020. The total pension liability reported for the year ended December 31, 2019 was based on the June 30, 2019 measurement date as determined by an actuarial valuation as of July 1, 2018, which was rolled forward to June 30, 2019. This actuarial valuation used the following actuarial assumptions, applied to all periods in the measurement date:

| PERS | 2020 and 2019 |
|---------------------------|---|
| Inflation Rate: | 2.75% |
| Wage | 3.25% |
| Salary Increases: | |
| Through 2026 | 2.00-6.00% Based on Years of Service |
| Thereafter | 3.00%-7.00% Based on Years of Service |
| Investment Rate of Return | 7.00% |
| Mortality Rate Table | Pub-2010 |

Assumptions for mortality improvements are based on Society of Actuaries Scale MP for 2020 and 2019.

The actuarial assumptions used in the July 1, 2019 and 2018 valuations were based on the results of an actuarial experience study for the period July 1, 2014 to June 30, 2018.

NOTE 11 EMPLOYEE RETIREMENT SYSTEMS (Continued)

Pension Liabilities, Pension Expense, and Deferred Outflows of Resources and Deferred Inflows of Resources Related to Pensions (Continued)

Public Employees Retirement System (PERS) (Continued)

Long-Term Expected Rate of Return

The long-term expected rate of return on pension plan investments was determined using a building-block method in which best-estimate ranges of expected future real rate of return (expected returns, net of pension plans investment expense and inflation) are developed for each major asset class. These ranges are combined to produce the long-term expected rate of return by weighting the expected future real rates of return by the target asset allocation percentage and by adding expected inflation. Best estimates of arithmetic real rates of return for each major asset class included in the pension plans' target asset allocation as of June 30, 2020 and 2019, as reported for the years ended December 31, 2020 and 2019, respectively, are summarized in the following table:

| | 2020 | | 2019 | | |
|---------------------------------|-------------------|--|--------------------------|--|--|
| Asset Class | Target Allocation | Long-Term Expected Real Rate of Return | Target <u>Allocation</u> | Long-Term Expected Real Rate of Return | |
| Risk Mitigation Strategies | 3.00% | 3.40% | 3.00% | 4.67% | |
| Cash Equivalents | 4.00% | 0.50% | 5.00% | 2.00% | |
| U.S. Treasuries | 5.00% | 1.94% | 5.00% | 2.68% | |
| Investment Grade Credit | 8.00% | 2.67% | 10.00% | 4.25% | |
| US Equity | 27.00% | 7.71% | 28.00% | 8.26% | |
| Non-US Developed Markets Equity | 13.50% | 8.57% | 12.50% | 9.00% | |
| Emerging Markets Equity | 5.50% | 10.23% | 6.50% | 11.37% | |
| High Yield | 2.00% | 5.95% | 2.00% | 5.37% | |
| Real Assets | 3.00% | 9.73% | 2.50% | 9.31% | |
| Private Credit | 8.00% | 7.59% | 6.00% | 7.92% | |
| Real Estate | 8.00% | 9.56% | 7.50% | 8.33% | |
| Private Equity | 13.00% | 11.42% | 12.00% | 10.85% | |

Discount Rate

The discount rate used to measure the total pension liabilities of the PERS plan was as follows:

| Calendar | | |
|-------------|------------------|----------------------|
| <u>Year</u> | Measurement Date | Discount Rate |
| 2020 | June 30, 2020 | 7.00% |
| 2019 | June 30, 2019 | 6.28% |

NOTE 11 EMPLOYEE RETIREMENT SYSTEMS (Continued)

Pension Liabilities, Pension Expense, and Deferred Outflows of Resources and Deferred Inflows of Resources Related to Pensions (Continued)

Public Employees Retirement System (PERS) (Continued)

Discount Rate (Continued)

The following table represents the crossover period, if applicable, for the PERS defined benefit plan:

| | <u>2020</u> | <u>2019</u> |
|-----------------------------------|----------------|-----------------------|
| Period of Projected Benefit | | |
| Payments for which the Following | | |
| Rates were Applied: | | |
| Long-Term Expected Rate of Return | All Periods | Through June 30, 2057 |
| | | |
| Municipal Bond Rate * | Not Applicable | From July 1, 2057 |
| | | and Thereafter |
| | | |

^{*} The municipal bond return rate used is 3.50% as of the measurement dates of June 30, 2019. The source is the Bond Buyer Go 20-Bond Municipal Bond Index, which includes tax-exempt general obligation municipal bonds with an average rating of AA/Aa or higher.

Sensitivity of Net Pension Liability

The following presents the Borough's proportionate share of the PERS net pension liability as of December 31, 2020 and 2019 calculated using the discount rate of 7.00% and 6.28%, respectively, as well as what the Borough's proportionate share of the PERS net pension liability would be if it were calculated using a discount rate that is 1-percentage-point lower 6.00% and 5.28%, respectively or 1-percentage-point higher 8.00% and 7.28%, respectively than the current rate:

| 2020 | 1% Decrease <u>(6.00%)</u> | Current Discount Rate (7.00%) | 1% Increase (8.00%) |
|--|----------------------------------|-------------------------------|---------------------------|
| Borough's Proportionate Share of the PERS Net Pension Liability | \$ 6,217,015 | \$ 4,938,712 | \$ 3,854,037 |
| <u>2019</u> | 1% Decrease (5.28%) | Current Discount Rate (6.28%) | 1% Increase (7.28%) |
| Borough's Proportionate Share of the PERS Net Pension Liability | \$ 8,292,162 | \$ 6,564,604 | \$ 5,108,892 |

The sensitivity analysis was based on the proportionate share of the Borough's net pension liability at December 31, 2020 and 2019. A sensitivity analysis specific to the Borough's net pension liability was not provided by the pension system.

NOTE 11 EMPLOYEE RETIREMENT SYSTEMS (Continued)

Pension Liabilities, Pension Expense, and Deferred Outflows of Resources and Deferred Inflows of Resources Related to Pensions

Public Employees Retirement System (PERS) (Continued)

Pension Plan Fiduciary Net Position

Detailed information about the PERS pension plan's fiduciary net position is available in the separately issued financial report from the State of New Jersey, Department of the Treasury, Division of Pension and Benefits. The financial report may be accessed via the New Jersey, Division of Pensions and Benefits, website at www.state.nj.us/treasury/pensions.

Police and Firemen's Retirement System (PFRS)

At December 31, 2020 and 2019, the Borough reported a liability of \$6,529,253 and \$5,769,451, respectively, for its proportionate share of the PFRS net pension liability. The net pension liability was measured as of June 30, 2020 and 2019, respectively, and the total pension liability used to calculate the net pension liability was determined by an actuarial valuation as of July 1, 2019 and 2018, respectively. The Borough's proportionate share of the net pension liability was based on the ratio of the Borough's contributions to the pension plan relative to the total contributions of all participating governmental entities during the measurement period. As of the measurement date of June 30, 2020, the Borough's proportionate share was .05053 percent, which was an increase of .00339 percent from its proportionate share measured as of June 30, 2019 of .04714 percent.

For the years ended December 31, 2020 and 2019, the pension system has determined the Borough pension expense to be \$126,589 and \$145,952, respectively, for PFRS based on the actuarial valuations which are less than the actual contributions reported in the Borough's financial statements of \$476,211 and \$571,630, respectively. At December 31, 2020 and 2019, the Borough's deferred outflows of resources and deferred inflows of resources related to PFRS pension which are not reported on the Borough's financial statements are from the following sources:

| | 2020 | | 2019 | | | | |
|---|------|--|----------------------------------|----|----------------------------------|----|----------------------------------|
| | | Deferred Outflows <u>Resources</u> | Deferred Inflows Resources | (| eferred Outflows Resources | | Deferred Inflows Resources |
| Difference Between Expected and | | | | | | | |
| Actual Experience | \$ | 65,826 | \$ 23,433 | \$ | 48,702 | \$ | 36,527 |
| Changes of Assumptions | | 16,431 | 1,750,454 | | 197,693 | | 1,864,634 |
| Net Difference Between Projected and Actual | | | | | | | |
| Earnings on Pension Plan Investments | | 382,841 | | | | | 78,174 |
| Changes in Proportion and Differences Between | | | | | | | |
| Borough Contributions and Proportionate Share | | | | | | | |
| of Contributions | - | 625,525 | 1,506,034 | | 333,240 | | 1,987,325 |
| Total | \$ | 1,090,623 | \$ 3,279,921 | \$ | 579,635 | \$ | 3,966,660 |

NOTE 11 EMPLOYEE RETIREMENT SYSTEMS (Continued)

Pension Liabilities, Pension Expense, and Deferred Outflows of Resources and Deferred Inflows of Resources Related to Pensions (Continued)

Police and Firemen's Retirement System (PFRS) (Continued)

At December 31, 2020 the amounts reported as deferred outflows of resources and deferred inflows of resources related to PFRS pension will be recognized in pension expense (benefit) as follows:

| Year | | |
|--------------|----|-------------|
| Ending | | |
| December 31, | | Total |
| 2021 | \$ | (568,608) |
| 2022 | 4 | (568,608) |
| 2023 | | (568,606) |
| 2024 | | (495,266) |
| 2025 | | 11,790 |
| Thereafter | | - |
| | \$ | (2,189,298) |

Actuarial Assumptions

The Borough's total pension liability reported for the year ended December 31, 2020 was based on the June 30, 2020 measurement date as determined by an actuarial valuation as of July 1, 2019, which was rolled forward to June 30, 2020. The total pension liability reported for the year ended December 31, 2019 was based on the June 30, 2019 measurement date as determined by an actuarial valuation as of July 1, 2018, which was rolled forward to June 30, 2019. This actuarial valuation used the following actuarial assumptions, applied to all periods in the measurement date:

| <u>PFRS</u> | 2020 and 2019 |
|----------------------------------|--|
| Inflation Rate: Price Wage | 2.75% 3.25% |
| Salary Increases: | |
| Through | All Future Years 3.25%-15.25% Based on Years of Service |
| Thereafter | Not Applicable |
| Investment Rate of Return | 7.00% |
| Mortality Rate Table | Pub - 2010 |

Assumptions for mortality improvements are based on Society of Actuaries Scale MP for 2020 and 2019.

The actuarial assumptions used in the July 1, 2019 and July 1, 2018 valuations were based on the results of an actuarial experience study for the period July 1, 2013 to June 30, 2018.

NOTE 11 EMPLOYEE RETIREMENT SYSTEMS (Continued)

Pension Liabilities, Pension Expense, and Deferred Outflows of Resources and Deferred Inflows of Resources Related to Pensions (Continued)

Police and Firemen's Retirement System (PFRS) (Continued)

Long-Term Expected Rate of Return

The long-term expected rate of return on pension plan investments was determined using a building-block method in which best-estimate ranges of expected future real rate of return (expected returns, net of pension plans investment expense and inflation) are developed for each major asset class. These ranges are combined to produce the long-term expected rate of return by weighting the expected future real rates of return by the target asset allocation percentage and by adding expected inflation. Best estimates of arithmetic real rates of return for each major asset class included in the pension plans' target asset allocation as of June 30, 2020 and 2019, as reported for the years ended December 31, 2020 and 2019, respectively, are summarized in the following table:

| | 2 | 020 | 2 | 2019 | | |
|---------------------------------|--------------------------|--|-------------------|--|--|--|
| Asset Class | Target <u>Allocation</u> | Long-Term Expected Real Rate of Return | Target Allocation | Long-Term Expected Real Rate of Return | | |
| Risk Mitigation Strategies | 3.00% | 3.40% | 3.00% | 4.67% | | |
| Cash Equivalents | 4.00% | 0.50% | 5.00% | 2.00% | | |
| U.S. Treasuries | 5.00% | 1.94% | 5.00% | 2.68% | | |
| Investment Grade Credit | 8.00% | 2.67% | 10.00% | 4.25% | | |
| US Equity | 27.00% | 7.71% | 28.00% | 8.26% | | |
| Non-US Developed Markets Equity | 13.50% | 8.57% | 12.50% | 9.00% | | |
| Emerging Markets Equity | 5.50% | 10.23% | 6.50% | 11.37% | | |
| High Yield | 2.00% | 5.95% | 2.00% | 5.37% | | |
| Real Assets | 3.00% | 9.73% | 2.50% | 9.31% | | |
| Private Credit | 8.00% | 7.59% | 6.00% | 7.92% | | |
| Real Estate | 8.00% | 9.56% | 7.50% | 8.33% | | |
| Private Equity | 13.00% | 11.42% | 12.00% | 10.85% | | |

Discount Rate

The discount rate used to measure the total pension liabilities of the PFRS plan was as follows:

Calendar

| <u>Year</u> | Measurement Date | Discount Rate |
|-------------|-------------------------|----------------------|
| 2020 | June 30, 2020 | 7.00% |
| 2019 | June 30, 2019 | 6.85% |

NOTE 11 EMPLOYEE RETIREMENT SYSTEMS (Continued)

Pension Liabilities, Pension Expense, and Deferred Outflows of Resources and Deferred Inflows of Resources Related to Pensions (Continued)

Police and Firemen's Retirement System (PFRS) (Continued)

Discount Rate (Continued)

The following table represents the crossover period, if applicable, for the PFRS defined benefit plan:

| | <u>2020</u> | <u>2019</u> |
|-----------------------------------|----------------|-----------------------|
| Period of Projected Benefit | | |
| Payments for which the Following | | |
| Rates were Applied: | | |
| Long-Term Expected Rate of Return | All Periods | Through June 30, 2076 |
| | | |
| Municipal Bond Rate * | Not Applicable | From July 1, 2076 |
| | | and Thereafter |

^{*} The municipal bond return rate used is 3.50% as of the measurement dates of June 30, 2019. The source is the Bond Buyer Go 20-Bond Municipal Bond Index, which includes tax-exempt general obligation municipal bonds with an average rating of AA/Aa or higher.

Sensitivity of Net Pension Liability

The following presents the Borough's proportionate share of the PFRS net pension liability as of December 31, 2020 and 2019 calculated using the discount rate of 7.00% and 6.85%, respectively, as well as what the Borough's proportionate share of the PFRS net pension liability would be if it were calculated using a discount rate that is 1-percentage-point lower 6.00% and 5.85%, respectively or 1-percentage-point higher 8.00% and 7.85%, respectively than the current rate:

| <u>2020</u> | 1% Decrease (6.00%) | Current Discount Rate (7.00%) | 1% Increase (8.00%) | |
|--|---------------------------|-------------------------------|---------------------------|--|
| Borough's Proportionate Share of the PFRS Net Pension Liability | \$ 8,682,563 | \$ 6,529,253 | \$ 4,740,765 | |
| <u>2019</u> | 1% Decrease (5.85%) | Current Discount Rate (6.85%) | 1% Increase (7.85%) | |
| Borough's Proportionate Share of the PFRS Net Pension Liability | \$ 7,798,195 | \$ 5,769,451 | \$ 4,090,373 | |

The sensitivity analysis was based on the proportionate share of the Borough's net pension liability at December 31, 2020 and 2019. A sensitivity analysis specific to the Borough's net pension liability was not provided by the pension system.

NOTE 11 EMPLOYEE RETIREMENT SYSTEMS (Continued)

Pension Liabilities, Pension Expense, and Deferred Outflows of Resources and Deferred Inflows of Resources Related to Pensions (Continued)

Police and Firemen's Retirement System (PFRS) (Continued)

Special Funding Situation – PFRS

Under N.J.S.A. 43:16A-15, the Borough is responsible for their own PFRS contributions based on actuarially determined amounts, except where legislation was passed which legally obligated the State to make contributions if certain circumstances occurred. The legislation which legally obligates the State is as follows: Chapter 8, P.L. 2000, Chapter 318, P.L. 2001, Chapter 86, P.L. 2001, Chapter 511, P.L. 1991, Chapter 109, P.L. 1979, Chapter 247, P.L. 1993 and Chapter 201, P.L. 2001. The amounts contributed on behalf of the Borough by the State under this legislation is considered to be a special funding situation as defined by GASB Statement No. 68 and the State is treated as a nonemployer contributing entity. Accordingly, the Borough's proportionate share percentage of the net pension liability, deferred outflows and inflows determined under GASB Statement No. 68 is zero percent and the State's proportionate share is 100% for PFRS under this legislation.

At December 31, 2020 and 2019, the State's proportionate share of the net pension liability attributable to the Borough for the PFRS special funding situation is \$1,013,310 and \$911,077, respectively. For the years ended December 31, 2020 and 2019, the pension system has determined the State's proportionate share of the pension expense attributable to the Borough for the PFRS special funding situation is \$114,838 and \$105,852, respectively, which are more than the actual contributions the State made on behalf of the Borough of \$77,974 and \$61,383, respectively. At December 31, 2020 (measurement date June 30, 2020) the State's share of the PFRS net pension liability attributable to the Borough was .05053 percent, which was an increase of .00339 percent from its proportionate share measured as of December 31, 2019 (measurement date June 30, 2019) of .04714 percent. The State's proportionate share attributable to the Borough was developed based on actual contributions made to PFRS allocated to employers based upon covered payroll. These on-behalf contributions have not been reported on the Borough's financial statements.

Pension Plan Fiduciary Net Position

Detailed information about the PFRS pension plan's fiduciary net position is available in the separately issued financial report from the State of New Jersey, Department of the Treasury, Division of Pension and Benefits. The financial reports may be accessed via the New Jersey, Division of Pensions and Benefits, website at www.state.nj.us/treasury/pensions.

NOTE 12 POST-RETIREMENT MEDICAL BENEFITS

The State of New Jersey sponsors and administers the post-retirement health benefit program plan for participating municipalities including the Borough.

Plan Description and Benefits Provided

The State of New Jersey sponsors and administers the following post-retirement health benefit program covering substantially all eligible local government employees from local participating employers.

NOTE 12 POST-RETIREMENT MEDICAL BENEFITS (Continued)

State Health Benefit Program Fund – Local Government Retired (the Plan) (including Prescription Drug Program Fund) – The Plan is a cost-sharing multiple-employer defined benefit other postemployment benefit (OPEB) plan with a special funding situation. It covers employees of local government employers that have adopted a resolution to participate in the Plan. The plan meets the definition of an equivalent arrangement as defined in paragraph 4 of GASB Statement No. 75, Accounting and Financial Reporting for the Postemployment Benefits Other Than Pensions (GASB Statement No. 75); therefore, assets are accumulated to pay associated benefits. For additional information about the Plan, please refer to the State of New Jersey (the State), Division of Pensions and Benefits' (the Division) Comprehensive Annual Financial Report (CAFR), which can be found at https://www.state.nj.us/treasury/pensions/financial-reports.shtml.

The Plan provides medical and prescription drug to retirees and their covered dependents of the employers. Under the provisions of Chapter 88, P.L. 1974 and Chapter 48, P.L. 1999, local government employers electing to provide postretirement medical coverage to their employees must file a resolution with the Division. Under Chapter 88, local employers elect to provide benefit coverage based on the eligibility rules and regulations promulgated by the State Health Benefits Commission. Chapter 48 allows local employers to establish their own age and service eligibility for employer paid health benefits coverage for retired employees. Under Chapter 48, the employer may assume the cost of postretirement medical coverage for employees and their dependents who: 1) retired on a disability pension; or 2) retires with 25 or more years of service credit in a State or locally administered retirement system and a period of service of up to 25 years with the employer at the time of retirement as established by the employer; or 3) retired and reached the age of 65 with 25 or more years of service credit in a State or locally administered retirement system and a period of service of up to 25 years with the employer at the time of retirement as established by the employer; or 4) retires and reached age 62 with at least 15 years of service with the employer. Further, the law provides that the employer paid obligations for retiree coverage may be determined by means of a collective negotiations agreement.

In accordance with Chapter 330, P.L. 1997, which is codified in N.J.S.A. 52:14-17.32i, the State provides medical and prescription coverage to local police officers and firefighters, who retire with 25 years of service or on a disability from an employer who does not provide postretirement medical coverage. Local employers were required to file a resolution with the Division in order for their employees to qualify for State-paid retiree health benefits coverage under Chapter 330. The State also provides funding for retiree health benefits to survivors of local police officers and firefighters who die in the line of duty under Chapter 271, P.L. 1989.

Pursuant to Chapter 78, P.L, 2011, future retirees eligible for postretirement medical coverage who have less than 20 years of creditable service on June 28, 2011 will be required to pay a percentage of the cost of their health care coverage in retirement provided they retire with 25 or more years of pension service credit. The percentage of the premium for which the retiree will be responsible will be determined based on the retiree's annual retirement benefit and level coverage.

The State of New Jersey, Department of the Treasury, Division of Pensions and Benefits, issues publicly available financial reports that include the financial statements and required supplementary information of the above Fund. The financial reports may be assessed via, the New Jersey, Division of Pensions and Benefits website at www.state.nj.us/treasury/pensions.

Measurement Focus and Basis of Accounting

The financial statements of the OPEB plan are prepared in accordance with U.S. generally accepted accounting principles as applicable to government organizations. In doing so, the Division adheres to reporting requirements established by the Governmental Accounting Standards Board (GASB).

The accrual basis of accounting is used for measuring financial position and changes in net position of the other postemployment benefit plan. Under this method, contributions are recorded in the accounting period in which they are legally due from the employer or plan member, and deductions are recorded at the time the liabilities are due and payable in accordance with the terms of each plan. The accounts of the Division are organized and operated on the basis of funds. All funds are accounted for using an economic resources measurement focus.

NOTE 12 POST-RETIREMENT MEDICAL BENEFITS (Continued)

Investment Valuation

Investments are reported at fair value. Investments that do not have an established market are reported at estimated fair values.

Collective Net OPEB Liability

The collective net OPEB liability of the participating employers and the State, as the non-employer contributing entity, of the Plan at June 30, 2020 was not available and for 2019 is \$13.5 billion and the plan fiduciary net position as a percentage of the total OPEB liability is 1.98% at June 30, 2019.

The total OPEB liabilities were determined based on actuarial valuations as of June 30, 2018 which was rolled forward to June 30, 2019.

Actuarial Methods and Assumptions

In the June 30, 2018 OPEB actuarial valuation, the actuarial assumptions and methods used in this valuation were described in the Actuarial Assumptions and Methods section of the Actuary's report and are included here in this note to the financial statements. The Plan selected economic and demographic assumptions and prescribed them for use for purposes of compliance with GASB Statement No. 75. The Actuary provided guidance with respect to these assumptions, and it is their belief that the assumptions represent reasonable expectations of anticipated plan experience.

Post-Retirement Medical Benefits Contribution

The funding policy for the OPEB plan is pay-as-you-go; therefore, there is no prefunding of the liability. However, due to premium rates being set prior to each calendar year, there is a minimal amount of net position available to cover benefits in future years. Contributions to pay for the health benefit premiums of participating employees in the OPEB plan are collected from the State of New Jersey, participating local employers, and retired members. The State of New Jersey makes contributions to cover those employees eligible under Chapter 330, P.L. 1967, as disclosed previously. Local employers remit employer contributions on a monthly basis. Retired member contributions are generally received on a monthly basis.

The employers participating in the OPEB plan made contributions of \$346.4 million and the State of New Jersey, as the non-employer contributing entity, contributed \$43.9 million for fiscal year 2019.

The State sets the employer contribution rate based on a pay-as-you-go basis rather than the actuarial determined contribution an amount actuarially determined in accordance with the parameters of GASB Statement No. 75. The actuarial determined contribution represents a level of funding that, if paid on an ongoing basis, is projected to cover normal cost each year and any unfunded actuarial liabilities (or funding excess) of the plan using a systematic and rational method over a closed period equal to the average of the expected remaining service lives of all employees that are provided with OPEB through the Plan. The Borough is not required to make contributions to the State Plan under the special funding situation. The State, as a non-employer contributing entity, makes contributions to the Plan on-behalf of the Borough under a special funding situation.

NOTE 12 POST-RETIREMENT MEDICAL BENEFITS (Continued)

OPEB Liabilities, OPEB Expenses and Deferred Outflows of Resources and Deferred Inflows of Resources Related to OPEB

The regulatory basis of accounting requires participating employers in the State Health Benefit Program Fund – Local Government Retired Plan to disclose in accordance with GASB Statement No. 75, Accounting and *Financial Reporting for Postemployment Benefits other than Pension (GASB No. 75)* their proportionate share of the collective net OPEB liability, collective deferred outflows of resources, collective deferred inflows of resources and collective OPEB expense excluding that attributable to retiree-paid member contributions.

Under GASB Statement No. 75 local governmental employers are required to provide certain financial information based on a measurement date no earlier than the end of the employer's prior fiscal year. The GASB 75 financial information from the State's Division of Pensions and Benefits to be reported for the year ended December 31, 2020 for the measurement date of June 30, 2020 was not available as of the date of audit. Accordingly, the State's Division of Local Government Services issued Local Finance Notice 2021-10 which authorizes and permits New Jersey municipalities to present the most recent available audited GASB 75 financial information to be incorporated into the audit and remain in compliance with the regulatory basis of accounting disclosure requirements for notes to the financial statements. As such the GASB 75 financial information for the year ended December 31, 2020 is not presented in the notes to the financial statements.

The employer allocation percentages presented are based on the ratio of the contributions made as an individual employer toward the actuarially determined contribution amount to total contributions to the plan during the fiscal years ended June 30, 2019. Employer allocation percentages have been rounded for presentation purposes.

Special Funding Situation

Under N.J.S.A. 43:3C-24 the Borough is responsible for their own OPEB contributions based on actuarially determined amounts, except where legislation was passed which legally obligated the State to make contributions if certain circumstances occurred. The legislation which legally obligates the State is as follows: Chapter 330, P.L. 1997 and Chapter 271, P.L., 1989. Under Chapter 330, P.L. 1997, the State pays the premiums or periodic charges for the qualified local police and firefighter retirees and dependents equal to 80 percent of the premium of periodic charge for the category of coverage elected by the qualified retiree under the State managed care plan or a health maintenance organization participating in the program providing the lowest premium or periodic charge. The State also provides funding for retiree health benefits to survivors of local police officers and firefighters who die in the line of duty under Chapter 271, P.L. 1989. The amounts contributed on behalf of the Borough by the State under this legislation is considered to be a special funding situation as defined by GASB Statement No. 75 and the State is treated as a nonemployer contributing entity. Accordingly, the Borough's proportionate share percentage of the net pension liability, deferred outflows and inflows determined under GASB Statement No. 75 is zero percent and the State's proportionate share is 100% of OPEB under this legislation.

At December 31, 2019, the State's proportionate share of the net OPEB liability attributable to the Borough for the OPEB special funding situation is \$6,858,025. For the year ended December 31, 2019 the plan has determined the State's proportionate share of the OPEB expense attributable to the Borough for the OPEB special funding situation is \$90,905. At December 31, 2019, (measurement date June 30, 2019), the State's share of the OPEB liability attributable to the Borough was .12411percent, which was an increase of .00798 percent from its proportionate share measured as of December 31, 2018 (measurement date June 30, 2018) of .11613 percent. The State's proportionate share attributable to the Borough was developed based on eligible plan members subject to the special funding situation. This data takes into account active members from both participating and non-participating employer locations and retired members currently receiving OPEB benefits.

NOTE 12 POST-RETIREMENT MEDICAL BENEFITS (Continued)

OPEB Liabilities, OPEB Expenses and Deferred Outflows of Resources and Deferred Inflows of Resources Related to OPEB (Continued)

Actuarial Assumptions

The Borough's total OPEB liability reported for the year ended December 31, 2019 was based on the June 30, 2019 measurement date as determined by an actuarial valuation as of June 30, 2018, which was rolled forward to June 30, 2019. This actuarial valuation used the following actuarial assumptions, applied to all periods in the measurement date:

2019

Inflation Rate 2.50%

Salary Increases*

PERS:

Initial Fiscal Year Applied Through 2026
Rate 2.00% to 6.00%

Rate Thereafter 3.00% to 7.00%

PFRS:

Initial Fiscal Year Applied Through
Rate for All Future Years
3.25% to 15.25%

Rate Thereafter Not Applicable

Mortality

PERS Pub-2010 General Classification

Headcount-Weighted Healthy Employee Male/Female Mortality Table with fully generational mortality improvement projections from the central year using

Scale MP-2019.

PFRS Pub-2010 Safety Classification Headcount-

Weighted Healthy Employee Male/Female Mortality Table with fully generational mortality improvement projections from the central year using Scale MP-2019.

Long-Term Rate of Return 2.00%

For the June 30, 2019 measurement date healthcare cost trend rates for pre-Medicare medical benefits, the trend is initially 5.7% and decreases to a 4.5% long-term trend rate after eight years. For post-65 medical benefits, the actual fully-insured Medicare Advantage trend rates for fiscal year 2020 are reflected. The assumed post-65 medical trend is 4.5% for all future years. For prescription drug benefits, the initial trend rate is 7.5% and decreases to a 4.5% long-term trend rate after eight years.

^{*}Salary increases are based on the defined benefit pension plan that the member is enrolled in and for 2019 the members years of service.

NOTE 12 POST-RETIREMENT MEDICAL BENEFITS (Continued)

OPEB Liabilities, OPEB Expenses and Deferred Outflows of Resources and Deferred Inflows of Resources Related to OPEB (Continued)

The actuarial assumptions used in the June 30, 2018 valuation were based on the results of the PFRS and PERS experience studies prepared for July 1, 2013 to June 30, 2018 and July 1, 2014 to June 30, 2018, respectively.

100% of active members are considered to participate in the plan upon retirement.

Long-Term Expected Rate of Return

As the OPEB plan only invests in the State of New Jersey Cash Management Fund, the long-term expected rate of return on OPEB investments was based off the best-estimate ranges of future real rates of return (expected returns, net of OPEB plan investment expense and inflation) for cash equivalents, which is 2.00% as of June 30, 2019.

Discount Rate

The discount rate used to measure the total OPEB liabilities of the plan was as follows:

| Calendar <u>Year</u> | Measurement Date | Discount Rate | |
|-------------------------|------------------|----------------------|--|
| 2019 | June 30, 2019 | 3.50% | |

The discount rate represents the municipal bond return rate as chosen by the Division. The source is the Bond Buyer Go 20-Bond Municipal Bond Index, which includes tax-exempt general obligation municipal bonds with an average rating of AA/Aa or higher. As the long-term rate of return is less than the municipal bond rate, it is not considered in the calculation of the discount rate, rather the discount rate is set at the municipal bond rate.

OPEB Plan Fiduciary Net Position

Detailed information about the OPEB plan's fiduciary net position is available in the separately issued financial report from the State of New Jersey, Department of the Treasury, Division of Pension and Benefits. The financial reports may be accessed via the New Jersey, Division of Pensions and Benefits, website at www.state.nj.us/treasury/pensions.

NOTE 13 RISK MANAGEMENT

The Borough is exposed to various risks of loss related to general liability, automobile coverage, theft of, damage to and destruction of assets; errors and omissions; injuries to employees; termination of employees and natural disasters. The Borough has obtained commercial insurance coverage to guard against these events to minimize the exposure to the Borough should they occur.

The Borough has established a Self-Insurance Trust Fund for the purpose of funding non-reimbursable property, plant and equipment claims as well as the deductible portion of the claims. As of December 31, 2020 and 2019 the Borough has available in the Self-Insurance Trust Fund \$145,253 and \$146,708, respectively for the payment of self-insurance claims.

The Borough of Waldwick is a member of the Bergen County Municipal Joint Insurance Fund (BJIF) and Municipal Excess Liability Joint Insurance Fund (MEL). The joint insurance funds are both an insured and self-administered group of municipalities established for the purpose of insuring against property damage, general liability, motor vehicles and equipment liability and worker's compensation. The Fund is a risk-sharing public entity pool. The BJIF and MEL coverage amounts are on file with the Borough.

NOTE 13 RISK MANAGEMENT (Continued)

The relationship between the Borough and the insurance funds are governed by a contract and by-laws that have been adopted by resolution of each unit's governing body. The Borough is contractually obligated to make all annual and supplementary contributions to the insurance fund, to report claims on a timely basis, to cooperate with the management of the fund, its claims administrator and attorneys in claims investigation and settlement, and to follow risk management procedures as outlined by the fund. Members have a contractual obligation to fund any deficit of the fund attributable to a membership year during which the municipality was a member.

The fund provides its members with risk management services, including the defense of and settlement of claims, and established reasonable and necessary loss reduction and prevention procedures to be followed by the members. Complete financial statements of the fund can be obtained by contacting the fund's Treasurer.

There has been no significant reduction in insurance coverage from the previous year nor have there been any settlements in excess of insurance coverage in any of the prior three years.

The Borough has elected to fund its New Jersey Unemployment Compensation Insurance under the "Benefit Reimbursement Method". Under this plan the Borough is required to reimburse the New Jersey Unemployment Trust Fund for benefits paid to its former employees and charged to its account with the State. The Borough is billed quarterly for amounts due to the State. The following is a summary of Borough contributions, employee contributions, reimbursements to the State for benefits paid and the ending balance of the Borough's unemployment compensation trust fund for the current and previous two years:

| En | nployee | A | Amount |] | Ending |
|-------------|-------------------|-------|---|--|--|
| <u>Cont</u> | <u>tributions</u> | Re | imbursed | E | <u>Balance</u> |
| | | | | | |
| \$ | 6,587 | \$ | 20,306 | \$ | 59,089 |
| | 8,034 | | 13,138 | | 67,906 |
| | 8,622 | | 8,489 | | 73,010 |
| | | 8,034 | <u>Contributions</u> <u>Re</u> \$ 6,587 | Contributions Reimbursed \$ 6,587 \$ 20,306 8,034 13,138 | Contributions Reimbursed E \$ 6,587 \$ 20,306 \$ 8,034 \$ 13,138 |

NOTE 14 CONTINGENT LIABILITIES

The Borough is a party defendant in some lawsuits, none of a kind unusual for a municipality of its size and scope of operation. In the opinion of the Borough's Attorney, the potential claims against the Borough not covered by insurance policies would not materially affect the financial condition of the Borough.

Pending Tax Appeals - Various tax appeal cases were pending in the New Jersey Tax Court at December 31, 2020 and 2019. Amounts claimed have not yet been determined. The Borough is vigorously defending its assessments in each case. Under the accounting principles prescribed by the Division of Local Government Services, Department of community Affairs, State of New Jersey, the Borough does not recognize a liability, if any, until these cases have been adjudicated. The Borough expects such amounts, if any, could be material. As of December 31, 2020 and 2019, the Borough reserved \$300,000 and \$400,000, respectively in the Current Fund for tax appeals pending in the New Jersey Tax Court. Funding of any ultimate liability would be provided for in succeeding years' budget or from fund balance.

<u>Federal and State Awards</u> - The Borough participates in a number of federal and state programs that are fully or partially funded by grants received from other governmental units. Expenditures financed by grants are subject to audit by the appropriate grantor government. If expenditures are disallowed due to noncompliance with grant program regulations, the Borough may be required to reimburse the grantor government. As of December 31, 2020 and 2019, significant amounts of grant expenditure have not been audited by the various grantor agencies but the Borough believes that disallowed expenditures, if any, based on subsequent audits will not have a material effect on the overall financial position of the Borough.

NOTE 15 FEDERAL ARBITRAGE REGULATIONS

The Borough is subject to Section 148 of the Internal Revenue Code as it pertains to the arbitrage rebate on all tax-exempt obligations, both long and short-term debt. Under the 1986 Tax Reform Act, the Internal Revenue Service (IRS) required that all excess earnings from investment proceeds be rebated to the IRS. Arbitrage, for purposes of these regulations, is defined as the difference between the yield on the investment and the yield on the obligations issued. If there are excess earnings, this amount may be required to be rebated to the IRS. At December 31, 2020 and 2019, the Borough has not estimated its estimated arbitrage earnings due to the IRS, if any.

NOTE 16 INFECTIOUS DISEASE OUTBREAK - COVID-19 PANDEMIC

The World Health Organization declared a pandemic following the global outbreak of COVID-19, a respiratory disease caused by a new strain of coronavirus, which was first discovered in China and has since spread to other countries. including the United States (and to the Borough) (the "COVID-19 Pandemic"). On March 13, 2020, the President of the United States declared a national emergency to unlock federal funds and assistance to help states and local governments fight the pandemic. Governor Phil Murphy, of the State of New Jersey, also instituted mandatory measures via various executive orders to contain the spread of the virus, including closing schools and nonessential businesses and limiting social gatherings. These measures, which altered the behaviors of businesses and people, had negative impacts on regional, state and local economies. The Governor, pursuant to various executive orders, then implemented a multi-stage approach to restarting New Jersey's economy. The declaration of the state of emergency and of a public health emergency was terminated by the Governor, by executive order, on June 4, 2021. Also, on June 4, 2021, the Governor signed into law Assembly Bill No. 5820 which terminates most of the Governor's pandemic-related executive orders in early July. The remaining executive orders (dealing with coronavirus testing and vaccinations, moratoriums on evictions and utility shutoffs and various other matters) will terminate on January 1, 2022. In the event of substantial increases in COVID-19 hospitalizations, spot positivity or rates of transmission, the Governor is empowered to impose more restrictive measures than currently in place. Recently, the United States Congress has passed relief and stimulus legislation including the American Rescue Plan Act signed into law by President Biden on March 12, 2021, comprising of \$1.9 trillion in funding to address the COVID-19 Pandemic. This legislation is intended to address the financial impact of the pandemic on the U.S. economy and alleviate the health effects of the COVID-19 pandemic. It is too early to predict if the legislation will have its intended affect.


In compliance with the Governor's executive orders, the Borough has instituted necessary precautions and procedures, so as to allow the Borough to continue to provide services during this time. The Borough is functioning administratively, and its departments continue to operate both remotely and on-site, where safe and practicable. The Borough will continue to collect property taxes and other municipal revenues. Because of the evolving nature of the outbreak and federal, state and local responses thereto, the Borough cannot predict how the outbreak will impact the financial condition or operations of the Borough, or if there will be any impact on the assessed values of property within the Borough or deferral of tax payments to municipalities. The Borough cannot predict costs associated with this or any other potential infectious disease outbreak, including whether there will be any reduction in State funding or an increase in operational costs incurred to clean, sanitize and maintain its facilities either before or after an outbreak of an infectious disease. At this time, it is not possible to predict any future financial impacts as a result of this pandemic on the Borough's operations; however, such amounts, if any, could be material.


NOTE 17 SUBSEQUENT EVENTS

Debt Authorized

On April 27, 2021 the Borough adopted a bond ordinance authorizing the issuance \$1,336,000 in Bonds or bond anticipation notes to fund certain General Capital Fund projects. As of the date of this report the Borough has not issued nor awarded the sale of said bonds or notes.

On April 27, 2021 the Borough adopted a bond ordinance authorizing the issuance \$465,000 in Bonds or bond anticipation notes to fund certain Water Utility Capital Fund projects. As of the date of this report the Borough has not issued nor awarded the sale of said bonds or notes.





BOROUGH OF WALDWICK STATEMENT OF CURRENT CASH - COLLECTOR-TREASURER

| Balance, January 1, 2020 | | \$ 9,027,351 |
|--|--------------|---------------|
| Increased by Receipts: | | |
| Revenue Accounts Receivable | \$ 3,610,121 | |
| Non-Budget Revenue | 174,082 | |
| Senior Citizens' and Veterans' Deductions - Due from State of NJ | 74,627 | |
| Taxes Receivable | 44,763,426 | |
| Grants Receivable | 34,605 | |
| Receipts from Animal Control Trust Fund | 242 | |
| Receipts from Unemployment Insurance Trust Fund | 162 | |
| Receipts from Other Trust Fund | 7,679 | |
| Receipts from Self Insurance Fund | 1,653 | |
| Receipts from General Capital Fund | 26,778 | |
| Tax Overpayments | 66,159 | |
| Prepaid Taxes | 279,859 | |
| Construction Code Fees Payable | 10,689 | |
| | | 49,050,082 |
| | | 58,077,433 |
| Decreased by Disbursements: | | |
| 2020 Budget Appropriations | 11,616,432 | |
| 2019 Appropriation Reserves | 154,582 | |
| Accounts Payable | 455,060 | |
| Public and Private Programs- Appropriated Reserves | 3,535 | |
| Tax Overpayments | 97,599 | |
| County Taxes Payable | 4,243,482 | |
| Local District School Taxes Payable | 31,313,952 | |
| Payments to Municipal Open Space Trust Fund | 80,717 | |
| Payments for Water Utility Operating Fund | 544 | |
| Construction Code Fees Payable | 12,606 | |
| Refund of Prior Year Revenue | 7,265 | |
| | | 47,985,774 |
| Balance, December 31, 2020 | | \$ 10,091,659 |

BOROUGH OF WALDWICK STATEMENT OF CHANGE FUNDS

| Office | Jaı | alance, nuary 1, <u>2020</u> | Dece | alance, ember 31, 2020 |
|--|-----|------------------------------------|------|------------------------------|
| Collector-Treasurer Municipal Court Municipal Clerk Swimming Pool | \$ | 975 125 50 50 | \$ | 975 125 50 50 |
| | \$ | 1,200 | \$ | 1,200 |
| | | | EX | HIBIT A-6 |
| STATEMENT OF DUE FROM STATE OF NEW SENIOR CITIZENS' AND VETERANS' DEDUC | | | | |
| Balance, January 1, 2020 | | | \$ | 51,973 |
| Increased by: Senior Citizens' Deductions Per Tax Billings Veterans' Deductions Per Tax Billings Senior Citizens/Veterans' Deductions Allowed by Tax Collector-2020 Senior Citizens/Veterans' Deductions Allowed by Tax Collector-2019 | \$ | 11,500 64,750 3,500 500 | | |
| Decreased by: | | | | 80,250 132,223 |
| Cash Received from State of New Jersey Senior Citizens/Veterans' Deductions Disallowed by Tax Collector-2020 Senior Citizens/Veterans' Deductions Disallowed by Tax Collector-2019 | | 74,627 3,950 3,250 | | 81,827 |
| Balance, December 31, 2020 | | | \$ | 50,396 |

BOROUGH OF WALDWICK STATEMENT OF TAXES RECEIVABLE

| | | | Senior Citizens' | | | | | | |
|--------------|-------------|------------------|---------------------|-------------|------------------|------------|-----------|-----------------------|--|
| | Balance | | Veterans' | | | Veterans' | | | |
| | January | | Deductions | Cash C | Collections | Deductions | | Balance, December 31, | |
| <u>Year</u> | <u>2020</u> | <u>2020 Levy</u> | <u>Disallowed</u> | <u>2019</u> | <u>2020</u> | Allowed | Cancelled | <u>2020</u> | |
| 2018 2019 | \$ 361,0 | 83 96 | \$ 3,250 | | \$ 83 360,376 | \$ 500 | \$ 3,095 | \$ 375 | |
| 2020 | 501,0 | \$ 44,893,44 | • | | 44,402,967 | 79,750 | 23,110 | 195,143 | |
| | \$ 361,1 | | | | | \$ 80,250 | \$ 26,205 | \$ 195,518 | |

Analysis of 2020 Property Tax Levy

| Tax Yield | | |
|---|---------------|---------------|
| General Purpose Tax | \$ 44,487,000 | |
| Added Taxes (54:4-63.1 et seq.) | 406,448 | |
| | | \$ 44,893,448 |
| Tax Levy | | |
| Local District School Tax (Abstract) | | \$ 31,313,952 |
| County Tax (Abstract) | \$ 4,061,214 | |
| County Open Space Tax (Abstract) | 170,393 | |
| Due for Added and Omitted Taxes (54:4-63.1 et seq.) | 38,627 | |
| | | 4,270,234 |
| Local Tax for Municipal Purposes | 8,296,094 | |
| Minimum Library Tax | 564,496 | |
| Municipal Open Space Tax | 80,389 | |
| Municipal Open Space Tax Added | 735 | |
| Add Additional Tax Levies | 367,548 | |
| | | 9,309,262 |
| | | \$ 44,893,448 |

BOROUGH OF WALDWICK STATEMENT OF GRANTS RECEIVABLE

| | Balance, January 1, | | | | | Balance, December 31, | | |
|-------------------------------------|------------------------|--------|----|---------|-------------|--------------------------|------|-------|
| | 2020 Accrued | | | Accrued | Collections | | 2020 | |
| Municipal Alliance Program-Donation | \$ | 13,684 | | | \$ | 12,200 | \$ | 1,484 |
| Clean Communities | | 2,026 | \$ | 19,868 | | 17,915 | | 3,979 |
| BCUA Recycling Enhancement | | 2,478 | | - | | 2,227 | | 251 |
| Police Vest | | | | 2,263 | | 2,263 | | |
| Police Donation | | - | | 4,256 | | - | | 4,256 |
| | \$ | 18,188 | \$ | 26,387 | <u>\$</u> | 34,605 | \$ | 9,970 |

BOROUGH OF WALDWICK STATEMENT OF REVENUE ACCOUNTS RECEIVABLE

| | Balance, January 1, <u>2020</u> | <u>Accrued</u> | <u>Collected</u> | Balance, December 31, 2020 |
|--|---------------------------------------|----------------|------------------|----------------------------|
| Borough Clerk | <u>2020</u> | Accided | Conceted | 2020 |
| Licenses | | | | |
| Alcoholic Beverage | | \$ 18,720 | \$ 18,720 | |
| Other | | 955 | 955 | |
| Fees and Permits | | 13,340 | 13,340 | |
| Tax Collector | | | | |
| Fees and Permits | | 620 | 620 | |
| Board of Health | | | | |
| Licenses | | 20,599 | 20,599 | |
| Construction Code Official | | | | |
| Fees and Permits | | 210,079 | 210,079 | |
| Fire Prevention Bureau | | | | |
| Fees and Permits | | 19,040 | 19,040 | |
| Police | | | | |
| Fees and Permits | | 955 | 955 | |
| Swimming Pool | | | | |
| Fees and Permits | | 56,510 | 56,510 | |
| Park and Ride Contingency Fund | | | | |
| Fees and Permits | | 56,881 | 56,881 | |
| Parking Meter | | | | |
| Fees and Permits | | 94 | 94 | |
| Sewer Connection | | | | |
| Fees and Permits | | 1,088 | 1,088 | |
| Municipal Court | | | | |
| Fines and Costs | \$ 3,299 | 27,965 | 29,058 | \$ 2,206 |
| Interest and Costs on Taxes | | 94,625 | 94,625 | |
| Sewer Privileges - Midland Park and Wyckoff | | 59,859 | 59,859 | |
| Cable Television Franchise Fees | | 149,406 | 149,406 | |
| Energy Receipts Tax | | 2,327,293 | 2,327,293 | |
| Supplemental Energy Receipts Tax | | 141,307 | 141,307 | |
| Police Training - Various Municipal Agreements | | 45,998 | 45,998 | |
| Uniform Fire Safety Act | | 14,244 | 14,244 | |
| Other Trust Fund - Reserve for Police Vehicles | | | | |
| Solar Energy Credit | | 5,175 | 5,175 | |
| Cell Site Rent | | 344,275 | 344,275 | |
| | \$ 3,299 | \$ 3,609,028 | \$ 3,610,121 | \$ 2,206 |

BOROUGH OF WALDWICK STATEMENT OF 2019 APPROPRIATION RESERVES

| | Balance, January 1, <u>2020</u> | Cancelled Payables | Balance After <u>Modification</u> | Expended | Balance <u>Lapsed</u> |
|--------------------------------------|---------------------------------------|-----------------------|---|----------|--------------------------|
| Salaries and Wages | | | | | |
| General Administration | \$ 55 | | \$ 558 | | \$ 558 |
| Mayor and Council | 100 | | 100 | | 100 |
| Municipal Clerk | | 5 | 5 | | 5 |
| Financial Administration | 13: | | 3,971 | | 3,971 |
| Revenue Administration | | 7 | 7 | | 7 |
| Tax Assessment Administration | 163 | | 162 | \$ 162 | |
| Planning Board | 342 | | 342 | | 342 |
| Uniform Construction Code | 3,46 | | 3,687 | | 3,687 |
| Police | 99,33 | | 99,335 | 8,867 | 90,468 |
| Fire | 809 | | 809 | | 809 |
| Fire Prevention | 5,22 | | 5,228 | | 5,228 |
| Streets and Road Maintenance | 46,959 | | 46,959 | 9,127 | 37,832 |
| Recycling | 24 | | 248 | | 248 |
| Recreation Services and Programs | 40: | | 405 | 2.120 | 405 |
| Municipal Court | 28,120 | | 28,120 | 3,139 | 24,981 |
| Total Salaries and Wages | 185,88 | 4,055 | 189,936 | 21,295 | 168,641 |
| Other Expenses | | | | | |
| General Administration | 2,449 | 9 | 2,449 | 2,406 | 43 |
| Mayor and Council | 1,98 | | 1,988 | 568 | 1,420 |
| Municipal Clerk | 350 | | 356 | 182 | 174 |
| Audit Services | 3,42 | 6 | 3,426 | 2,996 | 430 |
| Revenue Administration | 4,48 | | 4,487 | 2,438 | 2,049 |
| Tax Assessment Administration | 2,19 | | 2,194 | 324 | 1,870 |
| Legal Services & Costs | 3,36 | | 27,282 | | 27,282 |
| Engineering Services & Costs | 8' | | 2,405 | | 2,405 |
| Planning Board | 83 | | 836 | 111 | 725 |
| Board of Adjustments | 1,32 | 3 | 1,323 | • | 1,323 |
| Insurance | | | | | |
| General Liability | 99,47 | 2 | 99,472 | 82,091 | 17,381 |
| Employee Group Health | 24,29 | 5 2,783 | 27,078 | | 27,078 |
| Health Benefit Waiver | 15' | 7 | 157 | | 157 |
| Police | 5,78 | 1 | 5,781 | 2,913 | 2,868 |
| Office of Emergency Management | 50 | 0 | 500 | | 500 |
| Aid to Volunteer Ambulance Companies | 1,48 | 6 | 1,486 | 236 | 1,250 |
| Fire | 16,40 | 9 | 16,409 | 2,955 | 13,454 |
| Fire Prevention | 13,79 | 9 | 13,799 | 5,177 | 8,622 |
| Streets and Road Maintenance | 5- | 4 1,425 | 1,479 | | 1,479 |
| Snow Removal | 2,62 | 0 5,255 | 7,875 | | 7,875 |
| Municipal Park and Ride | 2 | 6 | 26 | 19 | 7 |
| Traffic Control Devices | 1,63 | 8 | 1,638 | 346 | 1,292 |
| Recycling | 25,14 | 8 2,915 | 28,063 | | 28,063 |
| Public Buildings and Grounds | 10,50 | | 12,578 | | 12,578 |
| Vehicle Maintenance | 48,50 | | 48,506 | 1,201 | 47,305 |

BOROUGH OF WALDWICK STATEMENT OF 2019 APPROPRIATION RESERVES (Continued)

| | Balance, January 1, <u>2020</u> | Cancelled Payables | Balance After Modification | <u>Expended</u> | Balance Lapsed |
|---|--|--------------------|----------------------------------|--|-------------------|
| Northwest Bergen Comm. Contractual | \$ 1,725 | \$ 280 | \$ 2,005 | | \$ 2,005 |
| Welfare/Administration of Public Assistance | 100 | | 100 | | 100 |
| Recreation Services & Programs | 4,457 | | 4,457 | | 4,457 |
| Municipal Court | 4,896 | | 4,896 | \$ 769 | 4,127 |
| Public Defender | 227 | | 227 | | 227 |
| Celebration of Public Events | 2,948 | | 2,948 | | 2,948 |
| Uniform Construction Code | 2,089 | | 2,089 | 1,783 | 306 |
| Fuel Oil | 19,234 | | 19,234 | 3,406 | 15,828 |
| Electricity | 26,892 | | 26,892 | 26,085 | 807 |
| Telephone | 1,891 | 1,369 | 3,260 | | 3,260 |
| Natural Gas | 6,068 | | 6,068 | 4,451 | 1,617 |
| Street Lighting | 3 | 53 | 56 | | 56 |
| Water | 1,472 | | 1,472 | | 1,472 |
| Sewerage Processing and Disposal | 4,124 | | 4,124 | 1,569 | 2,555 |
| Sanitary Landfill Dump Fees | 66,381 | 68 | 66,449 | | 66,449 |
| Social Security System | 19,508 | | 19,508 | 3,333 | 16,175 |
| Public Employee Retirement System | 543 | | 543 | 535 | 8 |
| Boro of Ho-Ho-Kus - Contractual - Sewer | 3,080 | | 3,080 | 3,080 | |
| Recycling Tax Appropriation | - | 4,050 | 4,050 | | 4,050 |
| Maintenance of Free Public Library | 7,621 | | 7,621 | | 7,621 |
| "911" Telecommunications System | 5 | | 5 | | 5 |
| Streets and Roads | 243 | | 243 | | 243 |
| Public Safety - Police Training | 7,070 | | 7,070 | 7,070 | |
| Recycling Tonnage Grant | 11,770 | | 11,770 | 11,770 | |
| NJ Alcohol Rehab Program | 579 | | 579 | 579 | |
| Street Grant - Reserve | 1,578 | | 1,578 | 1,578 | |
| Police Donations | 1,425 | | 1,425 | | 1,425 |
| BCUA Recycling Enhancement Grant | 2,478 | | 2,478 | 2,478 | |
| Total Other Expenses | 469,318 | 46,502 | 515,820 | 172,449 | 343,371 |
| | \$ 655,199 | \$ 50,557 | \$ 705,756 | \$ 193,744 | \$ 512,012 |
| | Cash Disbursed Accounts Payable Appropriated Gra Due to Municipal | | Fund | \$ 154,582 10,984 14,178 14,000 \$ 193,744 | |

BOROUGH OF WALDWICK STATEMENT OF ACCOUNTS PAYABLE

| Balance, January 1, 2020 | | \$ | 506,987 |
|---|--------------------------------|-----|--------------------|
| Increased by: Charges to 2020 Budget Appropriation Transferred from 2019 Appropriation Reserves | \$ 425,310 10,984 | | 436,294 |
| Decreased by: Cash Disbursements Cancelled Payables Restored to 2019 Appropriation Reserves Cancellations | 455,060 50,557 1,370 | | 943,281 506,987 |
| Balance, December 31, 2020 | | \$ | 436,294 |
| | | EXH | IIBIT A-12 |
| STATEMENT OF PREPAID TAXES | | | |
| Balance, January 1, 2020 | | \$ | 196,428 |
| Increased by: 2021 Taxes Collected | | | 279,859 |
| Decreased by: Applied to 2020 Taxes | | | 476,287 196,428 |
| Balance, December 31, 2020 | | \$ | 279,859 |

EXHIBIT A-13

BOROUGH OF WALDWICK STATEMENT OF TAX OVERPAYMENTS

Balance, January 1, 2020 47,757 \$ Increased by: Overpayments 66,159 113,916 Decreased by: Refunds 97,599 \$ Cancellaions 16,317 113,916 **EXHIBIT A-14** STATEMENT OF COUNTY TAXES PAYABLE Balance, January 1, 2020 \$ 11,875 Increased by: 2020 Tax Levy County Taxes \$ 4,061,214 County Open Space Preservation 170,393 Added and Omitted Taxes 38,627 4,270,234 4,282,109 Decreased by: **Payments** 4,243,482 Balance, December 31, 2020 38,627 **EXHIBIT A-15** STATEMENT OF LOCAL DISTRICT SCHOOL TAXES PAYABLE Increased by: Levy - Calendar Year 2020 31,313,952 Decreased by: **Payments** 31,313,952

BOROUGH OF WALDWICK STATEMENT OF MISCELLANEOUS RESERVES

| | | Balance, January 1, Anticipated | | | | Balance, December 31, | |
|---|-----------|---------------------------------|----|-----------------|----|----------------------------|--|
| | | 2020 | | Revenue | | <u>2020</u> | |
| Tax Appeals Sale of Municipal Assets Police Donations | \$ | 400,000 212,162 1,425 | \$ | 100,000 200,000 | \$ | 300,000 12,162 1,425 | |
| | <u>\$</u> | 613,587 | \$ | 300,000 | \$ | 313,587 | |


EXHIBIT A-17

STATEMENT OF APPROPRIATED RESERVES - PUBLIC AND PRIVATE PROGRAMS

| | | | Tr | ansferred | | | | | | |
|-----------------------------------|--------------------|----------|---------------------------|-----------|-------------------|-------|-----------|---|-----|----------------|
| | E | Balance, | fre | om 2019 | | | | | В | Balance, |
| | January 1, 2020 | | Appropriation Reserves | | Cash Disbursed | | Cancelled | | Dec | 2020 ember 31, |
| Drunk Driving Enforcement Fund | \$ | 28,024 | | | | | | | \$ | 28,024 |
| NJ Alcohol Rehab. Program - Court | | 6,344 | \$ | 579 | \$ | 1,200 | | | | 5,723 |
| Police Other Expenses | | 2 | | | | | \$ | 2 | | - |
| Stormwater Grant | | 10,261 | | | | | | | | 10,261 |
| Police Vest Fund | | 1,187 | | | | 1,187 | | | | - |
| History Grant | | 274 | | | | | | | | 274 |
| Crime Prevention Grant | | 3,136 | | | | 1,148 | | | | 1,988 |
| Municipal Alliance - Local Share | | 1,484 | | | | | | | | 1,484 |
| Recycling Grant | | 12,782 | | 11,770 | | | | | | 24,552 |
| Steed Grant | | | | 1,578 | | | | | | 1,578 |
| BCUA Recycling Enhanced Grant | <u> </u> | - | <u> </u> | 251 | | - | | - | | 251 |
| | \$ | 63,494 | \$ | 14,178 | \$ | 3,535 | \$ | 2 | \$ | 74,135 |

BOROUGH OF WALDWICK STATEMENT OF UNAPPROPRIATED RESERVES- PUBLIC AND PRIVATE PROGRAMS

| | Balance, January 1, Cash 2020 Received | | | | ticipated evenue | Balance, December 31, 2020 | | |
|---|--|------------------------|----|---|---------------------|----------------------------------|-----------|-----------|
| Police Vest Recycling Tonnage Grant Motor Vehicle Inspection Fine | \$ | 2,321 11,770 400 | | | \$ | 2,321 11,770 400 | \$ | <u>-</u> |
| | <u>\$</u> | 14,491 | \$ | - | <u>\$</u> | 14,491 | \$ | • |
| STATEMENT OF DI CONSTRUCTI | | | | | | | EXH | IBIT A-19 |
| Balance, January 1, 2020 | | | | | | | \$ | 5,887 |
| Increased by: Cash Received | | | | | | | | 10,689 |
| Decreased by: | | | | | | | | 16,576 |
| Payments to State of New Jersey | | | | | | | , | 12,606 |
| Balance, December 31, 2020 | | | | | | | <u>\$</u> | 3,970 |



BOROUGH OF WALDWICK STATEMENT OF TRUST CASH - COLLECTOR-TREASURER

| | <u>Animal</u> | Control | Park and Rid | e Othe | r Trust | State Unemployment | Self-Insurance | Municipal Open Space |
|---|----------------------------------|-----------|--------------|--|--------------|--------------------|---------------------------|----------------------|
| Balance, January 1, 2020 | | \$ 16,725 | \$ | 23,723 | \$ 2,271,447 | \$ 66,010 | \$ 146,855 | \$ 124,483 |
| Increased by Receipts: COAH Proceeds Interest on Investments and Deposits Cancelled Outstanding Checks Employee Payroll Deductions Developer's Escrow and Other Reserves State Dog License Fees Dog License Fees Late Fees Collected | \$ 286 1,231 11,771 690 | | 286 | \$ 207,501 14,527 5,784,298 823,491 | | \$ 4,902 6,658 | 1,607 | \$ 1,055 |
| Park & Ride Permits Receipts from Current Fund Receipts for Unemployment Trust Insurance Reimbursements Budget Appropriation | 2,500 | 16,478 | 6,320 | 6,587 | 6,836,404 | | 12,103 7,430 21,140 | 80,717 |
| | | 33,203 | : | 30,329 | 9,107,851 | 77,570 | 167,995 | 206,255 |
| Decreased by Disbursements: Expenditures Under R.S. 4:19-15.11 Payments to Current Fund Payments for Current Fund Payments to Unemployment Trust Fund Payments to State of New Jersey Developer's Escrow and Other Reserves Payroll Deductions Payable Reserve for COAH Expenditures Reserve for Municipal Open Space | 12,273 242 1,196 | | | 7,679 6,658 683,347 5,674,602 30,292 | | 162 11,492 | 1,653 | 14,000 117,900 |
| Self-Insurance Expenditures | _ | 13,711 | | | 6,402,578 | | 20,988 22,641 | |
| Balance, December 31, 2020 | | \$ 19,492 | \$ | 30,329 | \$ 2,705,273 | \$ 65,916 | \$ 145,354 | \$ 74,355 |

EXHIBIT B-4 BOROUGH OF WALDWICK STATEMENT OF DUE FROM STATE OF NEW JERSEY ANIMAL CONTROL FUND Balance, January 1, 2020 \$ 839 Increased by: Payments to State of New Jersey 1,196 2,035 Decreased by: State Share Dog License Fees Collected 1,231 Balance, December 31, 2020 804 **EXHIBIT B-5** STATEMENT OF DUE FROM/TO CURRENT FUND ANIMAL CONTROL FUND Balance, January 1, 2020 (Due from) \$ 15 Increased by: Cash Disbursements 242 257 Decreased by: Interest on Investments 286 Balance, December 31, 2020 (Due to) 29 **EXHIBIT B-6** STATEMENT OF RESERVE FOR ANIMAL CONTROL EXPENDITURES ANIMAL CONTROL FUND Balance, January 1, 2020 17,579 Increased by: 11,771 Dog License Fees Collected 690 Late Fees Collected 2020 Budget Appropriation 2,500 14,961 32,540

12,273

20,267

Decreased by:

Expenditures Under R.S. 4:19 - 15.11

Balance, December 31, 2020

EXHIBIT B-7

6,606

26,323

BOROUGH OF WALDWICK STATEMENT OF DUE TO OTHER TRUST FUND PARK AND RIDE CONTINGENCY FUND

| Balance, January 1, 2020 | | | \$ | 4,006 |
|---|----|--------------|----------|--------|
| Balance, December 31, 2020 | | | \$ | 4,006 |
| STATEMENT OF RESERVE FOR PARK AND RIDE EXPENI PARK AND RIDE CONTINGENCY FUND | | EXH | IBIT B-8 | |
| Balance, January 1, 2020 | | | \$ | 19,717 |
| Increased by: Park and Ride Permits Collected Interest on Investments | \$ | 6,320 286 | | |

Balance, December 31, 2020

| BOROUGH OF WALDWICK STATEMENT OF DUE TO / FROM CURRENT FUND UNEMPLOYMENT INSURANCE TRUST FUND | EXHIE | BIT B-9 |
|---|--------|------------------|
| Balance, January 1, 2020 (Due To) | \$ | 43 |
| Decreased by: Payments to Current Fund | | 162 |
| Balance, December 31, 2020 (Due from) | \$ | 119 |
| STATEMENT OF DUE FROM OTHER TRUST FUND UNEMPLOYMENT INSURANCE TRUST FUND | EXHIBI | T B-10 |
| Balance, January 1, 2020 | \$ | 2,388 |
| Increased by: Employee Payroll Deductions Received in Other Trust | | 6,587 8,975 |
| Decreased by: Cash Receipts | | 6,658 |
| Balance, December 31, 2020 | \$ | 2,317 |
| STATEMENT OF DUE TO STATE OF NEW JERSEY UNEMPLOYMENT INSURANCE TRUST FUND | EXHIB | IT B-11 |
| Balance, January 1, 2020 | \$ | 449 |
| Increased by: Benefits Due to State of New Jersey | | 20,306 20,755 |
| Decreased by: Payments to State of New Jersey | | 11,492 |
| Balance, December 31, 2020 | \$ | 9,263 |

BOROUGH OF WALDWICK STATEMENT OF RESERVE FOR UNEMPLOYMENT INSURANCE CLAIMS UNEMPLOYMENT INSURANCE TRUST FUND

| Balance, January 1, 2020 | | | \$ | 67,906 |
|---|---------|-----------------|-----------|--------------|
| Increased by: Cancelled Outstanding Check Employee Payroll Deductions | | 4,902 6,587 | | |
| Employee's ayron beddenous | | 0,507 | | 11,489 |
| | | | | 79,395 |
| Decreased by: Benefits Due State of New Jersey | | | | 20,306 |
| Balance, December 31, 2020 | | | \$ | 59,089 |
| STATEMENT OF DUE TO CURRENT FUND SELF INSURANCE TRUST FUND | | | | EXHIBIT B-13 |
| Balance, January 1, 2020 | | | \$ | 147 |
| Increased by: Interest on Investments and Deposits | | | | 1,607 |
| | | | | 1,754 |
| Decreased by: Payments to Current Fund | | | | 1,653 |
| Balance, December 31, 2020 | | | \$ | 101 |
| STATEMENT OF RESERVE FOR PROPERTY INSURANCE EXPE SELF INSURANCE TRUST FUND | NDITURI | ES | | EXHIBIT B-14 |
| Balance, January 1, 2020 | | | \$ | 146,708 |
| Increased by: Insurance Reimbursements 2020 Budget Appropriation | \$ | 12,103 7,430 | | |
| | | | | 19,533 |
| Decreased by: | | | | 166,241 |
| Expenditures Property Insurance Expenditures | | | <u></u> | 20,988 |
| Balance, December 31, 2020 | | | <u>\$</u> | 145,253 |

BOROUGH OF WALDWICK STATEMENT OF DUE TO CURRENT FUND OTHER TRUST FUND

| Balance, January 1, 2020 | \$ 126,513 |
|--|---------------|
| Increased by: Interest on Investments | 14,527 |
| | 141,040 |
| Decreased by: Payments to Current Fund | 7,679 |
| Balance, December 31, 2020 | \$ 133,361 |

EXHIBIT B-16

STATEMENT OF DEVELOPER'S ESCROW AND OTHER RESERVES OTHER TRUST FUND

| | Balance, January 1, 2020 | Receipts | <u>Disbursements</u> |] | Balance December 31, 2020 |
|-----------------------------------|--------------------------------|---------------|----------------------|----|---------------------------------|
| Performance and Maintenance Bonds | \$ 262,213 | \$ 49,010 | \$ 127,759 | \$ | 183,464 |
| Developer's and Other Escrows | 535,902 | 55,700 | 133,687 | | 457,915 |
| Road Openings | 6,600 | 4,500 | 4,500 | | 6,600 |
| Dumpster Permits | | 1,200 | 800 | | 400 |
| Vacant Properties | 48,720 | 1,001 | 6,399 | | 43,322 |
| TTL Premiums | 368,700 | 385,000 | 118,000 | | 635,700 |
| Municipal Court - P.O.A.A. | 2,860 | 39 | 383 | | 2,516 |
| Police Outside Duty | 264,206 | 147,314 | 128,709 | | 282,811 |
| Police Donations | 4,256 | 1,620 | 367 | | 5,509 |
| Evidence Money | 400 | | 400 | | - |
| Swim Meet | 3,165 | | 1,748 | | 1,417 |
| Basketball Program | 35,911 | 77,325 | 71,662 | | 41,574 |
| Municipal Alliance - Teen Canteen | 20,497 | 10,189 | 12,200 | | 18,486 |
| Storm Recovery Trust | 126,158 | 66,902 | 52,828 | | 140,232 |
| Wall of Heroes | 9,474 | 90 | 1,066 | | 8,498 |
| Yoga in the Park | 1,106 | | | | 1,106 |
| Fire Prevention Trust Deposits | 1,600 | 150 | | | 1,750 |
| Fire Department Trust Deposits | 1,560 | 150 | | | 1,710 |
| Tennis | 1,228 | | | | 1,228 |
| Accumulated Absences | 150,000 | 378 | | | 150,378 |
| E-Bay | 100 | 14,573 | 14,658 | | 15 |
| Flexible Spending | 14,700 | 8,350 | 8,181 | | 14,869 |
| | \$ 1,859,356 | \$ 823,491 | \$ 683,347 | \$ | 1,999,500 |

BOROUGH OF WALDWICK STATEMENT OF RESERVE FOR PAYROLL DEDUCTIONS OTHER TRUST FUND

| | OTHER TRUST FUND | | | |
|--------------------------------------|---|---------------|-----------|----------|
| Balance, January 1, 2020 | | | \$ | 60,412 |
| Increased by: Cash Receipts | | | 5 | ,784,298 |
| | | | 5 | ,844,710 |
| Decreased by: Cash Disbursements | | | | |
| Cash Disbursements | | | 3 | ,674,602 |
| Balance, December 31, 2020 | | | \$ | 170,108 |
| | | E | XHI | BIT B-18 |
| | STATEMENT OF RESERVE FOR COAH EXPENDITURES OTHER TRUST FUND | | | |
| Balance, January 1, 2020 | | | \$ | 226,734 |
| Increased by: Cash Receipts | | | | 207,501 |
| | | | | 434,235 |
| Increased by: Cash Disbursements | | | | 30,292 |
| Balance, December 31, 2020 | | | \$ | 403,943 |
| | | E | XHI | BIT B-19 |
| | STATEMENT OF DUE FROM CURRENT FUND MUNICIPAL OPEN SPACE TRUST FUND | | | |
| Balance, January 1, 2020 | | | \$ | 328 |
| Increased by: | | | | |
| Payments for Current Fund | | \$ 14,000 | | |
| 2020 Tax Levy 2020 Added Tax Levy | | 80,389 735 | | |
| | | | _ | 95,124 |
| Decreased by: | | | | 95,452 |
| Cash Receipts | | | | 80,717 |
| Balance, December 31, 2020 | | | <u>\$</u> | 14,735 |

\$ (31,810)

BOROUGH OF WALDWICK STATEMENT OF DUE TO GENERAL CAPITAL FUND MUNICIPAL OPEN SPACE TRUST FUND

| Balance, January 1, 2020 | \$ 33,500 | | | | | | |
|--|------------------------------|--|--|--|--|--|--|
| Increased by: General Capital Fund Improvement Authorizations | 87,400 | | | | | | |
| Balance, December 31, 2020 | <u>\$ 120,900</u> | | | | | | |
| | EXHIBIT B-21 | | | | | | |
| STATEMENT OF RESERVE FOR MUNICIPAL OPEN SPACE EXPENDITURES MUNICIPAL OPEN SPACE TRUST FUND | | | | | | | |
| Balance, January 1, 2020 | \$ 91,311 | | | | | | |
| Increased by: Due from Current Fund: | | | | | | | |
| 2020 Tax Levy \$ 2020 Added Tax Levy | 80,389 735 \$ 81,124 | | | | | | |
| Interest on Investments and Deposits | 1,055 | | | | | | |
| Decreased by: | 173,490 | | | | | | |
| Cash Disbursements General Capital Fund Improvement Authorizations | 117,900 87,400 205,300 | | | | | | |

Balance, December 31, 2020

GENERAL CAPITAL FUND

BOROUGH OF WALDWICK STATEMENT OF GENERAL CAPITAL CASH - COLLECTOR-TREASURER

| Balance, January 1, 2020 | | \$ | 2,294,543 |
|--|------------|-----------|-----------|
| Increased by: | | | |
| Grants and Other Receivables | \$ 315,530 | | |
| 2020 Budget Appropriation | 24,500 | | |
| 2019 Budget Appropriation: | | | |
| Reserve for Pistol Range | 6,860 | | |
| Interest on Investments and Deposits | 23,966 | | |
| Serial Bonds Issued | 6,978,000 | | |
| Premium on Sale of Bond Anticipation Notes | 69,780 | | |
| | | | 7,418,636 |
| | | | 9,713,179 |
| Decreased by Disbursements: | | | , , |
| Bond Anticipation Notes | 4,580,813 | | |
| Improvement Authorizations | 1,726,839 | | |
| Disbursements to Current Fund | 26,778 | | |
| Payments for Current Fund | 132,800 | | |
| Accounts Payable | 577,655 | | |
| | | | 7,044,885 |
| Balance, December 31, 2020 | | <u>\$</u> | 2,668,294 |

BOROUGH OF WALDWICK ANALYSIS OF GENERAL CAPITAL CASH

| Pund Balance | | | | Balance, |
|---|-------------|----------------|-------------------------|---------------------------------------|
| Fund Balance \$ 584,807 Capital Improvement Fund 91,960 Grant and Other Receivables (174,541) Accounts Payable (464,063) Due from Current Fund (404,063) Due from Municipal Open Space Trust Fund (509) Due from Other Trust Fund 34,336 Reserve for Pistol Range 31,396 Improvement Authorizations: 31,396 Improvement Authorizations: 5 Ord. No. Improvement Description 2-96 Various Improvements and Acq. of Equipment 6,700 6-06/20-06 Various Public Improvements & Acquisitions (41,918) 01-09 Various Public Improvements & Acquisitions 2,933 2-11/7-11 Various Public Improvements, the Acq. 5,313 2-11/7-12 Various Public Improvements, the Acq. 11,788 2-13 Various Public Improvements, & Acquisitions 23,470 1-15 Various Public Improvements & Acquisitions 23,470 1-15 Various Public Improvements & Acquisitions 3,221 1-17 Various Public Impro | | | | December 31, |
| Capital Improvement Fund 91,960 Grant and Other Receivables (174,541) Accounts Payable (404,063) Due from Current Fund (404,063) Due from Municipal Open Space Trust Fund (150,090) Due from Municipal Open Space Trust Fund (50) Reserve for Payment of Debt Service 34,536 Reserve for Pistol Range 31,396 Improvement Authorizations: Professor Ord. No. No. Improvement Description 2-96 Various Improvements and Acq. of Equipment 6,700 6-06/20-06 Various Public Improvements & Acquisitions 2,933 5-10 Various Public Improvements & Acquisitions 2,933 5-10 Various Public Improvements & Acquisitions 2,933 2-11/7-11 Various Public Improvements & Acquisitions 11,788 2-13 Various Public Improvements & Acquisitions 23,470 1-15 Various Public Improvements & Acquisitions 23,470 1-15 Various Public Improvements & Acquisitions 3,221 1-16/10-17 <td></td> <td></td> <td></td> <td><u>2020</u></td> | | | | <u>2020</u> |
| Grant and Other Receivables (174,541) Accounts Payable 1,679,088 Due from Current Fund (1020,900) Due from Municipal Open Space Trust Fund (50) Reserve for Payment of Debt Service 34,536 Reserve for Pistol Range 31,396 Improvement Authorizations: Ord. No. Improvement Authorizations: 2-96 Various Improvements and Acq. of Equipment 6,700 6-06/20-06 Various Public Improvements & Acquisitions (41,918) 01-09 Various Public Improvements & Acquisitions 2,933 5-10 Various Public Improvements & Acquisitions 2,313 2-11/7-11 Various Public Improvements & Acquisitions 11,788 2-13 Various Public Improvements & Acquisitions 23,470 1-15 Various Public Improvements & Acquisitions 23,470 1-15 Various Public Improvements & Acquisitions 25,178 1-17 Various Public Improvements & Acquisitions 25,178 1-17 Various Public Improvements & Acquisitions <t< td=""><td>Fund Balanc</td><td>ce</td><td></td><td>\$ 584,807</td></t<> | Fund Balanc | ce | | \$ 584,807 |
| Accounts Payable 1,679,088 Due from Current Fund (404,063) Due from Outrent Fund Joen Space Trust Fund (50) Reserve for Payment of Debt Service 34,536 Reserve for Payment of Debt Service 34,536 Reserve for Pistol Range 31,396 Improvement Authorizations: Ord. No. Improvement Description 2-96 Various Improvements and Acq. of Equipment 6,700 6-06/20-06 Various Public Improvements & Acquisitions (41,918) 01-09 Various Public Improvements & Acquisitions 2,933 5-10 Various Public Improvements & Acquisitions 3,313 2-11/7-11 Various Public Improvements, the Acq. 6 New Automotive Vehicle and Addition to the Waldwick Public Library 11,788 2-13 Various Public Improvements & Acquisitions 23,470 1-15 Various Public Improvements & Acquisitions 23,470 1-15 Various Public Improvements & Acquisitions 23,470 1-16/10-17 Various Public Improvements & Acquisitions 23,270 1-18 Various Public Improvem | Capital Imp | rovement Fur | nd | 91,960 |
| Due from Current Fund (404,063) Due from Municipal Open Space Trust Fund (120,900) Due from Other Trust Fund (50) Reserve for Payment of Debt Service 34,536 Reserve for Pistol Range 31,396 Improvement Authorizations: Ord, No. Improvement Description 2-96 Various Improvements and Acq. of Equipment 6,700 6-06/20-06 Various Public Improvements & Acquisitions (41,918) 01-09 Various Public Improvements & Acquisitions 2,933 5-10 Various Public Improvements, the Acq. 7 New Additional or Replacement Equip. a New Automotive Vehicle and Addition to the Waldwick Public Library 11,788 2-13 Various Public Improvements & Acquisitions 23,470 1-15 Various Public Improvements & Acquisitions 23,470 1-16/10-17 Various Public Improvements & Acquisitions 23,476 1-18 Various Public Improvements & Acquisitions 25,178 1-17 Various Public Improvements & Acquisitions 3,221 01-18 Various Public Improvements & Acquisitions 17,409 | Grant and O | ther Receiva | bles | (174,541) |
| Due from Municipal Open Space Trust Fund (50) Due from Other Trust Fund (50) Reserve for Payment of Debt Service 34,536 Reserve for Pistol Range 31,396 Improvement Authorizations: Ord. No. Improvement Description 2-96 Various Improvements and Acq. of Equipment 6,700 6-06/20-06 Various Public Improvements & Acquisitions (41,918) 5-10 Various Public Improvements & Acquisitions 2,933 2-11/7-11 Various Public Improvements & Acquisitions 5,313 2-11/7-11 Various Public Improvements & Acquisitions 11,788 2-13 Various Public Improvements & Acquisitions 23,470 1-15 Various Public Improvements & Acquisitions 23,470 1-16/10-17 Various Public Improvements & Acquisitions 25,178 1-17 Various Public Improvements & Acquisitions 3,221 01-18 Various Public Improvements & Acquisitions 3,221 01-19 Various Public Improvements & Acquisitions 3,221 01-19 Various Public Improvements & Acquisitions 3,221 | | • | | 1,679,088 |
| Due from Other Trust Fund (50) Reserve for Payment of Debt Service 34,356 Reserve for Payment of Debt Service 31,396 Improvement Authorizations: | Due from C | urrent Fund | | (404,063) |
| Reserve for Payment of Debt Service 34,536 Reserve for Pistol Range 31,396 Improvement Authorizations: Ord. No. Improvement Description 2-96 Various Improvements and Acq. of Equipment 6,700 6-06/20-06 Various Public Improvements & Acquisitions (41,918) 01-09 Various Public Improvements & Acquisitions 2,933 5-10 Various Public Improvements, the Acq. of New Additional or Replacement Equip., a New Automotive Vehicle and Addition to the Waldwick Public Library 11,788 2-13 Various Public Improvements & Acquisitions 23,470 1-15 Various Public Improvements & Acquisitions 23,470 1-17 Various Public Improvements & Acquisitions 25,178 1-17 Various Public Improvements & Acquisitions 3,221 10-18 Various Public Improvements & Acquisitions 172,409 12-18/22-18 Various Public Improvements Acquisitions 20-19 Various Public Improvements Acquisitions 07-19 Various Public Improvements 20,9853 07-19 Various Public Improvements Acq | | | • | (120,900) |
| Reserve for Pistol Range 31,396 Improvement Authorizations: Ord. No. Improvement Description 2-96 Various Improvements & Acquisitions (41,918) 01-09 Various Public Improvements & Acquisitions 2,933 5-10 Various Public Improvements, & Acq. Of Equip. 5,313 2-11/7-11 Various Public Improvements, the Acq. 6 New Additional or Replacement Equip., 11,788 2-13 Various Public Improvements & Acquisitions 23,470 1-15 Various Public Improvements & Acquisitions 23,470 1-15 Various Public Improvements & Acquisitions 25,178 1-17 Various Public Improvements & Acquisitions 3,221 01-18 Various Public Improvements & Acquisitions 3,221 01-18 Various Public Improvements & Acquisitions 172,409 12-18/22-18 Various Public Improvements Acquisitions 02-19 Various Public Improvements Acquisitions 07-19 Various Public Improvements 20,825 | | | | |
| Improvement Authorizations: Ord. No. Improvement Description | | • | | |
| Ord. No. Improvement Description 2-96 Various Improvements and Acq. of Equipment 6,700 6-06/20-06 Various Public Improvements & Acquisitions (41,918) 01-09 Various Public Improvements & Acquisitions 2,933 5-10 Various Public Improvements, the Acq. of Equip. 5,313 2-11/7-11 Various Public Improvements & Acquisitions 11,788 2-13 New Additional or Replacement Equip., a New Automotive Vehicle and Addition to the Waldwick Public Library 11,788 2-13 Various Public Improvements & Acquisitions 23,470 1-15 Various Public Improvements & Acquisitions 25,178 1-16/10-17 Various Public Improvements & Acquisitions 25,178 1-17 Various Public Improvements & Acquisitions 3,221 01-18 Various Public Improvements 20,072 02-19 Various Public Improvements 20,072 02-19 Various Public Improvements 20,973 07-19 Various Public Improvements 20,853 07-19 Various Public Improvements 20,853 08-20 Various Public Improveme | Reserve for | Pistol Range | | 31,396 |
| No. Improvement Description 2-96 Various Improvements and Acq. of Equipment 6,700 6-06/20-06 Various Public Improvements & Acquisitions (41,918) 01-09 Various Public Improvements & Acquisitions 2,933 5-10 Various Public Improvements, the Acq. 5,313 2-11/7-11 Various Public Improvements, the Acq. 6,700 of New Additional or Replacement Equip., a New Automotive Vehicle and Addition to the Waldwick Public Library 11,788 2-13 Various Public Improvements & Acquisitions 23,470 1-15 Various Public Improvements & Acquisitions 23,470 1-16/10-17 Various Public Improvements & Acquisitions 25,178 1-17 Various Public Improvements & Acquisitions 3,221 01-18 Various Public Improvements & Acquisitions 172,409 02-19 Various Public Improvements 20,072 02-19 Various Public Improvements 20,972 03-19 Various Public Improvements 20,9853 07-19 Various Public Improvements 20,9853 07-20 Various Public Improvements & Acquisitions <td>Improvemer</td> <td>nt Authorizati</td> <td>ions:</td> <td></td> | Improvemer | nt Authorizati | ions: | |
| No. Improvement Description 2-96 Various Improvements and Acq. of Equipment 6,700 6-06/20-06 Various Public Improvements & Acquisitions (41,918) 01-09 Various Public Improvements & Acquisitions 2,933 5-10 Various Public Improvements, the Acq. 5,313 2-11/7-11 Various Public Improvements, the Acq. 6 New Additional or Replacement Equip., a New Automotive Vehicle and Addition to the Waldwick Public Library 11,788 2-13 Various Public Improvements & Acquisitions 23,470 1-15 Various Public Improvements & Acquisitions 25,178 1-17 Various Public Improvements & Acquisitions 25,178 1-17 Various Public Improvements & Acquisitions 3,221 01-18 Various Public Improvements & Acquisitions 172,409 02-19 Various Public Improvements 20,072 02-19 Various Public Improvements 20,972 02-19 Various Public Improvements 20,9853 07-19 Various Public Improvements 20,9853 07-19 Various Public Improvements 22,882 08-20 </td <td></td> <td>Ord.</td> <td></td> <td></td> | | Ord. | | |
| 6-06/20-06 Various Public Improvements & Acquisitions (41,918) 01-09 Various Public Improvements & Acquisitions 2,933 5-10 Various Public Improvements, the Acq. 5,313 2-11/7-11 Various Public Improvements, the Acq. | | | Improvement Description | • |
| 6-06/20-06 Various Public Improvements & Acquisitions (41,918) 01-09 Various Public Improvements & Acquisitions 2,933 5-10 Various Public Improvements, the Acq. 5,313 2-11/7-11 Various Public Improvements, the Acq. | | | | 4 |
| 01-09 Various Public Improvements & Acquisitions 2,933 5-10 Various Public Improvements, & Acq. Of Equip. 5,313 2-11/7-11 Various Public Improvements, the Acq. of New Additional or Replacement Equip., a New Automotive Vehicle and Addition to the Waldwick Public Library 11,788 2-13 Various Public Improvements & Acquisitions 23,470 1-15 Various Public Improvements & Acquisitions 44,472 1-16/10-17 Various Public Improvements & Acquisitions 25,178 1-17 Various Public Improvements & Acquisitions 3,221 01-18 Various Public Improvements & Acquisitions 172,409 12-18/22-18 Various Public Improvements 20,072 02-19 Various Public Improvements 20,972 07-19 Various Public Improvements 209,853 07-19 Various Public Improvements 10,000 02-20 Various Public Improvements & Acquisitions 22,882 08-20 Various Public Improvements & Acquisitions 237,774 | | | | |
| 5-10 Various Public Improvements, the Acq. 5,313 2-11/7-11 Various Public Improvements, the Acq. 6 New Additional or Replacement Equip., 11,788 2-13 Narious Public Improvements & Acquisitions 23,470 1-15 Various Public Improvements & Acquisitions 44,472 1-16/10-17 Various Public Improvements & Acquisitions 25,178 1-17 Various Public Improvements & Acquisitions 3,221 01-18 Various Public Improvements & Acquisitions 172,409 12-18/22-18 Various Public Improvements 20,072 02-19 Various Public Improvements 8,777 03-19 Various Public Improvements 20,9853 07-19 Various Public Improvements 10,000 02-20 Various Public Improvements & Acquisitions 183,137 07-20/11-20 Various Public Improvements & Acquisitions 237,774 | | | | |
| 2-11/7-11 Various Public Improvements, the Acq. of New Additional or Replacement Equip., a New Automotive Vehicle and Addition to the | | | | |
| of New Additional or Replacement Equip., a New Automotive Vehicle and Addition to the Waldwick Public Library 11,788 2-13 Various Public Improvements & Acquisitions 23,470 1-15 Various Public Improvements & Acquisitions 44,472 1-16/10-17 Various Public Improvements & Acquisitions 25,178 1-17 Various Public Improvements & Acquisitions 3,221 01-18 Various Public Improvements 20,072 02-19 Various Public Improvements 20,072 02-19 Various Public Improvements 8,777 03-19 Various Public Improvements 209,853 07-19 Various Public Improvements 10,000 02-20 Various Public Improvements & Acquisitions 183,137 07-20/11-20 Various Public Improvements & Acquisitions 237,774 | | | | 5,313 |
| a New Automotive Vehicle and Addition to the Waldwick Public Library 2-13 Various Public Improvements & Acquisitions 1-15 Various Public Improvements & Acquisitions 1-16/10-17 Various Public Improvements & Acquisitions 1-17 Various Public Improvements & Acquisitions 1-18 Various Public Improvements & Acquisitions 172,409 12-18/22-18 Various Public Improvements 20,072 02-19 Various Public Improvements 20,072 02-19 Various Public Improvements 3,777 03-19 Various Public Improvements 209,853 07-19 Various Public Improvements 10,000 02-20 Various Public Improvements 22,882 08-20 Various Public Improvements & Acquisitions 183,137 07-20/11-20 Various Public Improvements & Acquisitions 237,774 | 2-11//-11 | | | |
| Waldwick Public Library 11,788 2-13 Various Public Improvements & Acquisitions 23,470 1-15 Various Public Improvements & Acquisitions 44,472 1-16/10-17 Various Public Improvements & Acquisitions 25,178 1-17 Various Public Improvements & Acquisitions 3,221 01-18 Various Public Improvements & Acquisitions 172,409 12-18/22-18 Various Public Improvements 20,072 02-19 Various Public Improvements 8,777 03-19 Various Public Improvements 209,853 07-19 Various Public Improvements 10,000 02-20 Various Public Improvements & Acquisitions 22,882 08-20 Various Public Improvements & Acquisitions 183,137 07-20/11-20 Various Public Improvements & Acquisitions 237,774 | | | | |
| 2-13Various Public Improvements & Acquisitions23,4701-15Various Public Improvements & Acquisitions44,4721-16/10-17Various Public Improvements & Acquisitions25,1781-17Various Public Improvements & Acquisitions3,22101-18Various Public Improvements & Acquisitions172,40912-18/22-18Various Public Improvements20,07202-19Various Public Improvements8,77703-19Various Public Improvements209,85307-19Various Public Improvements10,00002-20Various Public Improvements22,88208-20Various Public Improvements & Acquisitions183,13707-20/11-20Various Public Improvements & Acquisitions237,774 | | | | 11 700 |
| 1-15Various Public Improvements & Acquisitions44,4721-16/10-17Various Public Improvements & Acquisitions25,1781-17Various Public Improvements & Acquisitions3,22101-18Various Public Improvements & Acquisitions172,40912-18/22-18Various Public Improvements20,07202-19Various Public Improvements8,77703-19Various Public Improvements209,85307-19Various Public Improvements10,00002-20Various Public Improvements & Acquisitions22,88208-20Various Public Improvements & Acquisitions183,13707-20/11-20Various Public Improvements & Acquisitions237,774 | 2.12 | | • | • |
| 1-16/10-17Various Public Improvements & Acquisitions25,1781-17Various Public Improvements & Acquisitions3,22101-18Various Public Improvements & Acquisitions172,40912-18/22-18Various Public Improvements20,07202-19Various Public Improvements8,77703-19Various Public Improvements209,85307-19Various Public Improvements10,00002-20Various Public Improvements22,88208-20Various Public Improvements & Acquisitions183,13707-20/11-20Various Public Improvements & Acquisitions237,774 | | | | • |
| 1-17 Various Public Improvements & Acquisitions 3,221 01-18 Various Public Improvements & Acquisitions 172,409 12-18/22-18 Various Public Improvements 20,072 02-19 Various Public Improvements 8,777 03-19 Various Public Improvements 209,853 07-19 Various Public Improvements 10,000 02-20 Various Public Improvements 22,882 08-20 Various Public Improvements & Acquisitions 183,137 07-20/11-20 Various Public Improvements & Acquisitions 237,774 | | | | * |
| 01-18 Various Public Improvements & Acquisitions 172,409 12-18/22-18 Various Public Improvements 20,072 02-19 Various Public Improvements 8,777 03-19 Various Public Improvements 209,853 07-19 Various Public Improvements 10,000 02-20 Various Public Improvements 22,882 08-20 Various Public Improvements & Acquisitions 183,137 07-20/11-20 Various Public Improvements & Acquisitions 237,774 | | | | |
| 12-18/22-18 Various Public Improvements 20,072 02-19 Various Public Improvements 8,777 03-19 Various Public Improvements 209,853 07-19 Various Public Improvements 10,000 02-20 Various Public Improvements 22,882 08-20 Various Public Improvements & Acquisitions 183,137 07-20/11-20 Various Public Improvements & Acquisitions 237,774 | | | | |
| 02-19Various Public Improvements8,77703-19Various Public Improvements209,85307-19Various Public Improvements10,00002-20Various Public Improvements22,88208-20Various Public Improvements & Acquisitions183,13707-20/11-20Various Public Improvements & Acquisitions237,774 | |) | | • |
| 03-19Various Public Improvements209,85307-19Various Public Improvements10,00002-20Various Public Improvements22,88208-20Various Public Improvements & Acquisitions183,13707-20/11-20Various Public Improvements & Acquisitions237,774 | |) | | |
| 07-19Various Public Improvements10,00002-20Various Public Improvements22,88208-20Various Public Improvements & Acquisitions183,13707-20/11-20Various Public Improvements & Acquisitions237,774 | | | | · · · · · · · · · · · · · · · · · · · |
| 02-20Various Public Improvements22,88208-20Various Public Improvements & Acquisitions183,13707-20/11-20Various Public Improvements & Acquisitions237,774 | | | | |
| 08-20Various Public Improvements & Acquisitions183,13707-20/11-20Various Public Improvements & Acquisitions237,774 | | | - | · · |
| 07-20/11-20 Various Public Improvements & Acquisitions 237,774 | | | | |
| \$ 2,668,294 | |) | | |
| $\psi = 2;000;274$ | | | | \$ 2,668,294 |

BOROUGH OF WALDWICK STATEMENT OF DUE TO CURRENT FUND

| Balance, January 1, 2020 (Due to) | | | \$ | 15,357 |
|---|-------|------------------------------|-----------|-------------------|
| Increased by: Interest on Investments | | | | 23,966 |
| Decreased by: 2020 Budget Appropriation Notes Paid by General Capital Fund Cash Disbursements | \$ | 283,808 132,800 26,778 | | 39,323 443,386 |
| Balance, December 31, 2020 (Due from) | | | \$ | 404,063 |
| CTATEMENT OF DUE EDOM MUNICIPAL ODEN CDACE | Thuca | LEUND | | EXHIBIT C-5 |
| STATEMENT OF DUE FROM MUNICIPAL OPEN SPACE | IKUSI | FUND | | |
| Balance, January 1, 2020 | | | \$ | 33,500 |
| Increased by: Improvement Authorizations Funded by Municipal Open Space | | | | 87,400 |
| Balance, December 31, 2020 | | | <u>\$</u> | 120,900 |
| STATEMENT OF DUE FROM OTHER TRUST F | FUND | | | EXHIBIT C-6 |
| | | | | _ |
| Balance, January 1, 2020 | | | \$ | 50 |
| Balance, December 31, 2020 | | | <u>\$</u> | 50 |

BOROUGH OF WALDWICK STATEMENT OF DEFERRED CHARGES TO FUTURE TAXATION - FUNDED

| Balance, January 1, 2020 | \$ 3,835,03 | 5 |
|---|----------------------------------|---|
| Increased by: Serial Bonds Issued | 6,978,00 | 0 |
| | 10,813,03 | 5 |
| Decreased by: 2020 Budget Appropriation Bond Principal Loan Principal | \$ 1,217,000 <u>9,273</u> | 3 |
| Balance, December 31, 2020 | \$ 9,586,76 | 2 |

BOROUGH OF WALDWICK STATEMENT OF DEFERRED CHARGES TO FUTURE TAXATION - UNFUNDED

| | | | | | | | | | | | | | | | Analysis (| of Balano | ce |
|--------------------|--|-------------------------------|-----------|----------------------|----|--------------------------------------|----|-------------------------------|-------------------------------|-------|----------------------|----|----------------------------------|-----|------------|-----------|----------------------------------|
| Ord. <u>No.</u> | Improvement Description | Balance, anuary 1, 2020 | <u>Au</u> | 2020 thorizations | b | otes Paid y Budget propriation | S | Serial Bonds <u>Issued</u> | Funded by Budget opropriation | Impre | ovement orization | D | Balance, eccember 31, 2020 | Exp | enditures | Impro | xpended ovement orizations |
| 6-06/20-06 | Various Public Improvements & Acquisitions | \$ 72,625 | | | | | | | \$ 24,500 | \$ | 6,207 | \$ | 41,918 | \$ | 41,918 | | |
| 1-15 | Various Public Improvements & Acquisitions | 701,200 | | | | | \$ | 701,200 | | | - | | ŕ | | • | | |
| 11-15 | Various Public Improvements | 7,807 | | | | | | 7,807 | | | | | | | | | |
| 1-16 | Various Public Improvements & Acquisitions | 807,300 | | | | | | 807,300 | | | | | | | | | |
| 16-16 | Various Public Improvements & Acquisitions | 164,480 | | - | | | | 164,480 | | | | | | | | | |
| 1-17 | Various Public Improvements & Acquisitions | 756,800 | | | \$ | 132,800 | | 624,000 | | | | | | | | | |
| 18-17 | Various Public Improvements | 70,800 | | | | | | 70,800 | | | | | | | | | |
| 1-18 | Various Public Improvements & Acquisitions | 713,160 | | | | | | 713,160 | | | | | | | | | |
| 3-19 | Various Public Improvements & Acquisitions | 1,439,725 | | | | | | 1,439,725 | | | | | | | | | |
| 2-20 | Various Public Improvements | | \$ | 431,000 | | | | 431,000 | | | | | | | | | |
| 8-20 | Various Public Improvements & Acquisitions | _ | | 2,019,130 | * | | _ | 2,018,528 | | | | | 602 | | - | \$ | 602 |
| | | \$ 4,733,897 | \$ | 2,450,130 | \$ | 132,800 | \$ | 6,978,000 | \$ 24,500 | \$ | 6,207 | \$ | 42,520 | \$ | 41,918 | \$ | 602 |

BOROUGH OF WALDWICK STATEMENT OF GRANT AND OTHER RECEIVABLES

| | | | Pepartment Protection | | Department ansportation | | epartment asportation | c | | | | | of Bergen | | | | |
|---|------------------------|------------|--------------------------|------|----------------------------|---------------|--------------------------|------------|------------|------------|------------|------|-----------|--------|-----------|------|--------------------|
| | <u>Total</u> | <u>Ord</u> | No. 2-13 | Ord. | No. 18-17 | <u>Ord. 1</u> | No. 01-18 | <u>Ord</u> | . No. 3-14 | Ord. No. 1 | <u>-15</u> | Ord. | No. 9-15 | Ord. N | No. 11-15 | Ord. | No. 20-02 |
| Balance, January 1, 2020 | \$ 174,470 | \$ | 46,371 | \$ | 29,879 | \$ | 55,630 | \$ | 28,619 | \$ 7 | ,633 | \$ | 1,138 | \$ | 5,200 | | |
| Increased by: Grants Awarded | 397,000 571,470 | | 46,371 | | 29,879 | | <u>-</u> 55,630 | | 28,619 | | 7,633 | | 1,138 | | 5,200 | \$ | 397,000 397,000 |
| Decreased by: Collections: Cash Receipts Cancelled | 315,530 81,399 | | - 22,901 | | - 29,879 | | - | | 28,619 | | - | | - - | | - - | | 315,530 |
| Balance, December 31, 2020 | \$ 174,541 | \$ | 23,470 | \$ | | \$ | 55,630 | \$ | - | \$ 7 | ,633 | \$ | 1,138 | \$ | 5,200 | \$ | 81,470 |

BOROUGH OF WALDWICK STATEMENT OF GENERAL SERIAL BONDS

Maturities of

| <u>Purpose</u> | Date of <u>Issue</u> | Original <u>Issue</u> | Bonds Outstanding December 31, 2020 Date Amount | | Interest Rate | Balance, t January 1, <u>2020</u> | | Increased | ed <u>Decreased</u> | | Balance, cember 31, 2020 |
|----------------------|----------------------|--------------------------|--|-------------------------------|--|---|-----------|--------------|---------------------|-----------|--------------------------------|
| General Improvements | 4/15/2008 \$ | 8,127,000 | | | | \$ | 802,000 | | \$ | 802,000 | |
| General Improvements | 11/1/2014 | 4,508,000 | 11/1/2021-23 11/1/2024-25 11/1/2026 | - | 2.000 % 2.500 2.500 | | 2,933,000 | | | 415,000 | \$ 2,518,000 |
| General Improvements | 7/15/2020 | 6,978,000 | 7/15/2021 7/15/2022 7/15/2023-24 7/15/2025 7/15/2026 7/15/2027 7/15/2028-29 7/15/2030 | 725,000 725,000 650,000 | 0.050 0.050 0.050 1.000 1.500 2.000 2.000 2.000 | | | \$ 6,978,000 | | | 6,978,000 |
| | | | | | | \$ | 3,735,000 | \$ 6,978,000 | \$ | 1,217,000 | \$ 9,496,000 |

BOROUGH OF WALDWICK STATEMENT OF NEW JERSEY ENVIRONMENTAL INFRASTRUCTURE (NJEIT) LOAN PAYABLE

| Balance, January 1, 2020 | \$ 100,035 |
|---|------------------------|
| Decreased by: Paid by Budget Appropriation | 9,273 |
| Balance, December 31, 2020 | \$ 90,762 |
| Analysis of Balance NJEIT - Fund Loan NJEIT- Trust Loan | \$ 40,792 49,970 |
| | \$ 90,762 |

BOROUGH OF WALDWICK STATEMENT OF BOND ANTICIPATION NOTES

| Ord. | Improvement Description | Date of Issue of Original Note | Date of <u>Issue</u> | Date of Maturity | Interest <u>Rate</u> | | Balance, January 1, 2020 | <u>Decreased</u> | Balance, December 31, 2020 |
|-------|--|--------------------------------|-------------------------|------------------|---|----------|--------------------------------|---|----------------------------|
| 1-15 | Various Public Improvements & Acquisitions | 7/30/2015 | 7/26/2019 | 7/24/20/20 | 2.00 | % \$ | 701,200 | \$ 701,200 | |
| 11-15 | Various Public Improvements | 7/30/2015 | 7/26/2019 | 7/24/2020 | 2.00 | | 45,308 | 45,308 | |
| 1-16 | Various Public Improvements & Acquisitions | 11/10/2016 | 7/26/2019 | 7/24/2020 | 2.00 | | 807,300 | 807,300 | |
| 16-16 | Various Public Improvements & Acquisitions | 11/10/2016 | 7/26/2019 | 7/24/2020 | 2.00 | | 164,480 | 164,480 | |
| 1-17 | Various Public Improvements & Acquisitions | 12/12/2017 | 7/26/2019 | 7/24/2020 | 2.00 | | 756,800 | 756,800 | |
| 18-17 | Various Public Improvements | 12/12/2017 | 7/26/2019 | 7/24/20/20 | 2.00 | | 70,800 | 70,800 | |
| 1-18 | Various Public Improvements & Acquisitions | 7/27/2018 | 7/26/2019 | 7/24/20/20 | 2.00 | | 728,000 | 728,000 | |
| 3-19 | Various Public Improvements & Acquisitions | 7/27/2018 | 7/26/2019 | 7/24/2020 | 2.00 | | 1,439,725 | 1,439,725 | |
| | | | | | | \$ | 4,713,613 | <u>\$ 4,713,613</u> | <u>-</u> |
| | | | | | Cash Disburs Paid by Cap Due from C | ital Cas | sh | \$ 4,580,813 132,800 \$ 4,713,613 | |

BOROUGH OF WALDWICK STATEMENT OF IMPROVEMENT AUTHORIZATIONS

| | | | | 2020 Authorizations | | | | | | | | | | | | | | |
|-------------|---|------------|-----------------|---------------------|---------|--------|-----------------|---------|-------|-------------------|-----------|--------------|----|-------------|--------------|-----------|----------|-----------------|
| | | | - | Down- | | | Deferred | | | | | | | | | | | |
| | | | | payment or | | | Charges | Grant | ts | | | r | | | | | | |
| | | Bala | ance, | Capital | | | to Future | Receiva | able | Open | Car | ncelled | (| Cancelled | | | Bala | nce, |
| Ord. | | January | 1, 2020 | Impvt. | Capital | | Taxation | and Ot | her | Space | Ac | counts | Im | provement | Paid or | | December | 31, 2020 |
| No. | Improvement Description | Funded | <u>Unfunded</u> | Fund | Surplus | i | <u>Unfunded</u> | Receiva | bles | Trust Fund | <u>Pa</u> | <u>yable</u> | Au | thorization | Charged | | Funded | <u>Unfunded</u> |
| | | | | | | | | | | | | | | | | | | |
| 02-96 | Various Impvts. & Acq. of Equip. | \$ 5,474 | | | | | | | | | \$ | 6,700 | \$ | 5,474 | | \$ | 6,700 | |
| 9-98/14-98/ | | | | | | | | | | | | | | | | | | |
| 21-98/8-00 | Various Improvements & Acq. Of Equipment | 4,775 | | | | | | | | | | | | 775 | \$ 4,000 |) | | |
| 04-03 | Renovation and Improvement of Signal Tower | 822 | | | | | | | | | | | | 822 | | | | |
| 05-05 | Various Public Improvements & Acquisitions | 1,529 | | | | | | | | | | | | 1,529 | | | | |
| 06-06/20-06 | Various Public Improvements & Acquisitions | | \$ 6,207 | | | | | | | | | | | 6,207 | | | | |
| 02-07 | Various Public Improvements & Acquisitions | 1,773 | | | | | | | | | | | | 1,773 | | | | |
| 01-08 | Various Public Improvements and the Acq. | | | | | | | | | | | | | | | | | |
| | of New, Additional or Replacement Equip. | 16,424 | | | | | | | | | | | | 16,424 | | | | |
| 01-09 | Various Public Improvements and the Acq. | | | | | | | | | | | | | | | | | |
| | of New, Additional or Replacement Equip. | 2,933 | | | | | | | | | | | | | | | 2,933 | |
| 05-10 | Various Public Impyts. & Acq. Of Equip. | 15,021 | | | | | | | | | | 2,149 | | 11,857 | | | 5,313 | |
| 2-11/7-11 | Various Public Improvements, the Acq. | 15,021 | | | | | | | | | | -, | | , | | | 2,212 | |
| 2-11/7-11 | | | | | | | | | | | | | | | | | | |
| | of New Additional or Replacement Equip., | | | | | | | | | | | | | | | | | |
| | a New Automotive Vehicle and Addition to the | | | | | | | | | | | | | | | | | |
| | Waldwick Public Library | 11,788 | | | | | | | | | | | | | | | 11,788 | |
| 2-12 | Various Public Improvements, the Acq. of New, | | | | | | | | | | | | | | | | | |
| | Additional or Replacement Equip., and New | | | | | | | | | | | | | | | | | |
| | Automotive Vehicles | 2,813 | | | | | | | | | | | | 2,712 | 101 | | | |
| 2-13 | Various Public Improvements & Acquisitions | 76,773 | | | | | | | | | | | | 53,303 | | | 23,470 | |
| 3-14 | Various Public Improvements & Acquisitions | 36,700 | | | | | | | | | | | | 36,229 | 471 | | | |
| 7-14 | Various Public Improvements | 1,967 | | | | | | | | | | | | 1,967 | | | | |
| 1-15 | Various Public Improvements & Acquisitions | | 97,358 | | | | | | | | | | | 20,305 | 32,581 | | 44,472 | |
| 4-15 | Various Public Improvements | 1,164 | | | | | | | | | | | | - 391 | 773 | | | |
| 5-15/3-17 | Various Improvements to Maintain the Police | | | | | | | | | | | | | | | | | |
| | Training Facility | 146,382 | | | | | | | | | | | | | 146,382 | | | |
| 11-15 | Various Public Improvements | | 1,151 | | | | | | | | | | | | 1,151 | | | |
| 1-16/10-17 | Various Public Improvements & Acquisitions | | 44,488 | | | | | | | | | | | 19,310 | | | 25,178 | |
| 3-16 | Various Public Improvements | 3,850 | | | | | | | | | | | | | 3,850 |) | | |
| 16-16 | Various Public Improvements & Acquisitions | | 65,538 | | | | | | | | | | | 60,832 | 4,706 | | | |
| 1-17 | Various Public Improvements & Acquisitions | | 9,716 | | | | | | | | | | | 5,500 | 995 | | 3,221 | |
| 4-17 | Various Improvements | 6,727 | | | | | | | | | | | | | 6,727 | | | |
| 18-17 | Various Public Improvements | • | 63,353 | | | | | | | | | | | 63,353 | | | | |
| 01-18 | Various Public Improvements & Acquisitions | | 191,294 | | | | | | | | | | | • | 18,885 | | 172,409 | |
| 12-18/22-18 | Various Public Improvements | 30,681 | | | | | | | | | | | | 3,190 | 7,419 | | 20,072 | |
| 02-19 | Various Public Improvements & Acquisitions | 49,010 | | | | | | | | | | | | 1,820 | 38,413 | | 8,777 | |
| 03-19 | Various Public Improvements & Acquisitions | 17,010 | 486,020 | | | | | | | | | | | 199 | 275,968 | | 209,853 | |
| 07-19 | Various Public Improvements & Acquisitions | 33,500 | 100,020 | | | | | | | | | | | *** | 23,500 | | 10,000 | |
| 02-20 | Various Public Improvements | 55,500 | | \$ 22,000 | | 4 | 431,000 | \$ 30 | 7,000 | | | | | | 827,118 | | 22,882 | |
| 08-20 | Various Public Improvements & Acquisitions | | | 106,270 | | • | 2,019,130 | Ψ 57 | ,,000 | | | | | | 1,941,661 | | | \$ 602 |
| | Various Public Improvements & Acquisitions | _ | _ | 166,400 | \$ 55. | 200 | 2,017,150 | | _ | \$ 87,400 | | _ | | _ | 71,226 | | 237,774 | - |
| 7-20/11-20 | various i aone improvements & Acquisitions | | | 100,400 | 3 | ,200 | | | | 3 07,700 | | | | | 71,220 | | 231,114 | |
| | | 0 450 106 | 0 065 105 | Ø 204 670 | | 200 | 0.450.130 | e 20 | 7 000 | e 07.400 | • | 0.040 | • | 212.070 | D 2 405 027 | | 007.070 | |
| | | \$ 450,106 | \$ 965,125 | \$ 294,670 | \$ 55, | ,200 9 | 2,450,130 | \$ 39 | 7,000 | \$ 87,400 | \$ | 8,849 | \$ | 313,972 | \$ 3,405,927 | <u>\$</u> | 987,979 | \$ 602 |
| | | | | | | | | | | | | | | | | | | |
| | | | | | | | | | | Cash Disbursemen | its | | | | \$ 1,726,839 | | | |
| | | | | | | | | | | Accounts Payable | | | | | 1,679,088 | | | |
| | | | | | | | | | | | | | | | \$ 3,405,927 | - | | |
| | | | | | | | | | | | | | | | | | | |
| | | | | | | | | | | Fund Balance | | | \$ | 226,366 | | | | |
| | | | | | | | | | | Grants Receivable | e | | | 81,399 | | | | |
| | | | | | | | | | | Deferred Charges | - Unfund | ed | | 6,207 | | | | |
| | | | | | | | | | | | | | \$ | 313,972 | | | | |
| | | | | | | | | | | | | | | | | | | |

BOROUGH OF WALDWICK STATEMENT OF ACCOUNTS PAYABLE

| Balance, January 1, 2020 | | \$ | 586,504 |
|---|-----|----------------|----------------------|
| Increased by: Charges to Improvement Authorizations | | ***** | 1,679,088 |
| Decreased by: Cash Disbursements Cancelled | | 7,655 5,849 | 2,265,592 586,504 |
| Balance, December 31, 2020 | | <u>\$</u> | 1,679,088 |
| STATEMENT OF RESERVE FOR PAYMENT OF DEBT SERV | TCE | E | XHIBIT C-15 |
| Balance, January 1, 2020 | | \$ | 34,536 |
| Balance, December 31, 2020 | | <u>\$</u> | 34,536 |
| STATEMENT OF RESERVE FOR PISTOL RANGE | | E | XHIBIT C-16 |
| Balance, January 1, 2020 | | \$ | 24,536 |
| Increased by: 2019 Budget Appropriation - Interlocal Agreement | | | 6,860 |
| Balance, December 31, 2020 | | <u>\$</u> | 31,396 |
| STATEMENT OF CAPITAL IMPROVEMENT FUND | | E | KHIBIT C-17 |
| Balance, January 1, 2020 | | \$ | 102,822 |
| Increased by: 2020 Budget Appropriation | | | 283,808 |
| | | | 386,630 |
| Decreased by: Appropriation to Finance Improvement Authorizations | | | 294,670 |
| Balance, December 31, 2020 | | <u>\$</u> | 91,960 |

BOROUGH OF WALDWICK STATEMENT OF BONDS AND NOTES AUTHORIZED BUT NOT ISSUED

| Ord. <u>No.</u> | | Balance, anuary 1, 2020 | 2020 Authori- zations | S | erial Bonds <u>Issued</u> | Impi | orizations | b | Funded y Budget propriation | De | Balance, ecember 31, 2020 |
|---------------------|---|-------------------------------|------------------------------|----|------------------------------|------|------------|----------|-----------------------------------|----------|---------------------------|
| 6-06/20-06 02-20 | Various Public Improvements & Acquisitions Various Public Improvements & Acquisitions | \$ 72,625 | \$ 431,000 | \$ | 431,000 | \$ | 6,207 | \$ | 24,500 | \$ | 41,918 |
| 08-20 | Various Public Improvements & Acquisitions | \$ 72,625 | \$ 2,019,130 2,450,130 | \$ | 2,018,528 2,449,528 | \$ | 6,207 | <u> </u> | 24,500 | <u> </u> | 42,520 |

WATER UTILITY FUND

BOROUGH OF WALDWICK STATEMENT OF WATER UTILITY CASH - WATER COLLECTOR-TREASURER

| | <u>Ope</u> | rating | <u>Capital</u> | | | | | |
|---|--------------|--------------|----------------|------------|--|--|--|--|
| Balance, January 1, 2020 | | \$ 1,642,551 | | \$ 193,151 | | | | |
| Increased by: | | | | | | | | |
| Consumer Accounts Receivable | \$ 1,907,254 | | | | | | | |
| Fire Hydrant Service | 25,000 | | | | | | | |
| Miscellaneous | 19,958 | | | | | | | |
| Water Overpayments | 3,823 | | | | | | | |
| Prepaid Water Rents | 5,552 | | | | | | | |
| Reserve for Redeemed Tax Title Liens | 218 | | | | | | | |
| Serial Bonds Issued | | | \$ 1,017,000 | | | | | |
| Premium on Sale of Bonds | | | 10,170 | | | | | |
| Interest on Investments | | | 3,505 | | | | | |
| Receipts from Water Utility Capital Fund | 3,213 | | | | | | | |
| | | 1,965,018 | | 1,030,675 | | | | |
| | | 3,607,569 | | 1,223,826 | | | | |
| Decreased by: | | | | , , | | | | |
| 2020 Budget Appropriations | 1,490,206 | | | | | | | |
| 2019 Appropriation Reserves | 58,293 | | | | | | | |
| Accounts Payable | 85,673 | | 15,667 | | | | | |
| Water Overpayments Refunded | 145 | | | | | | | |
| Improvement Authorizations | | | 218,160 | | | | | |
| Interest on Bonds and Notes | 22,911 | | , | | | | | |
| Interest on Water Loan | 18,043 | | | | | | | |
| Bond Anticipation Notes | , | | 595,547 | | | | | |
| Payments to Water Utility Operating Fund | | | 3,213 | | | | | |
| Payments for Water Utility Operating Fund | - | | 4,840 | | | | | |
| | | 1,675,271 | | 837,427 | | | | |
| Balance, December 31, 2020 | | \$ 1,932,298 | | \$ 386,399 | | | | |

BOROUGH OF WALDWICK ANALYSIS OF WATER UTILITY CAPITAL CASH

| | Balance, December 31, 2020 | | | | |
|-------------------------|--|-----------|---|--|--|
| Due From Accounts | approvement Fund Water Utility Operating Fund | \$ | 34,778 14,643 (4,531) 103,822 4,008 | | |
| Ord. <u>No.</u> | Improvement Description | | | | |
| 2-17 | Various Public Improvements & Acquisitions | | 5,005 | | |
| 04-19 | Various Public Improvements & Acquisitions | | 5,701 | | |
| 09-20 | Various Public Improvements & Acquisitions | | 222,973 | | |
| | | <u>\$</u> | 386,399 | | |
| | | EX | HIBIT D-7 | | |
| | STATEMENT OF CONSUMER ACCOUNTS RECEIVABLE WATER UTILITY OPERATING FUND | | | | |
| Balance, J | January 1, 2020 | \$ | 37,773 | | |
| Increased Water R | by: ents Levied | | 1,943,955 | | |
| Decreased Collection | · | | 1,981,728 | | |
| | ments Applied 4,892 Water Rents Applied 5,191 | | 1,917,337 | | |
| Balance, l | December 31, 2020 | \$ | 64,391 | | |

BOROUGH OF WALDWICK STATEMENT OF FIXED CAPITAL WATER UTILITY CAPITAL FUND

| | | Balance, | Additions by | _ | Balance, |
|-------------------------------------|-----------|-------------|--------------|----|-------------|
| | | January 1, | | De | ecember 31, |
| | | <u>2020</u> | Ordinance | | <u>2020</u> |
| Generator | \$ | 74,817 | | \$ | 74,817 |
| Springs and Wells | * | 440,537 | \$ 31,020 | Ψ | 471,557 |
| Reservoirs | | 50,034 | | | 50,034 |
| Filters | | 812,936 | | | 812,936 |
| Tanks, Pumping Station Structures | | 3,033,192 | 22,013 | | 3,055,205 |
| Distribution Mains and Accessories | | 1,724,792 | | | 1,724,792 |
| Meters and Accessories | | 965,363 | | | 965,363 |
| Fire Hydrants | | 208,996 | 51,605 | | 260,601 |
| General Equipment | | 1,383,607 | 115,308 | | 1,498,915 |
| Engineering, Legal | | 175,706 | 8,701 | | 184,407 |
| Vehicles | | 31,842 | | | 31,842 |
| Other Costs and System Improvements | <u></u> | 94,774 | 11,752 | • | 106,526 |
| | <u>\$</u> | 8,996,596 | \$ 240,399 | \$ | 9,236,995 |

BOROUGH OF WALDWICK STATEMENT OF FIXED CAPITAL AUTHORIZED AND UNCOMPLETED WATER UTILITY CAPITAL FUND

| | | | | |)20_ | creased by: <u>Authorizatio</u> Deferred | 1 | | | |
|-------------------------|--|-------------------------------|-------------------------------|-----------------------------|---------------------|--|----------|--------------------------|----|---------------------------|
| Ord. | | Balance, Ordinance January 1, | | (| Charge to Future | | Costs to | Balance, December 31, | | |
| No. | Improvement Description | | Amount | 2020 | | Revenue | | Fixed Capital | | <u>2020</u> |
| 02-17 04-19 09-20 | Various Public Improvements & Acquisitions Various Public Improvements & Acquisitions Various Public Improvements & Acquisitions | \$ | 109,000 246,100 421,000 | \$ 5,005 246,100 - | \$ | 421,000 | \$ | 240,399 | \$ | 5,005 5,701 421,000 |
| | | | | \$ 251,105 | \$ | 421,000 | \$ | 240,399 | \$ | 431,706 |

BOROUGH OF WALDWICK STATEMENT OF 2019 APPROPRIATION RESERVES WATER UTILITY OPERATING FUND

| | Balance, January 1, | Budget After | | Balance |
|------------------------|------------------------|-----------------|-----------|------------|
| | 2020 | Modifications | Expended | Lapsed |
| Operating | | | | |
| Salaries and Wages | \$ 76,206 | \$ 76,206 | \$ 2,737 | \$ 73,469 |
| Other Expenses | 100,060 | 100,060 | 55,768 | 44,292 |
| Capital Improvements | | | | |
| Capital Outlay | 1,690 | 1,690 | | 1,690 |
| Statutory Expenditures | | | | |
| Social Security | 24,039 | 24,039 | 209 | 23,830 |
| | \$ 201,995 | \$ 201,995 | \$ 58,714 | \$ 143,281 |
| | Cash Disbursen | nents | \$ 58,293 | |
| | Accounts Payab | ole | 421 | |
| | | | \$ 58,714 | |

EXHIBIT D-11

STATEMENT OF ACCOUNTS PAYABLE WATER UTILITY OPERATING AND CAPITAL FUNDS

| | (| Operating <u>Fund</u> | | Capital <u>Fund</u> |
|--|----|-----------------------|-----------|------------------------|
| Balance, January 1, 2020 | \$ | 92,727 | \$ | 15,667 |
| Increased by: Charges to 2020 Appropriations | | 82,632 | | 103,822 |
| Decreased by: | | 175,359 | | 119,489 |
| Cash Disbursements Cancelled Payables | | 85,673 7,054 | | 15,667 |
| | | 92,727 | | 15,667 |
| Balance, December 31, 2020 | \$ | 82,632 | <u>\$</u> | 103,822 |

BOROUGH OF WALDWICK STATEMENT OF PREPAID WATER RENTS WATER UTILITY OPERATING FUND

| Balance, January 1, 2020 | | | \$ | 5,191 |
|--|---|-----------------|--------------------|--------------|
| Increased by: Prepaid Rents | | | | 5,552 |
| | | | | 10,743 |
| Decreased by: Applied to 2020 Water Rents | | | | 5,191 |
| Balance, December 31, 2020 | | | \$ | 5,552 |
| | | | I | EXHIBIT D-13 |
| | STATEMENT OF WATER RENT OVERPAYMENTS WATER UTILITY OPERATING FUND | | | |
| Balance, January 1, 2020 | | | \$ | 5,037 |
| Increased by: Overpayments | | | *** | 3,823 |
| Decreased by: | | | | 8,860 |
| Applied to 2020 Water Rents Overpayments Refunded | | \$ 4,892 145 | | 5,037 |
| Balance, December 31, 2020 | | | \$ | 3,823 |
| | | | | EXHIBIT D-14 |
| | STATEMENT OF STATE WATER LOAN PAYABLE WATER UTILITY CAPITAL FUND | | | |
| Balance, January 1, 2020 | | | \$ | 697,981 |
| Decreased by: Paid by Budget Appropriation | | | ,,,,,,, | 54,816 |
| Balance, December 31, 2020 | | | <u>\$</u> | 643,165 |

BOROUGH OF WALDWICK STATEMENT OF IMPROVEMENT AUTHORIZATIONS WATER UTILITY CAPITAL FUND

| | | | | | | | |)20 | <u>Authorizatio</u> | 2 | | | | | | |
|-------------------------|--|----|-------------------------------|----|---------------|---------|---------------------------|-----------|---------------------|----|--------------------|---------------------------------|----------------|--------|-----------|--------|
| | | | | | | | | | Deferred | | | | | | | |
| | | | | | | | | | Charges | | | | | | | |
| | | | | | Ba | lance, | | | to | | | Bala | ance, | | | |
| Ord. | | O | rdinance | | <u>Januar</u> | y 1, 20 | <u>)20</u> | | Future | | Paid or | Decembe | <u>r 31, 2</u> | 2020 | | |
| No. | Improvement Description | 4 | <u>Amount</u> | | Amount | | unded | <u>U</u> | nfunded | | Revenue | | Charged | Funded | <u>Ur</u> | funded |
| 02-17 04-19 09-20 | Various Public Improvements & Acquisitions | \$ | 109,000 246,100 421,000 | | - | \$ | 5,005 130,074 | \$ | 421,000 | \$ | 124,373 197,609 | \$ 5,005 5,701 222,973 | <u>\$</u> | 418 | | |
| | | | | \$ | pa | \$ | 135,079 | <u>\$</u> | 421,000 | \$ | 321,982 | \$ 233,679 | \$ | 418 | | |
| | | | | | | | h Disburse counts Paya | | | \$ | 218,160 103,822 | | | | | |
| | | | | | | | | | | \$ | 321,982 | | | | | |

BOROUGH OF WALDWICK STATEMENT OF CAPITAL IMPROVEMENT FUND WATER UTILITY CAPITAL FUND

| Balance, January 1, 2020 | | | \$ | 14,643 | | | | | | | |
|--|----|-------|-----------|-----------|--|--|--|--|--|--|--|
| Balance, December 31, 2020 | | | <u>\$</u> | 14,643 | | | | | | | |
| | | | EXHI | IBIT D-17 | | | | | | | |
| STATEMENT OF DUE TO/FROM WATER UTILITY OPERATING FUND WATER UTILITY CAPITAL FUND | | | | | | | | | | | |
| Balance, January 1, 2020 (Due to) | | | \$ | 17 | | | | | | | |
| Increased by: Interest on Investments | | | | 3,505 | | | | | | | |
| Decreased by: Cash Disbursed | \$ | 3,213 | | 3,522 | | | | | | | |
| Payments Made for Water Utility Operating Fund | | 4,840 | | 8,053 | | | | | | | |
| Balance, December 31, 2020 (Due from) | | | \$ | 4,531 | | | | | | | |

EXHIBIT D-18

EXHIBIT D-19

BOROUGH OF WALDWICK STATEMENT OF DUE TO CURRENT FUND WATER UTILITY OPERATING FUND

| Increased by: | |
|----------------------------|-----------|
| Payments Made Current Fund | \$ 544 |
| Balance, December 31, 2020 | \$ 544 |
| | |

STATEMENT OF ACCRUED INTEREST PAYABLE ON BONDS AND NOTES WATER UTILITY OPERATING FUND

| Balance, January 1, 2020 | | \$ | 7,525 |
|--|-------|------|--------|
| Increased by: | | | |
| Budget Appropriation Interest on Bonds | \$ 10 | ,970 | |
| Interest on Notes | | ,822 | |
| merest on reces | | | 21,792 |
| | | | 29,317 |
| Decreased by: Interest Paid | | _ | 22,911 |
| Balance, December 31, 2020 | | \$ | 6.406 |

BOROUGH OF WALDWICK STATEMENT OF BOND ANTICIPATION NOTES * WATER UTILITY CAPITAL FUND

| Ord. <u>No.</u> | Improvement Description | Date of Issue of Original Note | Date of <u>Issue</u> | Date of <u>Maturity</u> | Interest Rate | Balance, January 1, 2020 | Increased | Decreased | Balance, December 31, 2020 |
|--------------------|--|--------------------------------|----------------------|----------------------------|-------------------------------------|--------------------------------|-----------|-----------------------------------|----------------------------|
| 02-15 | Various Public Improvements | 7/30/2015 | 7/26/2019 | 7/24/2020 | 2.00% | \$ 116,463 | | \$ 116,463 | |
| 02-16 | Various Public Improvements and Acquisitions | 11/10/2016 | 7/26/2019 | 7/24/2020 | 2.00% | 99,700 | | 99,700 | |
| 2-17 | Various Public Improvements and Acquisitions | 12/12/2017 | 7/26/2019 | 7/24/2020 | 2.00% | 103,800 | | 103,800 | |
| 2-18 | Various Public Improvements and Acquisitions | 7/27/2018 | 7/26/2019 | 7/24/2020 | 2.00% | 47,500 | | 47,500 | |
| 4-19 | Various Public Improvements and Acquisitions | 2/26/2019 | 7/26/2019 | 7/24/2020 | 2.00% | 232,924 | | 232,924 | |
| | | | | | | \$ 600,387 | <u> </u> | \$ 600,387 | \$ - |
| | | | | - | get Appropriatio er Capital Cash | n | | \$ 4,840 595,547 \$ 600,387 | |

BOROUGH OF WALDWICK STATEMENT OF WATER SERIAL BONDS WATER UTILITY CAPITAL FUND

Maturities of Bonds

| | | | Outst | g | | Balance, | | | | | | Balance, | | |
|----------------|--------------|-----------------|--|------------|---|--|---------------|---------|----|------------------|------------------|----------|----|-------------|
| | Date of | Original | <u>Decembe</u> | er 31, | <u> 2020</u> | Interest | st January 1, | | | | | Decem | | |
| <u>Purpose</u> | <u>Issue</u> | <u>Issue</u> | <u>Date</u> | ate Amount | | Rate | <u>2020</u> | | | <u>Increased</u> | <u>Decreased</u> | | | <u>2020</u> |
| Water Bonds | 4/15/2008 | \$ 1,144,000 | | | | | \$ | 114,000 | | | \$ | 114,000 | | |
| Water Bonds | 11/1/2014 | 564,000 | 11/1/2021 11/1/2022 11/1/2023 11/1/2024 11/1/2025 11/1/2026 | \$ | 60,000 60,000 60,000 60,000 60,000 59,000 | 2.000 2.000 2.000 2.500 2.500 2.500 | % | 404,000 | | | | 45,000 | \$ | 359,000 |
| Water Bonds | 7/15/2020 | 1,017,000 | 7/15/2021 7/15/2022 7/15/2023 7/15/2024 7/15/2025 7/15/2026 7/15/2027 7/15/2028 7/15/2029 7/15/2030 | | 100,000 100,000 100,000 100,000 100,000 105,000 105,000 105,000 102,000 | 0.050 0.050 0.050 0.050 1.000 1.500 2.000 2.000 2.000 2.000 | _ | | \$ | 1,017,000 | | | | 1,017,000 |
| | | | | | | | <u>\$</u> | 518,000 | \$ | 1,017,000 | \$ | 159,000 | \$ | 1,376,000 |

BOROUGH OF WALDWICK STATEMENT OF ACCRUED INTEREST PAYABLE ON LOANS WATER UTILITY OPERATING FUND

| Balance, January 1, 2020 | \$ | 7,708 |
|--|-----------|----------------------------------|
| Increased by: | | |
| Budget Appropriation Interest on Loans | | 17,523 |
| | | 25,231 |
| Decreased by: Interest Paid on Water Loan | | 18,043 |
| Balance, December 31, 2020 | \$ | 7,188 |
| STATEMENT OF RESERVE FOR TAX MAP WATER UTILITY OPERATING FUND | EX | CHIBIT D-23 |
| Balance, January 1, 2020 | \$ | 3,667 |
| Balance, December 31, 2020 | \$ | 3,667 |
| STATEMENT OF RESERVE FOR REDEMPTION OF TAX TITLE LIEN | EX | HIBIT D-24 |
| WATER UTILITY OPERATING FUND | | |
| WATER UTILITY OPERATING FUND Balance, January 1, 2020 | \$ | 326 |
| | \$ | 326 218 |
| Balance, January 1, 2020 Increased by: | \$ | |
| Balance, January 1, 2020 Increased by: Cash Receipts Decreased by: | | 218 544 |
| Balance, January 1, 2020 Increased by: Cash Receipts | <u>\$</u> | 218 |
| Balance, January 1, 2020 Increased by: Cash Receipts Decreased by: Payments Made Current Fund | <u>\$</u> | 218 544 544 |
| Balance, January 1, 2020 Increased by: Cash Receipts Decreased by: | <u>\$</u> | 218 544 544 |
| Balance, January 1, 2020 Increased by: Cash Receipts Decreased by: Payments Made Current Fund STATEMENT OF RESERVE FOR AMORTIZATION | <u>\$</u> | 218 544 544 |
| Balance, January 1, 2020 Increased by: Cash Receipts Decreased by: Payments Made Current Fund STATEMENT OF RESERVE FOR AMORTIZATION WATER UTILITY CAPITAL FUND Balance, January 1, 2020 Increased by: 2020 Budget Appropriations: Serial Bonds Signal Source Serial Bonds Signal Source Statistics Se | \$ EX | 218 544 544 CHIBIT D-25 |
| Balance, January 1, 2020 Increased by: Cash Receipts Decreased by: Payments Made Current Fund STATEMENT OF RESERVE FOR AMORTIZATION WATER UTILITY CAPITAL FUND Balance, January 1, 2020 Increased by: 2020 Budget Appropriations: Serial Bonds Signal Source State S | \$ EX | 218 544 544 CHIBIT D-25 |

BOROUGH OF WALDWICK STATEMENT OF DEFERRED RESERVE FOR AMORTIZATION WATER UTILITY CAPITAL FUND

| Ord. <u>No.</u> | Improvement Description | salance, nuary 1, 2020 | Am | Reserve for ortization ed Capital | | Balance, cember 31, <u>2020</u> |
|--------------------|--|------------------------------|----|-----------------------------------|-----------|---------------------------------|
| 04-19 | Various Public Improvements & Acquisitions | \$ 12,305 | \$ | 12,305 | <u>\$</u> | . |
| | | \$ 12,305 | \$ | 12,305 | \$ | - |

EXHIBIT D-27

STATEMENT OF RESERVE FOR PAYMENT OF DEBT WATER UTILITY CAPITAL FUND

Balance, January 1, 2020 <u>\$ 4,008</u>

Balance, December 31, 2020 <u>\$ 4,008</u>

EXHIBIT D-28

STATEMENT OF BONDS AND NOTES AUTHORIZED BUT NOT ISSUED WATER UTILITY CAPITAL FUND

| Ord. | Improvement Description | Janu | ance, ary 1, 020 | <u>Aut</u> | 2020 horizations | Bonds Issued | | Balance, cember 31, 2020 |
|----------------|--|------|------------------------|------------|---------------------|----------------------|-----------|--------------------------------|
| 04-19 09-20 | Various Public Improvements & Acquisitions Various Public Improvements & Acquisitions | \$ | 871 | \$ | 421,000 | \$ 871 420,582 | <u>\$</u> | 418 |
| | | \$ | 871 | \$ | 421,000 | \$ 421,453 | <u>\$</u> | 418 |

BOROUGH OF WALDWICK BERGEN COUNTY, NEW JERSEY

PART II
GOVERNMENT AUDITING SECTION

DIETER P. LERCH, CPA, RMA, PSA
GARY J. VINCI, CPA, RMA, PSA
GARY W. HIGGINS, CPA, RMA, PSA
JEFFREY C. BLISS, CPA, RMA, PSA
PAUL J. LERCH, CPA, RMA, PSA
JULIUS B. CONSONI, CPA, PSA
ANDREW D. PARENTE, CPA, RMA, PSA

ELIZABETH A. SHICK, CPA, RMA, PSA
ROBERT W. HAAG, CPA, PSA
RALPH M. PICONE, III, CPA, RMA, PSA
DEBRA GOLLE, CPA
MARK SACO, CPA
ROBERT LERCH, CPA
CHRIS SOHN, CPA
CHRISTOPHER M. VINCI, CPA
CHRISTINA CUIFFO, CPA

REPORT ON INTERNAL CONTROL OVER FINANCIAL REPORTING AND ON COMPLIANCE AND OTHER MATTERS BASED ON AN AUDIT OF FINANCIAL STATEMENTS PERFORMED IN ACCORDANCE WITH GOVERNMENT AUDITING STANDARDS

INDEPENDENT AUDITOR'S REPORT

Honorable Mayor and Members of the Borough Council Borough of Waldwick Waldwick, New Jersey

We have audited, in accordance with the auditing standards generally accepted in the United States of America; the standards applicable to financial audits contained in Government Auditing Standards issued by the Comptroller General of the United States and audit requirements prescribed by the Division of Local Government Services, Department of Community Affairs, State of New Jersey, the financial statements – regulatory basis of the Borough of Waldwick as of and for the year ended December 31, 2020, and the related notes to the financial statements, and have issued our report thereon dated August 23, 2021. Our report on the financial statements – regulatory basis was modified to indicate that the financial statements were not prepared in accordance with accounting principles generally accepted in the United States of America but rather prepared in accordance with the regulatory basis of accounting prescribed by the Division of Local Government Services, Department of Community Affairs, State of New Jersey, which is a basis of accounting other than accounting principles generally accepted in the United States, to meet the financial reporting requirements of the State of New Jersey for municipal government entities as described in Note 1.

Internal Control over Financial Reporting

In planning and performing our audit of the financial statements, we considered the Borough of Waldwick's internal control over financial reporting (internal control) to determine the audit procedures that are appropriate in the circumstances for the purpose of expressing our opinion on the financial statements but not for the purpose of expressing an opinion on the effectiveness of the Borough of Waldwick's internal control. Accordingly, we do not express an opinion on the effectiveness of the Borough of Waldwick's internal control.

A <u>deficiency in internal control</u> exists when the design or operation of a control does not allow management or employees, in the normal course of performing their assigned functions, to prevent, or detect and correct, misstatements on a timely basis. A <u>material weakness</u> is a deficiency, or a combination of deficiencies, in internal control, such that there is a reasonable possibility that a material misstatement of the Borough's financial statements will not be prevented, or detected and corrected on a timely basis. A <u>significant deficiency</u> is a deficiency, or a combination of deficiencies, in internal control that is less severe than a material weakness, yet important enough to merit attention by those charged with governance.

Our consideration of internal control was for the limited purpose described in the first paragraph of this section and was not designed to identify all deficiencies in internal control that might be material weaknesses or significant deficiencies. Given these limitations, during our audit we did not identify any deficiencies in internal control that we consider to be material weaknesses. However, material weaknesses may exist that have not been identified.

Compliance and Other Matters

As part of obtaining reasonable assurance about whether the Borough of Waldwick's financial statements are free from material misstatement, we performed tests of its compliance with certain provisions of laws, regulations, contracts, and grant agreements, noncompliance with which could have a direct and material effect on the determination of financial statement amounts. However, providing an opinion on compliance with those provisions was not an objective of our audit, and accordingly, we do not express such an opinion. The results of our tests disclosed no instances of noncompliance or other matters that are required to be reported under <u>Government Auditing Standards</u> and audit requirements as prescribed by the Division of Local Government Services, Department of Community Affairs, State of New Jersey.

However, we noted certain matters that are not required to be reported under <u>Government Auditing Standards</u> that we reported to management of the Borough of Waldwick in Part III of this report of audit entitled, "Letter of Comments and Recommendations".

Purpose of this Report

The purpose of this report is solely to describe the scope of our testing of internal control and compliance and the results of that testing, and not to provide an opinion on the effectiveness of the Borough of Waldwick's internal control or on compliance. This report is an integral part of an audit performed in accordance with <u>Government Auditing Standards</u> in considering the Borough of Waldwick's internal control and compliance. Accordingly, this communication is not suitable for any other purpose.

LERCH, VINCI & HIGGINS, LLP Certified Public Accountants Registered Municipal Accountants

Gary J. Vinci

Registered Municipal Accountant

RMA Number CR00411

Fair Lawn, New Jersey August 23, 2021

SCHEDULE A

BOROUGH OF WALDWICK SCHEDULE OF EXPENDITURES OF FEDERAL AWARDS FOR THE YEAR ENDED DECEMBER 31, 2020

| | Federal | | 2020 | Balance, | | | Balance, | (Memo Only) |
|-------|---------|--------|----------|-------------|----------|---------------------|--------------|--------------|
| Grant | CFDA | Award | Grant | January 1, | Revenue | | December 31, | Cumulative |
| Year | Number | Amount | Receipts | <u>2020</u> | Realized | Expenditures | <u>2020</u> | Expenditures |

THERE ARE NONE

BOROUGH OF WALDWICK SCHEDULE OF EXPENDITURES OF STATE FINANCIAL ASSISTANCE FOR THE YEAR ENDED DECEMBER 31, 2020

| State Grant Program | Grant Number | Grant <u>Year</u> | Grant/Loan <u>Award</u> | 2020 Grant Receipts (Memo) | Balance, January 1, 2020 | Revenue <u>Realized</u> | <u>Expended</u> | Balance, December 31, 2020 | (Memo Only) Cumulative Expenditures |
|---|-----------------------|----------------------|----------------------------|-------------------------------------|--------------------------------|----------------------------|-----------------|----------------------------|-------------------------------------|
| Clean Communities Grant | 4900-765-1789000 | 2020 | \$ 19,868 | \$ 17,915 | | \$ 19,868 | \$ 19,868 | | \$ 19,868 |
| Clean Communities Grant | 4900-703-1789000 | 2020 | J 19,000 | \$ 17,915 | | J 19,000 | 3 19,000 | | \$ 19,606 |
| Body Armor Replacement Fund | 1020-718-066-1020-001 | 2020 | 2,263 | | | 2,263 | 2,228 | \$ 35 | 2,263 |
| | | 2019 | 2,321 | | | 2,321 | 2,321 | | 2,321 |
| | | 2015 | 2,100 | | \$ 1,187 | | 1,187 | | 2,100 |
| Drunk Driving Enforcement Fund | 1110-448031020-22 | 2016 | 16,310 | | 16,310 | | | 16,310 | |
| | | 2013 | 3,000 | | 3,000 | | | 3,000 | |
| | | 2012 | 15,140 | | 8,714 | | | 8,714 | 6,426 |
| Stormwater Management Grant | 4840-150-05-7500 | 2010 | 1,469 | | 1,469 | | | 1,469 | |
| | | Prior | 17,012 | | 8,792 | | | 8,792 | 8,220 |
| Alcohol Education and Rehabilitation Fund | 9735-760-060000-60 | 2019 | 579 | | 579 | | | 579 | - |
| | | 2016 | 7,153 | | 6,344 | | 1,200 | 5,144 | 2,009 |
| Recycling Tonnage Grant | 042-4910-100-224 | 2020 | | | | 11,770 | | 11,770 | |
| | | 2019 | 11,770 | 11,770 | 11,770 | | | 11,770 | |
| | | 2017 | 15,110 | | 12,782 | | | 12,782 | 2,328 |
| | | 2016 | 12,376 | | | | | | 12,376 |
| Crime Prevention Grant | N/A | 2016 | 3,136 | | 3,136 | | 1,148 | 1,988 | 1,148 |
| Department of Transportation | | | | | | | | | |
| John Dow Avenue and West Prospect Street (Ord. 02-2020) | N/A | 2020 | 397,000 | | - | 397,000 | 397,000 | | 397,000 |
| | | | | | \$ 74,083 | \$ 433,222 | \$ 424,952 | \$ 82,353 | |
| | | | | | ,000 | | 2.,702 | - 02,000 | |

N/A - Not Available

Note: This schedule is not subject to Single Audit in accordance with New Jersey OMB Circular 15-08.

BOROUGH OF WALDWICK NOTES TO THE SCHEDULES OF EXPENDITURES OF FEDERAL AWARDS AND STATE FINANCIAL ASSISTANCE YEAR ENDED DECEMBER 31, 2020

NOTE 1 GENERAL

The accompanying schedules present the activity of all federal awards and state financial assistance programs of the Borough of Waldwick. The Borough is defined in Note 1(A) to the Borough's financial statements. All federal financial assistance received directly from federal agencies, as well as federal awards and state financial assistance passed through other government agencies is included on the schedules of expenditures of federal awards and state financial assistance.

NOTE 2 BASIS OF ACCOUNTING

The accompanying schedules are prepared and presented using the regulatory basis of accounting as prescribed for municipalities by the Division of Local Government Services, Department of Community Affairs, State of New Jersey which differ in certain respects from accounting principles generally accepted in the United States of America (GAAP) applicable to local government units. This basis of accounting is described in Note 1 to the Borough's financial statements.

NOTE 3 RELATIONSHIP TO FINANCIAL STATEMENTS

Amounts reported in the accompanying schedules agree with amounts reported in the Borough's financial statements. Financial assistance revenues are reported in the Borough's financial statements on a basis of accounting described above as follows:

| | <u>Federal</u> | | State | <u>Total</u> |
|-----------------------------------|----------------|-----------|-------------------|-------------------------|
| Current Fund General Capital Fund | | \$ | 36,222 397,000 | \$ 36,222 397,000 |
| General Capital Fund | | | | |
| | \$ - | <u>\$</u> | 433,222 | \$ 433,222 |

NOTE 4 RELATIONSHIP TO FEDERAL AND STATE FINANCIAL REPORTS

Amounts reported in the accompanying schedules may not necessarily agree with the amounts reported in the related federal and state financial reports due to timing differences between the Borough's fiscal year and grant program year.

BOROUGH OF WALDWICK NOTES TO THE SCHEDULES OF EXPENDITURES OF FEDERAL AWARDS AND STATE FINANCIAL ASSISTANCE YEAR ENDED DECEMBER 31, 2020

NOTE 5 STATE LOANS OUTSTANDING

Loan Program

The Borough's state loans outstanding at December 31, 2020, which are not required to be reported on the schedules of expenditures of state financial assistance, are as follows:

| NJ Environmental Infrastructure Trust Loan Water Supply Rehabilitation Loans - 2010 | \$ 643,165 |
|--|---------------|
| NJ Environmental Infrastructure Trust Loan Sanitary Sewer Improvement Loans - 2011 | 90,762 |
| | \$ 733,927 |

NOTE 6 DE MINIMIS INDIRECT COST RATE

The Borough has not elected to use the 10 percent de minimis indirect cost rate allowed under the U.S. Uniform Guidance.

BOROUGH OF WALDWICK SCHEDULE OF FINDINGS AND RESPONSES FOR THE YEAR ENDED DECEMBER 31, 2020

Part I – Summary of Auditor's Results

Financial Statements

| Type of auditors' report issued on financial statements | Unmo | dified | |
|---|------|--------|----------------|
| Internal control over financial reporting: | | | |
| 1) Material weakness(es) identified | yes | X | _no |
| 2) Significant deficiency(ies) that are not considered to be material weakness(es)? | yes | X | _none reported |
| Noncompliance material to the financial statements noted? | yes | X | _no |
| deral Awards Section - NOT APPLICABLE | | | |

Fee

State Awards Section - NOT APPLICABLE

BOROUGH OF WALDWICK SCHEDULE OF FINDINGS AND RESPONSES (CONT'D) FOR THE YEAR ENDED DECEMBER 31, 2020

This section identifies the significant deficiencies, material weaknesses, and instances of noncompliance related to the financial statements that are required to be reported in accordance with Chapter 5.18-5.20 of *Government Auditing Standards*.

There are none.

BOROUGH OF WALDWICK SUMMARY SCHEDULE OF PRIOR YEAR AUDIT FINDINGS FOR THE YEAR ENDED DECEMBER 31, 2020

This section identifies the status of prior-year findings related to the financial statements are required to be reported in accordance with Chapter 6.12 of *Government Auditing Standards*.

STATUS OF PRIOR YEAR FINDINGS

There were none.

BOROUGH OF WALDWICK BERGEN COUNTY, NEW JERSEY

PART III

SUPPLEMENTARY DATA

LETTER OF COMMENTS AND RECOMMENDATIONS

FOR THE YEAR ENDED DECEMBER 31, 2020

Comparative Schedule of Tax Rate Information

| | <u>2020</u> | 2019 | <u>2018</u> |
|---------------------------|----------------|----------------|----------------|
| <u>Tax Rate</u> | <u>\$2.767</u> | <u>\$2.766</u> | <u>\$2.679</u> |
| Apportionment of Tax Rate | | | |
| Municipal | .516 | .516 | .518 |
| Library | .035 | .035 | .034 |
| Municipal Open Space | .005 | .005 | .004 |
| County | .263 | .255 | .250 |
| Local School | 1.948 | 1.955 | 1.873 |

Assessed Valuation

| 2020 | <u>\$1,607,770,100</u> |
|------|------------------------|
| 2019 | <u>\$1,601,029,400</u> |
| 2018 | <u>\$1,597,703,800</u> |

Comparison of Tax Levies and Collection Currently

A study of this tabulation could indicate a possible trend in future tax levies. A decrease in the percentage of current collection could be an indication of a probable increase in future tax levies.

| Year | 7 | Гах Levy | Ca | sh Collections | Percentage of Collection |
|------|----|------------|----|----------------|--------------------------------|
| 2020 | \$ | 44,893,448 | \$ | 44,675,195 | 99.51% |
| 2019 | | 44,413,225 | | 44,031,259 | 99.14% |
| 2018 | | 42,866,777 | | 42,538,122 | 99.23% |

Delinquent Taxes and Tax Title Liens

This tabulation includes a comparison, expressed in percentage, of the total of delinquent taxes in relation to the tax levies of the last three years.

| | | | Total | Percentage |
|-------------|------------|--------------|--------------|------------|
| December 31 | Delinquent | Tax Title | Delinquent | of |
| Year | Taxes | <u>Liens</u> | <u>Taxes</u> | Tax Levy |
| 2020 | \$ 195,518 | | \$ 195,518 | 0.44% |
| 2019 | 361,179 | | 361,179 | 0.81% |
| 2018 | 288,667 | | 288,667 | 0.67% |

Property Acquired by Tax Title Lien Liquidation

The value of property acquired by liquidation of tax title liens on December 31, on the basis of the last assessed valuation of such properties, was as follows:

| Year | Amount |
|--------------|--------------------|
| 2020 2019 | \$35,510 35,510 |
| 2018 | 35,510 |

Comparison of Water Utility Levies

| Year | Levy | Collections* |
|------|-------------|--------------|
| 2020 | \$1,943,955 | \$1,917,337 |
| 2019 | 1,749,365 | 1,814,529 |
| 2018 | 1,987,890 | \$902,309 |

^{*} Includes collections of prior years receivables.

OFFICIALS IN OFFICE

The following officials were in office during the period under audit:

<u>Name</u> <u>Title</u>

Thomas A. Giordano Mayor

Paul Schatz
Gregor Bjork
Debra Dellavechia
Nicole McNamara
Joseph Oravetz
Donald Sciolaro

Council President
Councilman
Councilwoman
Councilwoman
Councilman
Councilman

Patrick Wherry Borough Administrator

Colleen Ennis Chief Financial Officer, Collector – Treasurer

Supervisor of Water Consumer Accounts

Tax Search Officer

Kelley Halewicz Borough Clerk

Officer for Searches for Municipal Improvements

Angela Mattiace Tax Assessor Mark Messner Police Chief

Joseph Mysliwiec Construction Code Official

Helene Herbert Magistrate

Christine Oravetz Court Administrator

Craig Bossong Attorney
James McGinnis Engineer

SCHEDULE OF FINDINGS OF NONCOMPLIANCE

Prior Year Findings

Our audit of bank reconciliations revealed numerous reconciling items were reported as the result of interfund transfers at year end. It is recommended that interfunds be cleared of record prior to year end to ensure reconciling items on the bank reconciliations are limited and properly recorded at year end.

Our audit revealed that the payroll agency general ledger was not adjusted to report actual balances due for each payroll deduction type. It is recommended that the payroll agency general ledger be reconciled on a monthly basis and be in agreement with the actual balance due for each deduction.

Current Year Findings

Our audit revealed a deficit balance of \$31,810 in the Municipal Open Space Trust Fund at year end. It is recommended that the Municipal Open Space Trust Fund deficit be funded through the subsequent year's open space budget.

Contracts and Agreements Required to be Advertised for NJS 40A:11-4

NJS 40A:11-4 states "Every contract or agreement, for the performance of any work or the furnishing or hiring of any materials or supplies, the cost or the contract price whereof is to be paid with or out of public funds not included within the terms of Section 3 of this act, shall be made or awarded only after public advertising for bids and bidding therefore, except as is provided otherwise in this act or specifically by any other law. No work, materials or supplies shall be undertaken, acquired or furnished for a sum exceeding in the aggregate \$40,000 (\$44,000 effective July 1, 2020), except by contract or agreement."

The Governing Body of the Municipality has the responsibility of determining whether the expenditures in any category will exceed the bid threshold within the fiscal year. Where question arises as to whether any contract or agreement might result in violation of the statute, the Borough Counsel's opinion should be sought before a commitment is made.

The minutes indicate that bids were requested and awarded by public advertising for the following items:

Chassis Cab with Aerial Device Pistol Range Rehabilitation Public Safely Radio Equipment and Upgrades Two (2) Police Vehicles Borough Interior Alterations Improvements to Municipal Pool
2020 Road Rehabilitation
Ford F550 Super Duty Dump Truck
Dump Truck Body with Plow/Salter
Improvements to John Dow Ave, West Prospect and
Hopper Avenue.

The minutes indicate that resolutions were adopted and advertised, authorizing the awarding of contracts or agreements for "Professional Services" per N.J.S. 40A:11-5.

Inasmuch as the system of records did not provide for an accumulation of payments for categories for the performance of any work or the furnishing or hiring of any materials or supplies, the results of such an accumulation could not reasonably be ascertained. Disbursements were reviewed, however, to determine whether any clear-cut violations existed.

Our examination of expenditures did not reveal any individual payments, contracts or agreements in excess of the bid threshold "for the performance of any work, or the furnishing or hiring of any materials or supplies," other than those where bids had been previously sought by public advertisement or where a resolution had been previously adopted under the provisions of N.J.S. 40A:11-6.

Collection of Interest on Delinquent Taxes and Assessments

The statute provides the method for authorizing interest and the maximum rates to be charged for the non-payment of taxes or assessments on or before the date when they would become delinquent.

The Governing Body on January 1, 2020 adopted the following resolution authorizing interest to be charged on delinquent taxes:

"Resolved that in accordance with N.J.S. 54:4-67, the rate of interest to be charged for nonpayment of taxes or assessments on or before the date when they would become delinquent is hereby fixed at eight percent (8%) per annum on the first \$1,500 of the delinquency and eighteen percent (18%) per annum on any amount in excess of \$1,500. The Borough hereby grants a grace period of five days after that time, taxes will be delinquent and interest will be calculated from the first day that taxes were actually due."

"WHEREAS, Chapter 75 of Law 1991 made changes to certain portions of N.J.S.A. 54:4 & 5 to allow a municipality to employ a year end penalty for those accounts with tax arrears, interest or other municipal charges to charge a 6% penalty."

"NOW, THEREFORE, BE IT RESOLVED, that the Mayor and Council of the Borough of Waldwick hereby approves this penalty."

It appears from an examination of the Collector's record that interest was collected in accordance with the foregoing resolution.

Delinquent Taxes and Tax Title Liens

The last tax sale was held on November 18, 2020.

Inspection of tax sale certificates on file revealed that all tax sale certificates were available for audit.

RECOMMENDATIONS

It is recommended that:

- * 1. Interfunds be cleared of record prior to year end to ensure reconciling items on the bank reconciliation are limited and properly recorded at year end.
- * 2. The payroll agency general ledger be reconciled on a monthly basis and be in agreement with the actual balance due for each deduction.
 - 3. The Municipal Open Space Trust Fund deficit be funded through the subsequent year's open space budget.

Status of Prior Years' Audit Findings/Recommendations

A review was performed on all prior year recommendations and corrective action was taken on all, except the recommendations denoted with an asterisk (*).